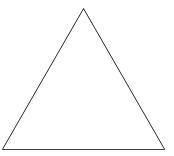
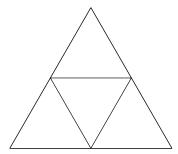
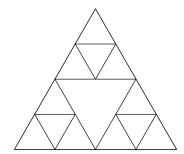
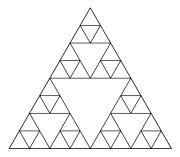
1 Use Maths-Pro or Geo-Pro to draw an equilateral triangle of side length 16 cm. Divide each side in half and draw a smaller triangle within the first as shown.

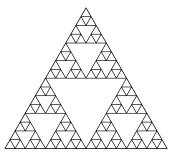




Now find the mid–point of each smaller triangle's side and form new triangles. Repeat this process on the new smallest triangles. You may wish to colour your design for greater effect.







Computer generated versions of the next two steps appear below.

