FOREWORD

Publication of the Taxpayers Association Annual Report was originated in 1962. It has been produced on an annual basis since then except for one year. This 44th report covers budgets, personnel, tax rates, tax levies and expenditures for Vigo County. The budget and property tax information contained in this document cover all the known related Vigo County property tax budgets for the years 2003 through 2007.

The Taxpayers Association of Vigo County, Inc., is a non-profit, non-political research agency supported voluntarily by our members. A listing of our membership is located near the end of this publication. This year marks the 71st anniversary of the organization, which was chartered on March 21, 1936. The association monitors the expenditures of local tax dollars collected from Vigo County taxpayers with a primary emphasis on achieving both effective and economical government supported by an equitable taxing system. We want to help make Vigo County a better place to live, work, raise families, and do business. Membership in the Taxpayers Association is open to all citizens of Vigo County. Dues are based on actual tax dollars paid to the Vigo County Treasurer. For additional information on membership or any of the material contained in this report, contact addresses are located on the back cover of this report.

I want to especially thank the many local government officials and their staffs for their cooperation and timeliness in providing the documents containing the thousands of numerical data necessary to produce this report. The Taxpayers Association also thanks Hulman and Company for their kind donation of time and materials necessary for the printing of this report. The Association is also grateful to the Vigo County Library and the Vigo County School Corporation for aiding in its distribution. At least one copy of this report will be given to all school libraries located in Vigo County.

Finally, I want to acknowledge Susan Clements for a great job of developing the spreadsheets, charts, and general format of this report. We hope that this report serves a useful purpose for members of the Association, all governmental financial decision makers, area students, and the general public.

Respectfully submitted,

Ridens) Rennard

Bernard Ridens Executive Director

Table of Contents	
Officers and Board of Directors of Taxpayers Association	1
Distribution of a Tax Dollar	2
Budget Totals and Tax Levies	3 – 4
Vigo County Government	5 – 18
Vigo County School Corporation	19 – 27
Vigo County Library	28 – 31
Terre Haute International Airport	32 – 35
Terre Haute Civil City	36 – 46
Terre Haute Sanitary District	47 – 48
Incorporated Towns	49
Separate Fire Protection Districts	50 – 51
Solid Waste Management District	52
Townships	53 – 55
Conservancy Districts	56 – 57
Tax Rates and Taxing Districts Narrative	58
Calculating Your Property Tax Bill 2006 Payable 2007	59 – 62
Comparison of Base Rates	63
Breakdown of Vigo County Tax Rates	64 – 68
The Breakdown of a Typical Tax Contribution	69 – 70
Vigo County Assessment	71 – 72
Sources of Local Government Revenues	73 – 74
Terre Haute Economic Development Corporation	74
Vigo County Air Pollution Control	74
Employees, Elected and Appointed Officials	75 – 85
Taxpayers Association of Vigo County Membership	86 – 88
Index of Names	89 – 93

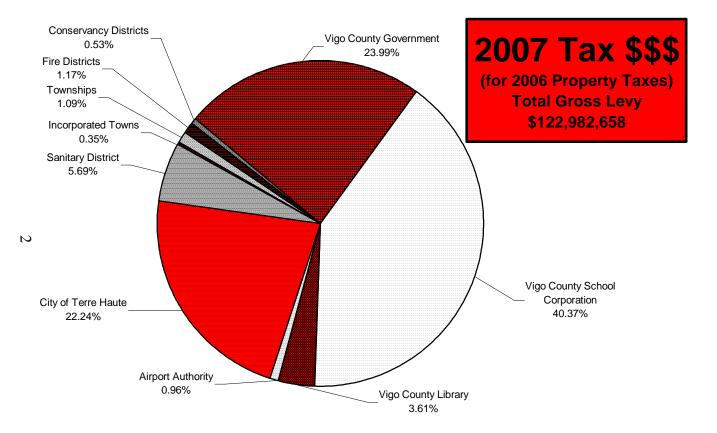
Taxpayers Association of Vigo County, Incorporated

Officers

Tom Woodason John Ragle	President 1 st Vice-President
John Hilderbrand	2 nd Vice-President
Amy Hobson	Treasurer
Louis Britton	Secretary

Board Members

Vicki Barrett	Rick Braden
Thomas E. Templeton	David Hannum
Rick Jenkins	Carolyn Toops
Brian Bauer	Peggy Evans
Bart Douglas	Cindy Gordon
Paul Thiemann	Mark Zimmerly
Marla Ames	Eric McGlone
Mike Morris	Gregg Scott
Mary Ennen	Don Ireland
Robert Thompson	



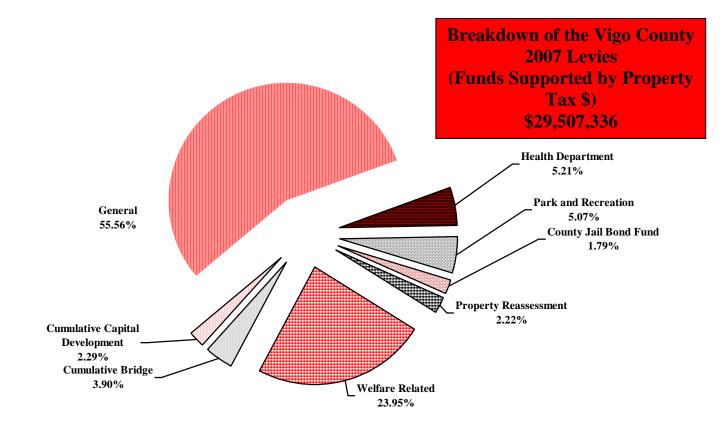
Budget Totals By Governmental Unit

Budget and Tax Levy Comparison

	2003	2004	2005	2006	2007
Vigo County Government					
Budget	\$34,573,432	\$37,130,187	\$38,368,121	\$44,920,708	\$49,199,666
Tax Levy	\$24,115,515	\$22,754,893	\$24,160,699	\$26,356,577	\$29,507,336
Vigo County School Corporation					
Budget	\$122,347,050	\$130,792,649	\$137,239,336	\$141,406,954	\$142,992,601
Tax Levy	\$46,652,978	\$48,157,503	\$48,071,295	\$46,334,522	\$49,647,702
Vigo County Library					
Budget	\$5,333,968	\$5,420,267	\$5,463,678	\$5,496,316	\$5,750,783
Tax Levy	\$4,830,906	\$4,030,599	\$4,134,058	\$4,203,030	\$4,444,471
Airport Authority					
Budget	\$4,798,204	\$5,109,189	\$5,540,996	\$5,208,276	\$6,185,763
Tax Levy	\$1,737,991	\$1,522,270	\$1,559,467	\$1,033,591	\$1,181,241
City of Terre Haute					
Budget	\$35,834,196	\$37,854,285	\$44,376,162	\$46,917,568	\$51,751,888
Tax Levy	\$25,459,561	\$23,195,037	\$24,543,076	\$24,740,194	\$27,348,936

 $\boldsymbol{\omega}$

	2003	2004	2005	2006	2007
Sanitary District					
Budget	\$4,802,472	\$4,760,754	\$5,640,676	\$8,755,268	\$8,752,366
Tax Levy	\$4,844,896	\$4,081,761	\$4,271,161	\$7,330,394	\$7,000,751
Incorporated Towns					
Budget	\$938,794	\$990,149	\$1,010,962	\$1,236,251	\$1,088,286
Tax Levy	\$447,461	\$419,875	\$444,412	\$457,708	\$428,115
Townships					
Budget	\$1,646,180	\$1,774,347	\$1,871,817	\$2,252,756	\$2,196,780
Tax Levy	\$1,270,515	\$1,232,568	\$1,293,627	\$1,414,701	\$1,342,907
Fire Districts					
Budget	\$2,320,720	\$2,199,216	\$2,145,582	\$2,773,708	\$1,836,874
Tax Levy	\$1,703,462	\$1,611,401	\$1,626,351	\$1,404,205	\$1,433,989
Conservancy Districts					
Budget	\$722,901	\$691,393	\$728,683	\$728,608	\$765,954
Tax Levy	\$701,851	\$747,108	\$768,474	\$754,708	\$647,210
Totals					
Budget	\$213,317,917	\$226,722,436	\$242,386,013	\$259,696,413	\$270,520,961
Tax Levy	\$111,765,136	\$107,753,015	\$110,872,620	\$114,029,630	\$122,982,658



Vigo County Government

Budgets, Expenditures, Tax Levies, and Tax Rates

	2003	2004	2005	2006	2007
General Fund					
Budget	\$21,512,116	\$23,663,328	\$24,570,444	\$25,646,173	\$26,940,725
Expenditures	\$23,914,727	\$26,166,241	\$30,412,127	\$31,435,762	XXXXXXX
Tax Levy	\$17,330,256	\$15,031,977	\$16,870,928	\$15,706,250	\$16,395,159
Tax Rate	\$0.4886	\$0.4177	\$0.4587	\$0.4346	\$0.4150
Health Fund					
Budget	\$1,314,709	\$1,386,417	\$1,399,862	\$1,474,160	\$1,551,251
Expenditures	\$1,295,880	\$1,673,777	\$1,401,947	\$1,433,507	XXXXXXX
Tax Levy	\$1,106,639	\$1,212,779	\$695,140	\$1,546,773	\$1,536,799
Tax Rate	\$0.0312	\$0.0337	\$0.0189	\$0.0428	\$0.0389
Park and Recreation Fund					
Budget	\$1,017,975	\$1,102,824	\$1,165,157	\$1,197,481	\$1,273,473
Expenditures	\$901,530	\$1,509,703	\$1,185,525	\$1,145,807	XXXXXXX
Tax Levy	\$957,669	\$1,043,637	\$680,428	\$1,431,126	\$1,497,293
Tax Rate	\$0.0270	\$0.0290	\$0.0185	\$0.0396	\$0.0379

	2003	2004	2005	2006	2007
County Jail Bond Fu	nd				
Budget	\$568,629	\$570,079	\$569,629	\$574,629	\$578,879
Expenditures	\$568,629	\$572,404	\$872,907	\$284,527	XXXXXXX
Tax Levy	\$450,459	\$582,997	\$489,172	\$599,917	\$529,386
Tax Rate	\$0.0127	\$0.0162	\$0.0133	\$0.0166	\$0.0134
Welfare and Welfare	Related				
Budget	\$2,880,100	\$3,732,500	\$3,959,138	\$4,842,430	\$6,230,130
Expenditures	\$3,014,102	\$4,736,053	\$5,061,138	\$5,928,226	XXXXXXX
Tax Levy	\$2,082,042	\$2,447,149	\$2,552,523	\$4,412,640	\$7,067,697
Tax Rate	\$0.0587	\$0.0680	\$0.0694	\$0.1221	\$0.1789
Property Reassessm	ent				
Budget	\$2,078,296	\$1,196,632	\$664,006	\$465,458	\$651,130
Expenditures	\$3,951,625	\$1,078,109	\$895,174	\$850,450	XXXXXXX
Tax Levy	\$723,572	\$723,349	\$757,665	\$628,828	\$655,806
Tax Rate	\$0.0204	\$0.0201	\$0.0206	\$0.0174	\$0.0166

-

	2003	2004	2005	2006	2007				
Cumulative Capital Develop	Cumulative Capital Development								
Budget	\$1,000,000	\$1,000,000	\$1,000,000	\$1,006,298	\$1,000,000				
Expenditures	\$2,026,002	\$470,756	\$1,139,858	\$1,458,089	XXXXXXX				
Tax Levy	\$613,617	\$633,380	\$647,326	\$636,056	\$675,560				
Tax Rate	\$0.0173	\$0.0176	\$0.0176	\$0.0176	\$0.0171				
Cumulative Bridge Fund									
Budget				\$1,009,634	\$1,012,891				
Expenditures	\$1,441,405	\$607,382	\$1,035,708	\$457,334	XXXXXXX				
Tax Levy	\$851,261	\$1,079,625	\$1,080,459	\$1,084,187	\$1,149,636				
Tax Rate	\$0.0240	\$0.0300	\$0.0300	\$0.0300	\$0.0291				
Local Road and Street									
Budget	\$638,737	\$638,737	\$638,737	\$638,737	\$647,897				
Expenditures	\$776,588	\$479,337	\$502,053	\$632,520	XXXXXXX				
Tax Levy	\$0	\$0	\$0	\$0	\$0				
Tax Rate	\$0.0000	\$0.0000	\$0.0000	\$0.0000	\$0.0000				
Highway									
Budget	\$3,562,870	\$3,490,071	\$3,782,988	\$3,315,853	\$3,315,853				
Expenditures	\$3,747,565	\$3,447,883	\$3,896,949	\$3,569,645	XXXXXXX				
Tax Levy	\$0	\$0	\$0	\$0	\$0				
Tax Rate	\$0.0000	\$0.0000	\$0.0000	\$0.0000	\$0.0000				

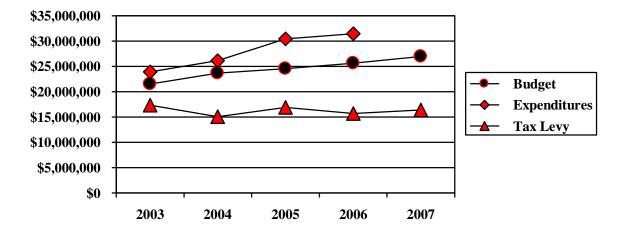
	2003	2004	2005	2006	2007
Children Psychiatric	Residential Treatme	nt			
Budget		\$349,599	\$393,160	\$217,437	\$217,437
Expenditures		\$0	\$507,459	\$92,994	XXXXXXX
Tax Levy		\$349,079	\$364,121	\$310,800	\$0
Tax Rate		\$0.0097	\$0.0099	\$0.0086	\$0.0000
EDIT					
Budget			\$225,000	\$4,532,418	\$5,780,000
Expenditures			\$4,724,364	\$7,180,103	XXXXXXX
Tax Levy			\$0	\$0	\$0
Tax Rate			\$0.0000	\$0.0000	\$0.0000
Totals					
Budget	\$34,573,432	\$37,130,187	\$38,368,121	\$44,920,708	\$49,199,666
Expenditures	\$41,638,053	\$40,741,645	\$51,679,960	\$54,468,964	XXXXXXX
Tax Levy	\$24,115,515	\$22,754,893	\$24,160,699	\$26,356,577	\$29,507,336
Tax Rate	\$0.6799	\$0.6323	\$0.6569	\$0.7293	\$0.7469
	_				

County Assessed Valuation

\$3,546,920,960 \$3,598,749,540 **\$3,677,987,330 \$**3,613,955,389 **\$3,950,640,713**

9

Vigo County Government General Fund Budget, Expenditure, Levy Comparison



Vigo County Government Budgets						
General – Department	2003	2004	2005	2006	2007	
Clerk	\$1,012,124	\$1,026,201	\$1,035,721	\$1,062,204	\$1,056,100	
Auditor	\$529,863	\$532,374	\$513,375	\$469,679	\$476,409	
Treasurer	\$298,554	\$302,280	\$287,325	\$284,578	\$313,784	
Recorder	\$236,263	\$240,005	\$233,501	\$231,822	\$230,551	
Sheriff	\$2,120,394	\$2,285,061	\$2,438,655	\$2,609,456	\$2,599,156	
Surveyor	\$190,598	\$193,389	\$187,345	\$202,711	\$211,754	
Coroner	\$203,684	\$205,864	\$138,288	\$139,627	\$160,568	
Prosecutor	\$487,458	\$490,790	\$489,381	\$512,437	\$550,735	
Board of Registration	\$171,570	\$171,483	\$156,126	\$176,836	\$192,784	
Extension Service	\$370,695	\$374,518	\$376,690	\$386,958	\$399,424	
Veteran's Assis. Center	\$49,937	\$54,059	\$54,951	\$56,442	\$59,121	
Assessors - Vigo County	\$241,083	\$244,487	\$229,592	\$210,420	\$220,209	
Fayette	\$16,417	\$16,493	\$10,115	\$10,115	\$13,400	
Harrison	\$276,493	\$280,529	\$265,861	\$244,876	\$237,317	
Honey Creek	\$62,208	\$62,648	\$56,397	\$56,647	\$63,560	
Linton	\$15,771	\$15,838	\$12,063	\$12,063	\$14,080	
Lost Creek	\$52,077	\$52,671	\$41,592	\$41,842	\$44,580	
Nevins	\$15,990	\$16,691	\$11,652	\$11,792	\$13,900	
Otter Creek	\$44,278	\$44,586	\$39,086	\$39,006	\$44,860	

	2003	2004	2005	2006	2007
Pierson	\$13,315	\$13,396	\$10,146	\$11,286	\$13,900
Prairie Creek	\$11,529	\$11,598	\$8,873	\$8,873	\$11,000
Prairieton	\$11,769	\$11,846	\$9,721	\$9,721	\$11,000
Riley Township	\$15,758	\$15,836	\$9,833	\$9,833	\$14,400
Sugar Creek	\$43,182	\$44,485	\$40,867	\$40,967	\$44,860
County Council	\$98,407	\$98,597	\$1,064,495	\$387,599	\$475,347
Board of Review	\$20,040	\$36,040	\$0	\$0	\$0
Commissioners	\$6,394,085	\$7,713,960	\$7,551,914	\$8,095,811	\$8,514,949
Area Planning	\$260,471	\$263,551	\$251,681	\$262,475	\$283,082
Election Board	\$493,193	\$545,669	\$563,750	\$398,646	\$307,970
Data Processing					
Department	\$353,270	\$388,043	\$389,309	\$386,902	\$395,171
Criminal Court		\$138,791	\$111,169		
Vigo Superior, Circuit					
and County Courts	\$1,219,387	\$1,262,926	\$1,241,267	\$1,575,294	\$1,709,690
Juv. Div. Superior Court	\$332,158	\$359,231	\$424,630	\$463,088	\$510,834
Public Defender	\$794,034	\$804,509	\$823,967	\$871,356	\$962,905
Adult Protective Services	\$78,300	\$84,450	\$85,450	\$84,450	\$79,450
Communicat Dispatch					\$271,204

	2003	2004	2005	2006	2007
Crime Victims Asst./Co.					
Portion	\$28,602	\$29,006	\$29,409	\$30,440	\$31,390
Weights and Measures	\$31,759	\$33,270	\$33,161	\$35,052	\$36,915
Court House/Building					
Maintenance	\$500,248	\$515,203	\$519,260	\$570,747	\$611,094
Building Inspector	\$98,056	\$96,157	\$96,405	\$93,925	\$105,141
Emergency					
Management	\$132,965	\$134,702	\$134,399	\$143,648	\$136,831
Jail	\$2,271,620	\$2,264,399	\$2,664,852	\$2,796,183	\$2,789,876
Juvenile Center	\$576,184	\$597,671	\$630,551	\$1,192,081	\$1,199,686
Drainage Board	\$5,520	\$5,520	\$5,520	\$5,520	\$5,520
County Highway		\$224,905		\$80,475	
Group Homes	\$612,120	\$617,950	\$672,873	\$703,444	\$750,859
Human Resources					\$73,404
Prosecutor's Title IV-D	\$403,021	\$418,540	\$419,535	\$445,771	\$474,771
Redevelopment	\$118,500	\$118,500	\$0		
Soil and Water Conser.	\$79,015	\$84,259	\$79,340	\$81,892	\$88,746
Air Pollution Control	\$120,151	\$120,351	\$120,351	\$101,183	\$128,438
County General Sub-					
Total	\$21,512,116	\$23,663,328	\$24,570,444	\$25,646,173	\$26,940,725

	2003	2004	2005	2006	2007
Health Department	\$1,314,709	\$1,386,417	\$1,399,862	\$1,474,160	\$1,551,251
Park and Recreation	\$1,017,975	\$1,102,824	\$1,165,157	\$1,197,481	\$1,273,473
County Jail Bond Fund	\$568,629	\$570,079	\$569,629	\$574,629	\$578,879
Property Reassessment	\$2,078,296	\$1,196,632	\$664,006	\$465,458	\$651,130
Welfare Family &					
Children	\$2,880,100	\$3,732,500	\$3,959,138	\$4,842,430	\$6,230,130
Cumulative Bridge				\$1,009,634	\$1,012,891
Cumulative Capital					
Development	\$1,000,000	\$1,000,000	\$1,000,000	\$1,006,298	\$1,000,000
Children Psychiatric					
Residential Treatment		\$349,599	\$393,160	\$217,437	\$217,437
Budgets with \$0 Levy					
Highway Fund	\$3,562,870	\$3,490,071	\$3,782,988	\$3,315,853	\$3,315,853
Local Road and Street	\$638,737	\$638,737	\$638,737	\$638,737	\$647,897
EDIT			\$225,000	\$4,532,418	\$5,780,000
Grand Total Vigo County Budgets	\$34,573,432	\$37,130,187	\$38,368,121	\$44,920,708	\$49,199,666

Vigo County Government Salary Data

Adult Protective Services Director	\$33,500
Air Pollution Director	\$54,307
Air Pollution Chief Engineer	\$61,398
Air Pollution Engineer	\$55,029
Air Pollution Permit Writer	\$49,834
Air Pollution Inspectors (4)	\$45,127
Air Pollution Office Manager	\$35,140
Area Planning Executive Director	\$40,982
Area Planning Assistant Director	\$32,184
County Assessor	\$42,000
County Chief Deputy Assessor	\$34,069
County Auditor	\$42,000
County Chief Deputy Auditor	\$36,221
Building Commissioner	\$36,221
Clerk	\$42,000
Chief Deputy Clerk	\$36,597
Commissioners (3)	\$45,000
Commissioners / Council Secretary	\$35,722
Commissioners Office - County Maintenance	\$35,455
Commissioners Office - County Attorney	\$29,805
Coroner	\$42,000
Councilman (7)	\$11,700 - \$12,051
County Council Attorney	\$20,346
Judge Superior and Circuit Courts and	•
Magistrate (County Contribution) (7)	\$5,000
Judge Juvenile Division	\$46,259
Chief Adult Probation Officer	\$60,780
Adult Probation Officers (6)	\$38,125 - \$50,743
Courts Computer Systems Administrator	\$45,105
Information Services Director	\$37,586
Systems Analyst	\$43,260
Programmer	\$39,831
Drug Court Coordinator	\$37,324

Group Homes Director	\$47,793
Group Homes Treatment Director	\$29,036
Group Homes Educational/Recreational Director	\$33,282
Harrison Township Assessor	\$38,000
Jail Administrator	\$32,295
Juvenile Court Chief Probation Officer	\$58,243
Juvenile Court Probation Officers (6)	\$33,035 - \$50,743
Prosecutor (County portion only)	\$5,000
Chief Deputy Prosecutor (County portion only)	\$5,000
Deputy Prosecutor (9)	\$25,753 - \$51,824
Public Defenders (11 full time; 3@0.35 part time)	3 part @\$20,916 10 full @\$41,832 1 full @\$52,290
Chief Public Defender	\$64,453
Recorder	\$42,000
Chief Deputy Recorder	\$36,651
Sheriff	\$42,000
Chief Deputy Sheriff	\$45,000
Sheriff's Deputies and Officers (34)	\$34,647 - \$39,345
Sheriff Dept. – Matron	\$34,647
Crime Victim's Assistance - Director	\$26,990
Soil and Water District Director	\$30,099
Surveyor	\$42,000
Chief Deputy Surveyor	\$34,609
Deputy Prosecutor Title IV-D Program (2)	\$38,192 - \$46,350
Treasurer	\$42,000
Chief Deputy Treasurer	\$33,600
Weights and Measures Inspector	\$32,485
Health Commissioner - Board of Health	\$45,105
Health Department Director Nurse	\$38,718
Health Department Nurses (4) Health Department Environmentalists, Vector Control, and Investigators (12) Superintendent of Highway Department Engineer Highway Department Assistant Superintendent Highway Department Superintendent of Park and Recreation	\$33,282 - \$35,094 \$25,750 - \$36,907 \$41,248 \$54,756 \$34,351 \$46,556

Asst. Superintendent of Park and Recreation	\$36,907
Board of Registration (2)	\$27,963 - \$34,609
Veteran's Assistance Center Service Officer	\$31,472
Alcohol and Drug Director	\$53,661
County Council Fiscal Analyst	\$30,051
Emergency Management Director	\$36,226
Juvenile Detention Center Executive Director	\$48,271
Terre Haute Convention and Tourism Director	\$68,919
Terre Haute Convention and Tourism Assistant	
Director	\$48,061
Human Resources	\$42,404

Vigo County Government Budget Narrative

Vigo County budgets supported by property tax dollars saw an increase in levy and tax rate from 2006 to 2007. The Welfare Fund was the main source responsible for the increase in levy and the only source for the increase in the tax rate. The levy for the Welfare Fund increased from \$4,412,640 to \$7,067,697, an increase of \$2,655,057, or 60.17%. The tax rate increased from \$0.1221 to \$0.1789, an increase of \$0.0568, or 46.52%. This increase is wholly due to the demands of the State of Indiana. The remainder of the funds supported by property tax dollars either had an increase in levy and a decrease in tax rate because of an increase in county assessed value or had a decrease in both levy and rate.

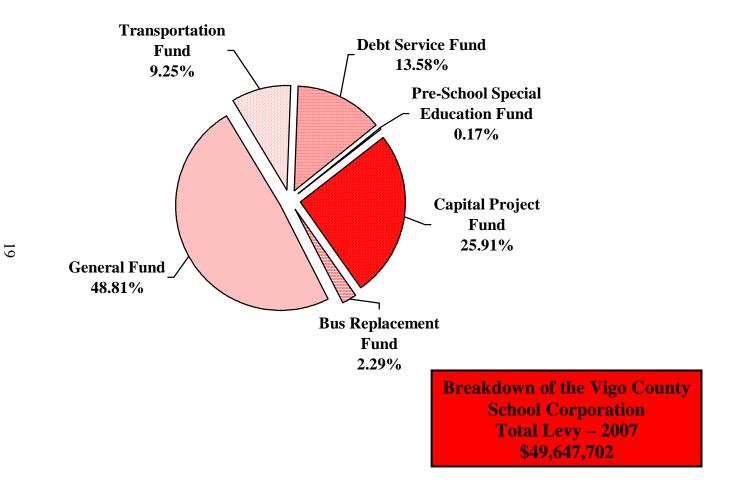
The General Fund levy increased from \$15,706,250 to \$16,395,159, an increase of \$688,909, or 4.39%. The rate decreased from \$0.4346 to \$0.4150, a decrease of \$0.0196, or 4.51%. This fund also showed a budget increase of \$1,294,552 with major increases of approximately \$275,000 in the Courts and Public Defender budgets, \$420,000 in the Commissioner's Budget, \$90,000 in the County Council budget, \$275,000 in the newly created item for Communications/Dispatch, and \$75,000 in Human Resources. The levy for the Park and Recreation Fund increased from \$1,431,126 to \$1,497,293, an increase of \$66,167, or 4.62%, with its

budget increasing by about \$75,000. The tax rate decreased from \$0.0396 to \$0.0379, a decrease of \$0.0017, or 4.29%. The Property Reassessment Fund budget increased from \$465,458 to \$651,130, an increase of \$185,672, or 39.89%. The levy, which is fixed by the state, increased \$26,978 from \$628,828 to \$655,806, an increase of 4.29%. The tax rate decreased from \$0.0174 to \$0.0166, a decrease of \$0.0008, or 4.60%. Both the Cumulative Bridge and the Cumulative Capital Development funds saw an increase in levy and a decrease in the state fixed rates. The levies increased slightly due to an increase in assessed valuation, and the rates decreased slightly.

Among the funds demonstrating decreases in levies and rates were the Health, County Jail Bond, and Children's Psychiatric Treatment funds. The levy for the Health Fund decreased from \$1,546,773 to \$1,536,799, an decrease of \$9974, or 0.64%, and the budget also remained relatively constant. The tax rate decreased from \$0.0428 to .0389, a decrease of \$0.0039, or 9.11%. The County Jail Bond Fund budget remained nearly constant while the levy decreased \$70,531, from \$599,917 to \$529,386, a decrease of \$0.0032, or 19.28%. A third fund showing a decrease in budget, levy, and rate was the Children's Psychiatric Residential Treatment Fund. The budget for this fund remained constant at \$217,437. The corresponding levy decreased by \$310,800 to \$0, or 100%, and the tax rate decreased by \$0.0086 to \$0.

The EDIT budget increased by about \$1,250,000, with \$0 levy and rate. EDIT funds are collected through CEDIT (County Economic Development Income Tax) at a rate of 0.50%.

The total tax levy for Vigo County Government increased from \$26,356,577 to \$29,507,336, an increase of \$3,150,759, or 11.95%, with the Welfare levy increasing \$2,655,057, or 84.27% of the increase. The corresponding tax rate increased from \$0.7293 to \$0.7469, increasing \$0.0176, or 2.41%. The non-Welfare rate **decreased** 6.46%. The budget itself increased by \$4,278,958 to \$49,199,666 with Welfare and Edit contributing \$2,635,282. The county assessed valuation increased from \$3,613,955,389 to \$3,950,640,713, an increase of \$336,685,324, or 9.32%.



Vigo County School Corporation

Budgets, Expenditures, Tax Levies, and Tax Rates

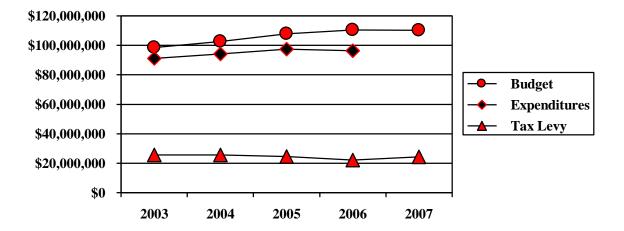
	2003	2004	2005	2006	2007
General Fund					
Budget	\$98,597,040	\$102,594,368	\$107,795,883	\$110,405,317	\$110,225,583
Expenditures	\$91,033,674	\$94,281,443	\$97,395,737	\$96,303,013	XXXXXXX
Tax Levy	\$25,510,725	\$25,709,467	\$24,477,006	\$22,186,072	\$24,233,230
Tax Rate	\$0.8828	\$0.7144	\$0.6655	\$0.6139	\$0.6134
Transportation Fund					
Budget	\$4,658,856	\$5,081,648	\$5,100,984	\$5,156,849	\$5,590,174
Expenditures	\$4,620,061	\$4,924,409	\$5,047,056	\$5,011,808	XXXXXXX
Tax Levy	\$3,768,236	\$3,821,872	\$3,979,582	\$4,307,835	\$4,590,645
Tax Rate	\$0.1304	\$0.1062	\$0.1082	\$0.1192	\$0.1162
Debt Service Fund					
Budget	\$6,407,617	\$8,071,350	\$8,763,000	\$8,967,932	\$8,756,500
Expenditures	\$6,209,184	\$8,022,499	\$8,382,663	\$8,503,841	XXXXXXX
Tax Levy	\$5,643,058	\$7,748,108	\$7,863,537	\$7,968,772	\$6,739,793
Tax Rate	\$0.1885	\$0.2153	\$0.2138	\$0.2205	\$0.1706

	2003	2004	2005	2006	2007
Capital Project F	und				
Budget	\$10,585,516	\$12,933,362	\$13,387,548	\$15,972,511	\$16,233,675
Expenditures	\$9,881,615	\$12,093,844	\$12,653,945	\$14,036,834	XXXXXXX
Tax Levy	\$9,825,155	\$10,148,474	\$10,371,924	\$11,738,127	\$12,863,286
Tax Rate	\$0.3400	\$0.2820	\$0.2820	\$0.3248	\$0.3256
Pre-School Spec	ial Education Fur	nd			
Budget	\$670,021	\$631,921	\$631,921	\$722,491	\$675,321
Expenditures	\$668,250	\$671,000	\$676,500	\$687,875	XXXXXXX
Tax Levy	\$117,048	\$85,406	\$84,594	\$83,121	\$82,963
Tax Rate	\$0.0033	\$0.0023	\$0.0023	\$0.0023	\$0.0021
Bus Replacemer	nt Fund				
Budget	\$1,428,000	\$1,480,000	\$1,560,000	\$181,854	\$1,511,348
Expenditures	\$577,000	\$2,265,796	\$1,529,633	\$228	XXXXXXX
Tax Levy	\$1,788,756	\$644,176	\$1,294,652	\$50,595	\$1,137,785
Tax Rate	\$0.0619	\$0.0179	\$0.0352	\$0.0014	\$0.0288
Totals					
Budget	\$122,347,050	\$130,792,649	\$137,239,336	\$141,406,954	\$142,992,601
Expenditures	\$112,989,784	\$122,258,991	\$125,685,534	\$124,543,599	XXXXXXX
Tax Levy	\$46,652,978	\$48,157,503	\$48,071,295	\$46,334,522	\$49,647,702
Tax Rate	\$1.6069	\$1.3381	\$1.3070	\$1.2821	\$1.2567

County Assessed Valuation

\$3,546,920,960 \$3,598,749,540 \$3,677,987,330 \$3,613,955,389 \$3,950,640,713

Vigo County School Corporation General Fund Budget, Expenditure, Levy Comparison



Vigo County School Corporation Lease Rental Schedule				
Schools	Total Lease Rental Payments Remaining	Date Re-Financed	Maturity Date	
Riley Elementary Sarah Scott Middle School	\$30,851,000	2005	2018	
Honey Creek Middle School North Vigo /South Vigo High Schools Franklin, Consolidated, and Fayette	\$66,205,000	2007	2026	

The corporation's payments remained the same but the refinancing generated cash to fund capital expenditures.

Vigo County School Corporation Enrollment

School Year	2002-2003	2003-2004	2004-2005	2005-2006	2006-2007
Grade Category					
Pre-Kindergarten	109	108	93	219	200
Kindergarten	1135	1113	1133	1212	1292
Grade 1 – Grade 5	6525	6571	6649	6191	6105
Grade 6 – Grade 8	3916	3876	3831	3938	3818
Grade 9 – Grade 12	4748	4806	4839	4860	5063
Total Enrollment	16433	16474	16545	16420	16478
Number Receiving Diplomas	929	996	893	894	879
Data Source: http://ideanet.doe.sta	te in us, and VCS	SC			

Data Source: http://ideanet.doe.state.in.us and VCSC

Vigo County School Corporation Salary Data 2007

Board Members (7 members)	\$2,000
School Attorney - Hourly rate	\$150
Superintendent	\$125,855
Deputy Superintendent	\$110,255
Executive Director Secondary Education	\$101,839
Executive Director Elementary Education	\$104,378
Chief Financial Officer	\$93,625
Human Resources Director	\$104,378
Technology Director	\$101,839
Coordinators – Curriculum, Student Services, Title I (5 positions)	\$80,434 - \$92,918
High School Principals	\$80,434 - \$92,918
Director Facility Support and Transportation	\$92,007
Student Services Assistant	\$101,839
Director, Vocational Education	\$74,329
Food Service Supervisor	\$71,290
High School Assistant Principals	\$72,229 - \$85,702
McLean High School Principal	\$88,078
Business Supervisor	\$60,746
Supervisor HVAC	\$71,290
Middle School Principals	\$72,229 - \$85,702
Middle School Assistant Principals	\$67,853 - \$80,352
Washington Alternative Principal (178 days)	\$71,104
High School Athletic Directors	\$78,907
Elementary Principals	\$66,175 - \$78,302
AS 400 Systems Manager	\$47,621
Benefits Manager	\$48,932
Data Processing	\$54,633 - \$65,459
K-12 Records Manager/Desktop Applications Specialist	\$46,100
Network Manager	\$72,268
Accounting Supervisor/Department Treasurer	\$60,951

Risk Manager	\$53,063
Safety Manager	\$39,961
Security & Textbook Manager	\$53,063
Teachers and School Nurses	
BA/BS Degree	\$30,724 - \$46,602
MA/MS Degree	\$32,309 - \$59,432
30 Semester Hours Beyond Masters	\$35,369 - \$62,575
Doctorate	\$38,442 - \$65,648
Outreach Social / Community Workers	\$19.27 - \$24.62
Daycare Supervisor	\$13.13
Vocational Resource Asst Hourly Rate	\$8.60 - \$10.08
Building Trades Assistants - Hourly Rate	\$12.31 - \$16.19
Admin. Clerical Employees - Hourly Rate	\$10.53 - \$16.35
School Secretaries	\$10.42 - \$15.50
Fireman / Custodial - Hourly Rate	\$11.88 - \$12.77
Stockroom Delivery - Hourly Rate	\$12.58 - \$16.10
Maintenance Assistant - Hourly Rate	\$8.84 - \$9.53
Mechanic / Maintenance	\$15.52 - \$16.79
Food Services Personnel - Hourly Rate	\$9.03 - \$10.22
Bus Drivers - Daily Route Rates	\$71.71 - \$74.42
Cafeteria Manager - Hourly Rate	\$11.80 - \$15.36
Substitute Teach - Daily Rate	\$65.00
Education Assistant - Hourly Rate	\$8.62 - \$10.82
Health Asst. (High School) - Hourly Rate	\$9.55 - \$10.67
Health Assistant (Elementary, Middle School) – Hourly Rate	\$8.62 - \$10.82
Bus Attendant	\$50.22

Vigo County School Corporation Budget Narrative

The Vigo County School Corporation (VCSC) administrative team, led by Superintendent Daniel Tanoos and the Board of School Trustees, maintained its focus on student achievement while continuing to monitor costs. The VCSC entered the 2007 budget year in sound financial position due to a continued emphasis on cost containment through supply and equipment standardization, volume purchasing agreements, and energy conservation programs.

As usual, cash flow projections showed the increasing probability of borrowing as counties throughout the state faced delays in property tax billing due to changes in assessment guidelines. Vigo County was no exception in 2007 because the delay in billing caused the school corporation to seek a temporary loan for the first time since 2005. In July 2007 the school corporation borrowed \$12.5 million to alleviate the cash flow deficiencies brought about by assessment modifications and the late distribution of the property tax settlement.

For 2007, the total budgets for the VCSC were approved in the amount of \$142,992,601. This was an increase of approximately \$1,585,647 or 1.12% over the 2006 total. The total property tax levy was set at \$49,647,702 for an increase of 7.15% over 2006. The overall school tax rate for 2007 was placed at \$1.2567, which is a 1.98% decrease.

The approved 2007 General Fund budget was \$110,225,583. This is a decrease of 1.73% over 2006. The General Fund accounts for costs associated with the instruction of students and the operation of the schools and other facilities. Salaries and benefits account for approximately 90% of the General Fund budget. The General Fund is supported by a property tax levy of \$24,233,230 for an increase of \$2,047,158, or 9.23% more than the 2006 levy. The General Fund tax rate for 2007 was \$.6134, which is a reduction of \$.0005 from the 2006 tax rate. The cash balance in this fund as of 12/31/2006 was \$21,033,768.

The School Corporation's Transportation Fund accounts for all costs associated with transporting students. This includes the salaries of the bus drivers and the fuel and maintenance for the fleet of 195 buses. The Transportation Fund budget for 2007 totals \$5,590,174 for an increase of \$433,325. The 2007 tax levy for this fund is \$4,590,645, for an increase of \$282,810, or 6.57% over the 2006 levy. The tax rate for 2007 decreased

from \$.1092 to \$.1162, or 2.25% below 2006. Budgetary increases to the Transportation Fund were necessary to accommodate rising fuel and maintenance costs. Due to a substantial increase in gas prices, more students took advantage of the corporation-provided transportation system while transportation personnel continued their efforts to reduce costs.

The Bus Replacement Fund is used for the purchase of school buses. The school corporation is required to adopt a 10-year bus replacement plan each year. By statute, the plan may call for a replacement of a maximum of 10% of the bus fleet annually. In 2007, revenues limited the corporation to the replacement of only 15 buses, as the unit cost of replacement was higher than anticipated. Because the corporation did not purchase buses in 2006, the continued maintenance of an older fleet naturally puts a higher maintenance burden on the Transportation Fund. The tax levy for 2007 increased from \$50,595 to \$1,137,785, an increase of \$1,087,190. The tax rate increased from a 2006 rate of \$0.0014 to a 2007 rate of \$0.0288.

The Debt Service Fund accounts for the long-term debt of the school corporation. The Debt Service budget for 2007 was \$8,756,500, for a decrease of \$211,432 over 2006. This resulted in a decrease in the tax levy of approximately \$1,228,979 and a decrease in the tax rate of \$0.0499, for a new rate of \$0.1706. The Debt Service Fund levy includes \$247,500 of unreimbursed textbook rental fees that were due from the state. The legislature allowed school corporations to recover these shortfalls from local taxpayers starting in 2006.

The Capital Projects Fund is used for a wide variety of capital needs. This includes renovation and major maintenance projects, capital leases of equipment, purchases of equipment, and the salaries/benefits for skilled craft employees. The Capital Projects Fund is supported by a three-year plan that must be reviewed and adopted annually, with the first year of the plan becoming the budget for the subsequent year. The budget for 2007 totals \$16,233,675, which is up by \$261,164 from the 2006 budget. The CPF is a rate-limited fund with the maximum rate for the VCSC adjusted down to \$0.2686 in 2007. The legislature granted schools the ability to move a portion of their utility expense and/or property casualty insurance to the Capital Projects Fund in 2004 because increases in these items had financially devastated some corporations. This provision was extended through 2007 by legislative action and was utilized by the VCSC for the first time in 2006 for \$1.5 million and \$2.25 million in 2007.

Vigo County Library

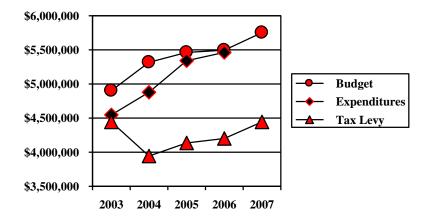
Budgets, Expenditures, Tax Levies, and Tax Rates

		,	,		
	2003	2004	2005	2006	2007
Library Operating					
Budget	\$4,902,918	\$5,318,456	\$5,463,678	\$5,496,316	\$5,750,783
Expenditures	\$4,544,577	\$4,876,352	\$5,341,211	\$5,461,717	XXXXXXX
Tax Levy	\$4,444,292	\$3,944,229	\$4,134,058	\$4,203,030	\$4,444,471
Tax Rate	\$0.1253	\$0.1096	\$0.1124	\$0.1163	\$0.1125
Capital Project Fund					
Budget	\$431,050	\$101,811	\$0	\$0	\$0
Expenditures	\$380,457	\$191,520	\$0	\$82,900	XXXXXXX
Tax Levy	\$386,614	\$86,370	\$0	\$0	\$0
Tax Rate	\$0.0109	\$0.0024	\$0.0000	\$0.0000	\$0.0000
Totals					
Budget	\$5,333,968	\$5,420,267	\$5,463,678	\$5,496,316	\$5,750,783
Expenditures	\$4,925,034	\$5,067,872	\$5,341,211	\$5,544,617	XXXXXXX
Tax Levy	\$4,830,906	\$4,030,599	\$4,134,058	\$4,203,030	\$4,444,471
Tax Rate	\$0.1362	\$0.1120	\$0.1124	\$0.1163	\$0.1125

County Assessed Valuation

\$3,526,920,960 \$3,598,749,540 **\$3,677,987,330 \$**3,613,955,389 **\$3,950,640,713**

Vigo County Public Library General Fund **Budget, Expenditure, Levy Comparison**



Vigo County Public Library	y
Usage Data – 2006	

	Computer Labs & Homework Centers	Registered Borrowers	# Meeting Room Uses	# Reference Transactions	Traffic
All	107,654	46,709 ^b	2,218	206,704	693,292
Main	59,690 ^a		1,789	133,066	447,348
North	9,737		8	14,899	45,119
South	19,628		299	29,647	70,258
East	14,502		*	15,643	89,281
West	4,097		122	13,449	41,286

* No public meeting room
 ^a Includes all classes and workshops
 ^b Includes borrowers who have been active from 2003 – 2005

Vigo County Public Library Salary Data 2007

Position	Salary
Director	\$78,162
Administrative Coordinator	\$61,578
Community Services Coordinator	\$47,467
Lending Services Coordinator	\$53,729
Reference Services Coordinator	\$46,688
Youth Services Coordinator	\$47,467
Cataloger (4)	\$34,163 - \$43,798
Archives Librarian (1)	\$36,238
Branch Managers (4)	\$32,681 - \$53,950
Outreach Services Librarian	\$33,558
Reference Librarians (5)	\$32,681-\$51,546
Lifelong Learning Center (4/5	•
hours)	\$25,868
Special Collections Librarian	\$48,101
School Liaison Librarian	\$33,549
Systems Librarian	\$37,350
Administrative Assistant	\$45,650
Business Office Manager	\$43,254
Maintenance Supervisor	\$45,650
Systems Technician (2)	\$35,075 - \$35,275
Young Peoples Assistant Librarians (3)	\$23,000 - \$26,727
Other Staff – Salaried (31)	\$22,000 - \$35,275
Other Staff – Hourly (27)	\$7.00 - \$10.00
Other Staff – Hourly (4)	\$10.01 - \$13.00
Other Staff – Hourly (1)	\$13.01 - \$16.31

Vigo County Public Library Budget Narrative

The VCPL will complete the expenditure of its Capital Projects Fund in 2007 with the renovation of four restrooms at the Main Library, including the installation of a family restroom, and the repair of large sections of the exterior fascia of the Main Library facility at 7th & Poplar Street. The project will also include the replacement of all guttering for the Main Library building. The VCPL will embark on adoption of a Strategic Plan in 2007 with implementation to begin in early 2008. With the renovation of three shopping center branches completed in 2006, the VCPL is embarking on a plan to replace the outdated and too-small West Terre Haute branch with a possible new facility to be built on the existing property. An architect has been engaged to design a proposed facility along with the development of a cost estimate. Future funding for the proposed new West Terre Haute branch facility would be a combination of rainy-day funds held in reserve and the pursuit of private funds and grants in 2008.

Library statistics showed an overall decline of 11.1% in reference transactions, a 15.4% increase in usage of computer labs and homework centers, a 0.7% increase in traffic, and an 8.0% decrease in instances of meeting room use. The change in number of borrowers could not be determined because the data represented different periods of time.

The Library Operating fund saw an increase from \$5,496,316 for 2006 to \$5,750783 for 2007. This is a difference of \$254,467 or 4.63%. The tax levy increased from \$4,203,030 to \$4,444,471, an increase of \$241,441, or 5.74%. The tax rate increased from \$0.1163 to \$0.1125. This was a decrease of \$0.0038, or 3.27%. The Capital Projects fund continued to have a \$0 budget.

Terre Haute International Airport

Budgets, Expenditures, Tax Levies, and Tax Rates

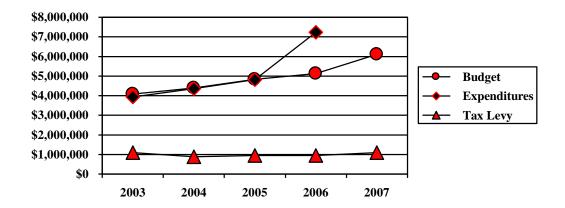
	2003	2004	2005	2006	2007
Airport Bond					
Budget	\$622,490	\$624,135	\$623,335	\$0	\$0
Expenditures	\$622,474	\$624,107	\$623,085	XXXXXXX	XXXXXXX
Tax Levy	\$567,507	\$554,207	\$525,952	\$0	\$0
Tax Rate	\$0.0160	\$0.0154	\$0.0143	\$0.0000	\$0.0000
Airport General					
Budget	\$4,082,614	\$4,384,054	\$4,834,530	\$5,123,376	\$6,099,363
Expenditures	\$3,937,163	\$4,359,790	\$4,811,598	\$7,238,954	XXXXXXX
Tax Levy	\$1,092,452	\$888,891	\$952,599	\$954,084	\$1,098,278
Tax Rate	\$0.0160	\$0.0247	\$0.0259	\$0.0264	\$0.0278
Airport Cumulativ	e Building				
Budget	\$93,100	\$101,000	\$83,131	\$84,900	\$86,400
Expenditures	\$178,100	\$101,000	\$60,259	\$84,900	XXXXXXX
Tax Levy	\$78,032	\$79,172	\$80,916	\$79,507	\$82,963
Tax Rate	\$0.0022	\$0.0022	\$0.0022	\$0.0022	\$0.0021

	2003	2004	2005	2006	2007
Totals					
Budget	\$4,798,204	\$5,109,189	\$5,540,996	\$5,208,276	\$6,185,763
Expenditures	\$4,737,737	\$5,084,897	\$5,494,942	\$7,323,854	XXXXXXX
Tax Levy	\$1,737,991	\$1,522,270	\$1,559,467	\$1,033,591	\$1,181,241
Tax Rate	\$0.0342	\$0.0423	\$0.0424	\$0.0286	\$0.0299

County Assessed Valuation

\$2,889,751,340 **\$3,598,749,540** \$3,677,987,330 **\$3,613,955,389** \$3,950,640,713

Terre Haute International Airport General Fund Budget, Expenditure, Levy Comparison



Terre Haute International Airport Salary Data 2007

Director	\$75,000
Comptroller	\$41,601
Airport Maintenance Manager	\$41,601
Airport Development Manager	\$37,000
Police Officers (6)	\$31,091
Project Manager	\$36,000
Chief of Police	\$33,641
FBO Manager	\$35,000
Board of Directors (6)	\$35.00 / meeting
Maintenance Secretary	\$13.71 / hour
Airport Secretary	\$10.00 / hour
Airport Maintenance Foreman	\$15.66 / hour
Chief Maintenance Mechanic	\$17.05 / hour
Assistant Maintenance Mechanic	\$15.75 / hour
Part Time Line Service & CSR (12-15)	\$12.00 / hour
FBO Customer Service Supervisor	\$14.75 / hour
Flight Instructors (30-40)	\$16.50 / hour
Aircraft Mechanic I	\$19.60 / hour
Aircraft Mechanic II	\$18.59 / hour
Aircraft Mechanic III	\$18.11 / hour
Maintenance Workers I (4)	\$14.90 / hour
Maintenance Workers II (4)	\$14.61 / hour
Attorney	Approx. \$150 / hour

Terre Haute International Airport Budget Narrative

The tax levy for the Airport has remained relatively constant over the past few years with 2007 seeing a larger increase in the budget and rate than in past years. The Airport Bond Fund again has a \$0 budget, levy, and rate since the maturation of the previous bond in 2006. The Airport General Fund budget increased from \$5,123,376 to \$6,099,363, an increase of 19.05%; the levy increased from \$954,084 to \$1,098,278, an increase of 15.11% with a tax rate change from \$.0264 to \$.0278, an increase of 5.30%. Finally, the Airport Cumulative Building Fund budget increased from \$84,900 to \$86,400, an increase of 1.77%; the levy changed from \$79,507 to \$82,963, an increase of 4.35%, with a tax rate decreasing from \$.0022 to \$0.0021, or 4.55%.

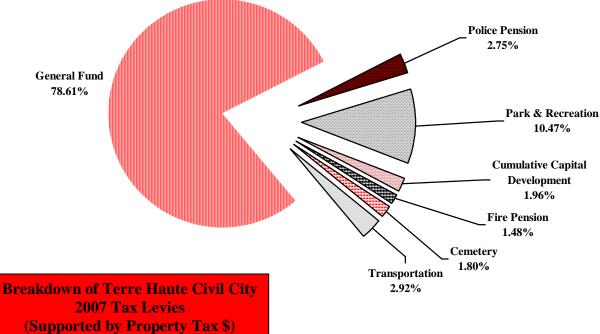
Overall, the total budget increased from \$5,208,276 to \$6,185,763, an increase of 18.77%; the tax levy for the Airport increased from \$1,033,591 to \$1,181,241, an increase of 14.29%. The tax rate increased from \$.0286 to \$.0299, an increase of 4.55%.

The airport contributes to its own support through Airport Operations such as the sale of fuel, landing fees, lease rentals, sale of advertising, and restaurant operations. With 95% federal funding and 2.5% state funding, the airport uses local funds for only 2.5% of its funding.

Terre Haute International Airport's designation as an Airport Development Zone (ADZ) benefits eligible companies interested in locating or expanding at Terre Haute International Airport. Among the economic development incentives available for qualified companies and employees is a property tax credit for inventory held within the designated area. Current users of the Airport Development Zone include Tri-Aerospace, an aerospace manufacturing firm, Tabco, a business forms producer, Reel Time Logistics, a trucking company, and Vextec Corporation, a company which tests airplane engine fatigue, with the last two being additions this past year. The airport envisions the addition of these companies to be the beginning of even more development surrounding the airport.

The Terre Haute International Airport is the Grantee of Foreign Trade Zone #239 (FTZ). The FTZ encompasses the airport as well as the north and south industrial parks and Rose Hulman Ventures on South SR 46. The FTZ offers many benefits to those companies that require assembly, processing, and manufacturing of imported products.

Currently the airport is actively pursuing several airlines interested in providing commercial air service. Commercial air service is a need for the community as well as a tool for economic development.



\$27,348,936

Terre Haute Civil City Government

Budgets, Expenditures, Tax Levies, and Tax Rates

	2003	2004	2005	2006	2007
General Fund					
Budget	\$24,519,483	\$26,153,896	\$26,887,427	\$28,617,894	\$30,661,858
Expenditures	\$24,451,183	\$27,758,979	\$27,108,317	\$28,577,301	XXXXXXX
Tax Levy	\$22,765,502	\$19,720,034	\$18,251,576	\$20,407,957	\$21,499,045
Tax Rate	\$1.2912	\$1.1361	\$1.0255	\$1.1513	\$1.1595
Fire Pension					
Budget	\$2,184,372	\$2,198,467	\$2,472,506	\$2,364,309	\$2,705,426
Expenditures	\$1,922,217	\$2,029,023	\$2,247,792	\$2,182,387	XXXXXXX
Tax Levy	\$0	\$0	\$827,595	\$623,956	\$406,062
Tax Rate	\$0.0000	\$0.0000	\$0.0465	\$0.0352	\$0.0219
Police Pension					
Budget	\$2,212,702	\$2,223,653	\$2,272,287	\$2,562,932	\$2,671,098
Expenditures	\$2,014,707	\$2,065,574	\$2,180,776	\$2,278,654	XXXXXXX
Tax Levy	\$382,599	\$689,099	\$332,818	\$813,624	\$752,791
Tax Rate	\$0.0217	\$0.0397	\$0.0187	\$0.0459	\$0.0406

	2003	2004	2005	2006	2007			
Local Roads & St	reets							
Budget	\$527,890	\$536,200	\$551,000	\$561,000	\$872,000			
Expenditures	\$597,250	\$824,641	\$703,838	\$443,260	XXXXXXX			
Tax Levy	\$0	\$0	\$0	\$0	\$0			
Tax Rate	\$0.0000	\$0.0000	\$0.0000	\$0.0000	\$0.0000			
Motor Vehicle Highway								
Budget	\$2,233,821	\$2,303,184	\$2,910,500	\$3,186,460	\$3,404,418			
Expenditures	\$2,198,994	\$1,911,746	\$2,825,367	\$3,076,527	XXXXXXX			
Tax Levy	\$0	\$0	\$498,337	\$0	\$0			
Tax Rate	\$0.0000	\$0.0000	\$0.0280	\$0.0000	\$0.0000			
Park & Recreatio	n							
Budget	\$2,763,965	\$3,079,350	\$2,411,397	\$2,487,062	\$3,068,346			
Expenditures	\$2,753,134	\$2,928,053	\$2,358,145	\$2,279,692	XXXXXXX			
Tax Levy	\$1,826,600	\$2,299,890	\$2,283,449	\$1,999,494	\$2,864,685			
Tax Rate	\$0.1036	\$0.1325	\$0.1283	\$0.1128	\$0.1545			
Cemetery								
Budget	\$706,963	\$822,098	\$829,634	\$808,182	\$845,538			
Expenditures	\$670,756	\$722,406	\$684,669	\$705,083	XXXXXXX			
Tax Levy	\$0	\$0	\$797,338	\$398,835	\$491,354			
Tax Rate	\$0.0000	\$0.0000	\$0.0448	\$0.0225	\$0.0265			

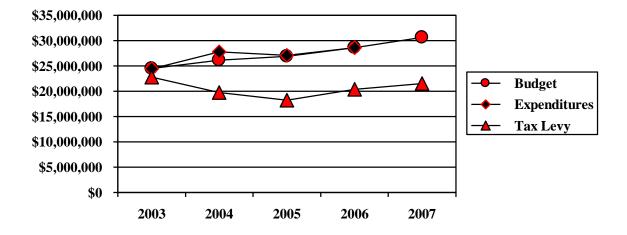
	2003	2004	2005	2006	2007			
Parking Garage								
Budget			\$126,654	\$134,362	\$148,031			
Expenditures			\$106,652	\$111,171	XXXXXX			
Tax Levy			\$24,917	\$0	\$0			
Tax Rate			\$0.0014	\$0.0000	\$0.0000			
Cumulative Capital Improvements								
Budget	\$235,000	\$227,129	\$220,000	\$150,000	\$425,000			
Expenditures	\$233,518	\$255,402	\$175,765	\$244,457	XXXXXXX			
Tax Levy	\$0	\$0	\$0	\$0	\$0			
Tax Rate	\$0.0000	\$0.0000	\$0.0000	\$0.0000	\$0.0000			
Cumulative Capital	Development							
Budget	\$450,000	\$450,000	\$450,000	\$450,000	\$900,000			
Expenditures	\$377,940	\$1,084,239	\$966,060	\$843,873	XXXXXXX			
Tax Levy	\$484,860	\$486,014	\$498,337	\$496,328	\$535,854			
Tax Rate	\$0.0275	\$0.0280	\$0.0280	\$0.0280	\$0.0289			
EDIT								
Budget			\$3,540,000	\$3,950,000	\$4,055,000			
Expenditures			\$3,618,426	\$3,070,834	XXXXXXX			
Tax Levy			\$0	\$0	\$0			
Local IncomeTax	Rate			\$0.50/\$100	\$0.50/\$100			

	2003	2004	2005	2006	2007
Transportation					
Budget			\$1,704,757	\$1,645,367	\$1,995,173
Expenditures			\$1,575,449	\$1,542,644	XXXXXXX
Tax Levy			\$1,028,709	\$0	\$799,145
Tax Rate			\$0.0578	\$0.0000	\$0.0431
Totals					
Budget	\$29,946,150	\$31,906,899	\$40,065,162	\$46,917,568	\$51,751,888
Expenditures	\$29,596,964	\$33,836,845	\$44,551,256	\$45,355,883	XXXXXXX
Tax Levy	\$25,459,561	\$23,195,037	\$24,543,076	\$24,740,194	\$27,348,936
Tax Rate	\$1.4440	\$1.3363	\$1.3790	\$1.3957	\$1.4750

Civil City Assessed Valuation

\$1,763,127,480 \$1,735,765,670 \$1,779,773,350 \$1,772,601,163 \$1,854,165,121

Terre Haute Civil City General Fund Budget, Expenditure, Levy Comparison



Terre Haute Civil City Budgets						
Office or Fund:	2003	2004	2005	2006	2007	
Controller			\$347,298	\$595,435	\$595,779	
Clerk	\$233,489	\$240,489	\$248,481	\$254,457	\$256,968	
Mayor	\$208,403	\$210,403	\$292,438	\$273,636	\$272,014	
City Council / Town Board Board of Public Works	\$129,191 \$9,293,701	\$138,188 \$10,173,088	\$129,837 \$8,883,043	\$142,808 \$9,371,412	\$146,218 \$10,433,282	
Board of Zoning Appeal Fire – Merit Commission	\$5,958	\$5,958 \$30,930	\$5,958	\$5,958 \$30,930	\$5,958 \$35,430	
Board of Examiners	\$2,149	\$2,149	\$2,149	ψ00,900	ψ00, 4 00	
Information Technology	\$106,692	\$206,292	\$537,223	\$704,366	\$759,438	
Administration	\$216,233	\$224,233				
City / Town Court	\$99,020	\$102,020	\$106,916	\$116,350	\$115,960	
Legal Department	\$179,077	\$181,077	\$284,088	\$446,738	\$557,289	
Engineering	\$175,499	\$218,302	\$605,019	\$676,313	\$684,168	
Weights & Measures Human Relations /	\$39,334	\$40,334				
Resources Civil Rights	\$44,295	\$40,000 \$45,895	\$46,204	\$48,816	\$51,832	
Fire Department Fire Prevention	\$7,012,389	\$7,205,201	\$7,604,398 \$25,930	\$7,605,650	\$8,350,635	
Police Department	\$6,318,338	\$6,520,442	\$7,152,687	\$7,676,901	\$7,704,954	

Office or Fund:	2003	2004	2005	2006	2007
Traffic Control Dept.			\$161,233	\$162,652	\$170,182
Maintenance & Repair	\$171,360	\$174,360	\$251,124	\$266,212	\$268,873
Inspections	\$284,355	\$293,855			
Animal Control		\$100,680	\$203,401	\$239,260	\$252,878
Civil City General Sub-					
Total	\$24,519,483	\$26,153,896	\$26,887,427	\$28,617,894	\$30,661,858
Fire Pension	\$2,184,372	\$2,198,467	\$2,472,506	\$2,364,309	\$2,705,426
Police Pension	\$2,212,702	\$2,223,653	\$2,272,287	\$2,562,932	\$2,671,098
Local Roads & Streets	\$527,890	\$536,200	\$551,000	\$561,000	\$872,000
Motor Vehicle Highway	\$2,233,821	\$2,303,184	\$2,910,500	\$3,186,460	\$3,404,418
Park & Recreation	\$2,763,965	\$3,079,350	\$2,411,397	\$2,487,062	\$3,068,346
Cemetery	\$706,963	\$682,406	\$829,634	\$808,182	\$845,538
Parking Garage			\$126,654	\$134,362	\$148,031
Cum. Capital Improv.	\$235,000	\$227,129	\$220,000	\$150.000	\$425,000
Cum. Capital Devel.	\$450,000	\$450,000	\$450,000	\$450,000	\$900,000
EDIT			\$3,540,000	\$3,950,000	\$4,055,000
Transportation			\$1,704,757	\$1,645,367	\$1,995,173
Grand Total Civil City					
Budgets	\$35,834,196	\$37,854,285	\$44,376,162	\$46,917,568	\$51,751,888

Terre Haute Civil City Salary Data 2007

Board of Public Works Administrator	\$32,344
City Clerk	\$50,000
Chief Deputy Clerk / Assistant to Council	\$32,000
City Controller	\$63,394
Assistant City Controller	\$45,282
Senior Financial Analyst	\$32,344
Payroll Manager	\$31,050
City Council Members (9)	\$14,362
City Court Judge	\$48,750
City Engineer	\$69,863
Inspectors - Housing, Electrical, and Plumbing (3)	\$31,050
Assistant City Engineer	\$55,632
Transportation Infrastructure Manager	\$40,107
Urban Forester	\$40,107
GIS Technician	\$32,344
Lead Inspector	\$40,401
Fire Chief	\$58,219
Assistant Fire Chief (4)	\$49,163
Shift Commander (7)	\$46,569
Training Chief / EMS HAZ-MAT Coordinator /	
Quartermaster	\$46,569
Captain (27)	\$43,518
EMT (6)	\$42,824
Lieutenant (12)	\$40,454
Firefighter (92)	\$39,026
Human Relations Executive Director	\$34,932
IT Director	\$56,926
Programmer/Analyst	\$36,225
Software Technician	\$33,638
System Administrator (3)	\$36,225
City Attorney	\$63,394
Legal Advisor	\$40,107
Human Resources	\$45,282
Risk Assessment Manager	\$36,225

Mayor	\$82,826
Assistant to the Mayor and Communications Director (2)	\$38,812
Police Chief	\$58,219
Assistant Chief (2)	\$50,457
Captain (4)	\$46,931
Lieutenant (7)	\$44,979
Sergeant (21)	\$43,188
Corporal (8)	\$40,818
Detectives (28)	\$40,818
Patrolman (64)	\$39,389
Traffic Signal Supervisor	\$42,694
Traffic Signal Technician (2)	\$32,344
Parks and Recreation Superintendent	\$58,219
Assistant Superintendent	\$38,812
Transit Utility Department Head	\$42,565
Transit Utility Assistant Manager	\$32,344
Wastewater Utility Director	\$64,687
Wastewater Deputy Director	\$46,576
Wastewater Supervisors - Operations, Pretreatment,	
Collections (3)	\$46,576
Wastewater Coordinators - Safety	\$38,812
Wastewater Administration Supervisor	\$36,225
Wastewater Project Manager	\$45,282
Wastewater Lab Technician (3)	\$36,225
Wastewater Pretreatment Assistant	\$33,638
Engineering - Planner	\$51,750
Engineering - Drainage Coordinator	\$38,812
Engineering - Staff Engineer Level 1	\$43,987
Engineering - Staff Engineer Level II	\$46,576
Engineering - Staff Engineer Level III	\$49,163
Engineering - Construction Manager	\$42,694
Engineering - Director of Inspection	\$40,107
Engineering - Project Coordinator	\$40,107
Engineering - Aide Level III	\$31,050
Rea Park Golf Pro Salary (2006 Commission \$15,976)	\$20,628
Hulman Links Golf Pro Salary (2006 Commission	
\$45,833)	\$24,000

Terre Haute Civil City Budget Narrative

Civil City budgets contributed to a total budget increase of \$4,834,320, from \$46,917,568 for taxes payable in 2006 to \$51,751,888 for taxes payable in 2007. The total levy saw an increase as well. In this case, the levy increased from \$24,740,194 to \$2,608,742, and the rate increased from \$1.3957 to \$1.4750. The levy increase was \$2,608,742, or 10.54%, and the tax rate increase was \$0.0793, or 5.68 %.

The total budget increased by 10.30%, with the levy increasing by 10.54% and the tax rate increasing by 5.68% (the assessed valuation increased by 7.42%). Every fund supported by property tax dollars saw an increase in budget, levy, and rate other than the Police and Fire Pension Funds.

The General Fund's budget increased from \$28,617,894 to \$30,661,858, and the levy increased by \$1,091,088 from \$20,407,957 to \$21,499,045, an increase of 5.35%. The tax rate increased from \$1.1513 to \$1.1595, an increase of \$0.0082, or 0.71%. The Park and Recreation Fund had a significant increase in budget, tax levy, and rate. The budget increased from \$2,487,062 to \$3,068,346, and increase of \$581,284 or 23.37%. The levy increased by 30.2% from \$1,999,494 to \$2,864,685, an increase of \$865,191. The tax rate increased \$0.0417 from \$0.1128 to \$0.1545. This represented a 36.97% increase. Contrary to 2006, the Transportation Fund once again used property tax funds to the tune of about \$800,000 The Cumulative Capital Development Fund and a rate of \$0.0431. budget increased 100% to \$900,000, but its levy and rate remained relatively constant. The Cemetery Fund had a budget increase of less than \$40,000, but a levy increase of about \$100,000, and a rate increase of \$0.0040, or 17.78%

The Police Pension Fund had a budget increase of about \$100,000 with a tax levy changing from \$813,624 to \$752,791, a decrease of \$60,833, or 7.48%. The rate decreased from \$0.0459 to \$0.0406, a decrease of \$0.0053, or 11.55%. The Fire Pension Fund budget increased by about \$340,000, but the tax levy decreased by \$217,894, or 34.92%, and the tax rate decreased from \$0.0352 to \$0.0219, a difference of \$0.0133, or a decrease of 37.78%.

The following funds not supported by property tax dollars had increases in their budgets: Local Road and Streets (\$311,000), Motor Vehicle Highway (\$217,958), Parking Garage (\$13,669), Cumulative Capital Improvements (\$275,000), and EDIT (\$105,000).

Terre Haute Sanitary District

Budgets, Expenditures, Tax Levies, and Tax Rates

	2003	2004	2005	2006	2007
Special Sanitary C	General				
Budget	\$353,437	\$362,765	\$406,127	\$1,177,975	\$1,054,200
Tax Levy	\$215,591	\$293,630	\$0	\$0	\$0
Tax Rate	\$0.0114	\$0.0116	\$0.0000	\$0.0000	\$0.0000
Special Sanitary D	Debt Service				
Budget	\$4,449,035	\$4,397,989	\$5,234,549	\$7,577,293	\$7,698,166
Tax Levy	\$4,487,694	\$4,551,266	\$4,081,761	\$4,271,161	\$7,000,751
Tax Rate	\$0.2373	\$0.1798	\$0.1621	\$0.1645	\$0.2529
Sanitary District T	otal				
Budget	\$4,802,472	\$4,760,754	\$5,640,676	\$8,755,268	\$8,752,366
Tax Levy	\$4,703,285	\$4,844,896	\$4,081,761	\$4,271,161	\$7,000,751
Tax Rate	\$0.2487	\$0.1914	\$0.1621	\$0.1645	\$0.2529

Sanitary District Assessed Valuation

\$2,531,293,510 **\$2,518,051,140** \$2,596,450,600 **\$2,607,753,238** \$2,768,189,453

Outstanding Indebtedness Sanitary District

Bond – Issue	Original Principal	Issue Date	Maturity Date	Principal and Interest Outstanding 1/1/07
Bond Issue #15	\$5,435,000	1991	2013	\$2,998,935
Bond Issue #16	\$5,500,000	1995	2009	\$1,235,971
Bond Issue #17	\$8,700,000	1997	2013	\$5,842,580
Bond Issue #18	\$5,580,000	1999	2007	\$460,913
Bond Issue #18	\$2,420,000	2000	2010	\$2,657,771
Bond Issue #19	\$6,300,000	2002	2013	\$7,414,153
Bond Issue #20	\$14,320,000	2005	2015	\$14,772,828
Bond Issue #21	\$20,000,000	2006	2016	\$21,870,525
Total				\$57,253,676

Outstanding Indebtedness Sanitary District Revenue Bond

Bond – Issue	Original Principal	Issue Date	Maturity Date	Principal and Interest Outstanding 1/1/07
Bond Issue CSO*	\$30,100,000	2005	2030	\$45,731,035

*CSO – Combined Sewer Overflow

Incorporated Towns							
Budgets, Tax Levies, and Tax Rates							
	2003	2004	2005	2006	2007		
Riley							
Budget	\$75,438	\$83,353	\$50,775	\$82,670	\$83,886		
Tax Levy	\$13,828	\$14,265	\$14,935	\$15,757	\$15,620		
Tax Rate	\$0.2508	\$0.2530	\$0.2558	\$0.2589	\$0.2500		
Assessed Valuation	\$5,513,530	\$5,638,160	\$5,838,740	\$6,086,020	\$6,248,010		
Seelyville							
Budget	\$197,422	\$0	\$236,907	*\$236,907	\$270,231		
Tax Levy	\$47,665	\$41,905	\$44,115	\$44,934	\$46,007		
Tax Rate	\$0.2191	\$0.1893	\$0.1962	\$0.2040	\$0.1987		
Assessed Valuation	\$21,754,870	\$22,136,770	\$22,484,730	\$22,026,690	\$23,153,860		
West Terre Haute							
Budget	\$665,934	\$700,218	\$723,280	\$916,674	\$734,169		
Tax Levy	\$385,968	\$363,705	\$385,362	\$397,017	\$366,488		
Tax Rate	\$1.1805	\$1.0756	\$1.1595	\$1.1876	\$0.9156		
Assessed Valuation	\$32,695,270	\$33,814,160	\$33,235,210	\$33,430,220	\$33,430,220		

* Budget not properly appropriated - estimated with 2005 budget.

Incorporated Towns							
	2003	2004	2005	2006	2007		
Incorporated Town Totals							
Budget	\$938,794	\$783,571	\$1,010,962	\$1,236,251	\$1,088,286		
Tax Levy	\$447,461	\$419,875	\$444,412	\$457,708	\$428,115		
Assessed Valuation	\$59,963,670	\$61,589,090	\$61,558,680	\$61,542,930	\$62,832,090		

Separate Fire Protection Districts

Budgets, Tax Levies, Tax Rates, and Assessed Valuations

	2003	2004	2005	2006	2007
Honey Creek Fire Protect	ion				
Budget	\$1,451,124	\$1,323,724	\$1,491,717	\$1,823,927	\$1,584,424
Tax Levy	\$974,029	\$912,116	\$1,157,636	\$1,214,619	\$1,247,781
Tax Rate	0.1359	\$0.1296	\$0.1590	\$0.1614	\$0.1762
Assessed Value	\$621,076,400	\$628,347,680	\$657,363,810	\$673,301,458	\$708,161,732

	2003	2004	2005	2006	2007
Lost Creek Fire Protection					
Budget	\$189,146	\$188,818	\$189,104	*\$189,104	\$110,150
Tax Levy	\$119,430	\$114,192	\$140,207	\$82,992	\$78,445
Tax Rate	\$0.0756	\$0.0711	\$0.0859	\$0.0511	\$0.0412
Assessed Value	\$156,712,740	\$160,608,420	\$162,052,960	\$161,519,280	\$190,400,430
Prairieton Fire Protection					
Budget	\$56,905	\$72,675	\$72,675	\$75,232	\$78,200
Tax Levy	\$57,570	\$51,582	\$54,707	\$55,630	\$57,419
Tax Rate	\$0.1626	\$0.1423	\$0.1496	\$0.1515	\$0.1600
Assessed Value	\$35,189,510	\$36,452,860	\$36,568,850	\$36,719,280	\$35,886,800
Riley Fire Protection					
Budget	\$156,485	\$147,719	\$240,586	\$183,987	\$189,174
Tax Levy	\$122,497	\$142,732	\$143,688	\$136,920	\$152,257
Tax Rate	\$0.0969	\$0.1155	\$0.1111	\$0.1047	\$0.1070
Assessed Value	\$120,286,510	\$123,576,990	\$125,185,540	\$124,902,610	\$142,296,060
New Goshen					
Budget	\$152,060	\$146,280	\$151,500	\$138,458	\$142,300
Tax Levy	\$149,942	\$140,338	\$130,113	\$106,594	\$107,763
Tax Rate	\$0.0990	\$0.0775	\$0.0714	\$0.0943	\$0.0650
Assessed Value	\$151,456,410	\$181,082,380	\$182,229,830	\$113,036,949	\$165,790,420
* Budget pet properly appror	ariated actimate	ad with 2005 bud	act		

* Budget not properly appropriated - estimated with 2005 budget.

Separate Fire Protection Districts								
	2003	2004	2005	2006	2007			
Sugar Creek								
Budget	\$315,000	\$320,000	\$330,000	\$363,000	\$374,822			
Tax Levy	\$279,994	\$250,151	\$267,699	\$278,087	\$245,904			
Tax Rate	\$0.1740	\$0.1524	\$0.1685	\$0.1646	\$0.1190			
Assessed Value	\$160,916,220	\$164,141,170	\$158,871,570	\$168,947,083	\$206,642,010			
Fire Protection Districts Te	otal							
Budget	\$1,792,330	\$1,658,822	\$1,832,321	\$2,773,708	\$1,836,874			
Tax Levy	\$1,243,401	\$1,166,646	\$1,427,956	\$1,404,205	\$1,433,989			
Assessed Value	\$929,245,550	\$970,038,480	\$1,001,646,600	\$947,857,687	\$1,064,352,582			

Solid Waste Management District

Budgets, Tax Levies, Tax Rates, and Assessed Valuations

	2003	2004	2005	2006	2007
Clay-Owen-Vigo					
Budget	\$340,717	\$416,785	\$360,818	\$358,225	\$390,110
Tax Levy	\$0	\$0	\$0	\$0	\$0
Tax Rate	\$0.0000	\$0.0000	\$0.0000	\$0.0000	\$0.0000
Assessed Valuation	\$3,546,920,960 \$3 ,	598,749,540	\$3,677,987,330 \$	3,613,955,389	\$3,950,640,713

Townships

Budgets, Levies, Tax Rates, and Assessed Valuations

	2003	2004	2005	2006	2007
Fayette					
Budget	\$89,820	\$84,048	\$99,860	\$96,209	\$77233
Tax Levy	\$72,183	\$68,633	\$67,102	\$64,401	\$68,214
Tax Rate	\$0.1054	\$0.0998	\$0.0996	\$0.1150	\$0.0707
Assessed Valuation	\$176,976,180	\$207,393,660	\$209,167,140	\$138,370,079	\$43,018,700
Harrison					
Budget	\$560,062	\$641,505	\$672,638	\$695,479	\$713,139
Tax Levy	\$507,697	\$482,982	\$507,186	\$516,595	\$551,125
Tax Rate	\$0.0375	\$0.0362	\$0.0372	\$0.0385	\$0.0386
Assessed Valuation	\$1,353,859,960 \$	\$1,334,204,350	\$1,363,402,380 \$	\$1,341,804,408 \$	51,427,786,091
Honey Creek					
Budget	\$45,005	\$38,070	\$38,070	\$38,070	\$38,070
Tax Levy	\$32,322	\$30,113	\$29,667	\$29,764	\$32,647
Tax Rate	\$0.0040	\$0.0037	\$0.0035	\$0.0034	\$0.0037
Assessed Valuation	\$808,044,720	\$813,867,900	\$847,616,950	\$875,402,025	\$882,361,260

Townships					
	2003	2004	2005	2006	2007
Linton					
Budget	\$51,123	\$54,747	\$66,850	\$52,626	\$71895
Tax Levy	\$41,550	\$35,612	\$43,385	\$44,478	\$46,627
Tax Rate	\$0.0566	\$0.0511	\$0.0618	\$0.0675	\$0.0636
Assessed Valuation	\$99,602,220	\$94,886,960	\$93,943,510	\$82,950,478	\$63,673,410
Lost Creek					
Budget	\$79,415	\$84,620	\$123,170	\$245,670	\$243,220
Tax Levy	\$80,968	\$77,438	\$78,967	\$79,687	\$88,211
Tax Rate	\$0.0239	\$0.0226	\$0.0226	\$0.0222	\$0.0222
Assessed Valuation	\$338,778,100	\$342,648,720	\$349,411,370	\$358,951,230	\$397,347,530
Nevins					
Budget	\$77,725	\$83,826	\$92,734	\$81,446	\$94,983
Tax Levy	\$52,265	\$49,482	\$51,024	\$51,162	\$52,621
Tax Rate	\$0.0756	\$0.0714	\$0.0726	\$0.0748	\$0.0782
Assessed Valuation	\$69,134,530	\$69,301,220	\$70,282,190	\$68,398,900	\$67,290,540
Otter Creek					
Budget	\$240,354	\$260,145	\$289,283	\$379,445	\$304,105
Tax Levy	\$196,414	\$193,783	\$202,231	\$286,306	\$211,259
Tax Rate	\$0.0714	\$0.0651	\$0.0660	\$0.0948	\$0.0611
Assessed Valuation	\$275,330,430	\$297,756,240	\$307,614,160	\$303,342,536	\$345,531,920

Townships					
	2003	2004	2005	2006	2007
Pierson					
Budget	\$145,638	\$145,721	\$87,748	\$232,934	*\$232,934
Tax Levy	\$46,874	\$70,013	\$72,771	\$88,565	\$60,468
Tax Rate	\$0.0709	\$0.0977	\$0.1024	\$0.1248	\$0.0723
Assessed Valuation	\$66,112,790	\$71,661,660	\$71,064,450	\$70,966,320	\$83,635,190
Prairie Creek					
Budget	\$59,205	\$76,134	\$77,260	\$83,260	\$68,562
Tax Levy	\$40,216	\$37,793	\$39,797	\$40,495	\$40,926
Tax Rate	\$0.1026	\$0.0961	\$0.1009	\$0.1100	\$0.0927
Assessed Valuation	\$39,196,200	\$39,326,840	\$39,441,420	\$36,814,090	\$44,148,380
Prairieton					
Budget	\$11,881	\$12,396	\$13,520	\$13,570	\$13,670
Tax Levy	\$12,175	\$11,628	\$12,214	\$13,402	\$12,848
Tax Rate	\$0.0346	\$0.0319	\$0.0334	\$0.0365	\$0.0358
Assessed Valuation	\$35,189,510	\$36,452,860	\$39,441,420	\$36,719,280	\$35,886,800
Riley					
Budget	\$32,540	\$31,390	\$31,390	\$40,790	\$31,590
Tax Levy	\$20,176	\$19,321	\$20,244	\$23,633	\$21,120
Tax Rate	\$0.0163	\$0.0152	\$0.0155	\$0.0157	\$0.0143
Assessed Valuation	\$123,780,100	\$127,107,960	\$130,603,340	\$131,288,960	\$147,691,260
* Budget was not properly	advertised and th	erefore not appro	ved (2006 used a	s estimate)	

* Budget was not properly advertised and therefore not approved (2006 used as estimate)

Townships							
	2003	2004	2005	2006	2007		
Sugar Creek							
Budget	\$253,332	\$265,995	\$279,294	\$293,257	\$307,379		
Tax Levy	\$167,675	\$158,889	\$169,039	\$176,213	\$156,841		
Tax Rate	\$0.1042	\$0.0968	\$0.1064	\$0.1043	\$0.0759		
Assessed Valuation	\$160,916,220	\$164,141,170	\$158,871,570	\$168,947,083	\$206,642,010		
Total Township							
Budget	\$1,646,100	\$1,778,597	\$1,871,817	\$2,252,756	\$2,196,780		
Tax Levy	\$1,270,515	\$1,235,687	\$1,293,627	\$1,414,701	\$1,342,907		
Assessed Valuation	\$3,546,920,960	\$3,598,749,540	\$3,680,859,900	\$3,698,884,299	\$3,745,013,091		

Conservancy Districts

Budgets, Tax Levies, Tax Rates, and Assessed Valuations

* Information not available

	2003	2004	2005	2006	2007
Busseron					
Budget	*	*	\$0	\$0	*
Tax Levy	*	*	\$4,171	\$1,676	*
Tax Rate	\$0.0262	*	\$0.0220	\$0.0093	*
Assessed Valuation	\$14,304,900	*	*	\$18,017,200	*

Conservancy Districts						
	2003	2004	2005	2006	2007	
Prairie Creek-Vigo						
Budget	\$18,258	\$18,258	\$18,258	\$18,258	\$18,258	
Tax Levy	\$12,741	\$12,673	\$12,211	\$13,324	\$17,299	
Tax Rate	\$0.0093	\$0.0091	\$0.0091	\$0.0100	\$0.0150	
Assessed Valuation	\$137,003,800	\$139,265,170	\$134,181,700	\$133,238,700	\$115,325,800	
Honey Creek-Vigo						
Budget	\$678,800	\$661,800	\$675,175	\$675,100	\$712,446	
Tax Levy	\$659,115	\$717,236	\$717,122	\$710,133	\$599,155	
Tax Rate	\$0.1903	\$0.1887	\$0.1901	\$0.1907	\$0.1474	
Assessed Valuation	\$346,355,600	\$380,093,400	\$377,234,300	\$372,382,490	\$406,482,190	
Greenfield Bayou Levee	e and Ditch					
Budget	\$25,843	\$11,335	\$35,250	\$35,250	\$35,250	
Tax Levy	\$29,995	\$17,199	\$34,970	\$29,575	\$30,756	
Tax Rate	\$0.4268	\$0.2504	\$0.5132	\$0.5132	\$0.4973	
Assessed Valuation	\$7,027,790	\$6,868,440	\$6,814,100	\$5,762,830	\$6,184,500	
Total Conservancy Dist	ricts					
Budget	\$722,901	\$691,393	\$728,683	\$765,954	\$765,954	
Tax Levy	\$701,851	\$747,108	\$768,474	\$754,708	\$647,210	
Assessed Valuation	\$504,692,090	\$526,227,010	\$518,230,100	\$511,384,020	\$527,992,490	

* Information not Available

Tax Rates and Taxing Districts Narrative

All persons or businesses paying property tax in Vigo County which includes county government, state government, the Vigo County Library, the Vigo County School Corporation, and the Terre Haute International Airport, pay the same base rate. From taxes payable 2006 to those payable 2007, the base decreased from \$2.1587 to \$2.1484, a decrease of \$0.0103, or 0.48%. The state rate remained constant, the school, airport, and library rates decreased, and the county rate increased. The county rate increased from \$0.7293 to \$0.7469, a change of \$0.0176, or 2.41%; the school corporation decreased by 1.98%; the library decreased by 3.27%; and the airport decreased by 4.55%.

Beyond this base rate, the overall rate depends on the location of the unit being taxed. The property may be incurring an increased rate for fire protection or sanitary projects. Also, different towns and townships within the county provide other municipal services which affect the total rate.

Unlike 2005-Pay-2006, the townships did not seem to follow a pattern for 2006-Pav-2007. The township total decreased from \$1,414,701 to \$1.342.907, a decrease of \$71,794, or 5.07%. The township contributing the most to this decrease was Otter Creek, with an decrease from \$286,306 to \$211,259, a decrease of \$75,047, or 26.21%. Pierson Township levy decreased from \$88,565 to \$60,468, a decrease of \$28,097, or 31.72%. Sugar Creek also experienced a decrease in levy of \$19,372, or 10.99%. Harrison's levy increased \$34,530 to \$551,125 for a 6.69% increase. Lost Creek also saw an increase in levy increasing from \$79,687 to \$88,211 for 10.70%, but its tax rate remained the same. The following townships had significant rate decreases: Fayette (38.52%), Otter Creek (35.55%), Pierson (42.07%), and Sugar Creek (27.23%). Only three townships experienced an increase in tax rate. They were: Harrison (0.26%), Honey Creek (8.82%), and Nevins (4.55%).

The total tax levy for incorporated towns decreased from \$457,708 to \$428,115, an decrease of \$29,593, or 6.47%. West Terre Haute's decrease from \$397,017 to \$366,488 was the major contributor to this decrease. This is a decrease of \$30,529, or 7.69%. The Honey Creek-Vigo Conservancy district demonstrated a decrease in its tax levy of \$110,978, or 15.63%, and its rate remained decreased 22.71%.

The Sugar Creek Fire Protection District rate decreased by 27.70%, from \$0.1646 to \$0..1190. New Goshen also decreased its rate by \$0.0293, a decrease of 31.07%

Calculating Your Property Tax Bills

You will find three examples presented below demonstrating the procedure for calculating your tax bill.

Situation A:

Property has a true tax value of \$135,000.

Owner qualifies for a mortgage exemption of \$3000 and a standard deduction of \$45,000.

Owner Property is located in Terre Haute Lost Creek with a gross tax rate of \$3.8985 per hundred, a property tax replacement credit of 23.2712 %, and a homestead credit rate of 15.3351 %.

Step 1:

Subtract the mortgage exemption and standard deduction from the true tax value to calculate the net taxable value.

135,000 - (33,000 + 45,000) = 87,000

Step 2:

Since the rate is per hundred, divide the net taxable value by 100.

\$87,000 / \$100 = 870

Step 3:

Multiply this by the rate per hundred.

870 X \$3.8985 = \$3391.70

Step 4:

Reduce this amount by 23.2712 %.

\$3391.70 X (100 % - 23.2712 %) = \$2602.41

Step 5:

Reduce this amount by 15.3351 %.

\$2602.41 X (100 % - 15.3351 %) = \$2203.33

This is the total amount due and is paid in two installments (\$1101.66 each). The two installments are usually due on May 10 and November 10, however the first installment in 2007 was due July 27 and an additional amount will be rebated later in the year.

Situation B:

Property has a residence with a true tax value of \$145,600 and a non-residential outbuilding with a true tax value of \$19,500.

Owner qualifies for a standard deduction of \$45,000 on the residence, but does not qualify for a mortgage exemption. Owner Property is located in Nevins Township with a gross tax rate of \$2.2266 per hundred, a property tax replacement credit of 27.4985 %, and a homestead credit rate of 13.5232 %.

Step 1:

Calculate the property tax on the residence using the same process as described in situation A with the exception of reducing the taxable value by the \$3000 mortgage exemption. This results in property tax of \$1404.39.

Step 2:

For the outbuilding, divide the net taxable value by 100. \$19,500 / \$100 = 195

Step 3:

Multiply this by the rate per hundred. 195 X 2.2266 = 434.19

Step 4:

Reduce this amount by 27.4985 %. \$434.19 X (100% - 27.4985%) = \$314.79

Step 5:

Add this amount of property tax for the outbuilding to the property tax for the residence to calculate the total property tax due.

\$314.79 + \$1404.39 = \$1719.18

This is the total amount due and is paid in two installments (\$859.59 each). The two installments are usually due on May 10 and November 10.

Situation C:

Property is a business with a true tax value of \$429,500.

Owner Property is located in Terre Haute City - Honey Creek Township with a gross tax rate of \$3.8800 per hundred and a property tax replacement credit of 23.2822 %.

Step 1:

Since the rate is per hundred, divide the net taxable value by 100.

\$429,500 / \$100 = 4295

Step 2:

Multiply this by the rate per hundred.

4295 X \$3.8800 = \$16,664.60

Step 3:

Reduce this amount by 23.2822 %. \$16,664.60 X (100% - 23.2822%) = \$12,784.71

This is the total amount due and is paid in two installments (\$6392.36 each). The two installments are usually due on May 10 and November 10.

Situation D:

Property is a rental home with a true tax value of \$130,000.

Owner Property is located in Terre Haute City - Lost Creek Township with a gross tax rate of \$3.8985 per hundred and a property tax replacement credit of 23.2712 %.

Step 1:

Since the rate is per hundred, divide the net taxable value by 100.

\$130,000 / \$100 = 1300

(Continued on Next Page)

Step 2:

Multiply this by the rate per hundred. $1300 \times $3.8985 = 5068.05

Step 3:

Reduce this amount by 23.2712 %. \$5068.05 X (100% - 23.2712%) = \$3888.65

This is the total amount due and is paid in two installments (\$1994.33 each). The two installments are usually due on May 10 and November 10.

The Taxpayer's Association is willing to check your tax bill for accuracy. Just call to make arrangements for this service.

Taxpayers to Receive Rebates

The State of Indiana was not able to calculate the amount of the Property Tax Replacement Credit before the Spring, 2007 property tax was collected. Due to this condition, taxpayers will received a rebate on the tax paid. The exact procedure for administering this rebate is not certain at this time.

	Compari	son of Ba	ase Rates	S	
(All Rates Are	Stated In D	ollars Per	\$100 Asse	ssed Valua	ation)
Unit	2003	2004	2005	2006	2007
	(for 2002)	(for 2003)	(for 2004)	(for 2005)	(for 2006)
		State			
State Fair Board	0.0011	0.0008	0.0008	0.0008	0.0008
State Forestry Tax	0.0022	0.0016	0.0016	0.0016	0.0016
Total State Rate	0.0033	0.0024	0.0024	0.0024	0.0024
		County			
General Fund	0.4886	0.4177	0.4587	0.4346	0.4150
Health Department	0.0312	0.0337	0.0189	0.0428	0.0389
Park Department	0.0270	0.0290	0.0185	0.0396	0.0379
Cum. Bridge Fund	0.0240	0.0300	0.0300	0.0300	0.0291
Prop. Reassessmt.	0.0204	0.0201	0.0206	0.0174	0.0166
Bond Fund	0.0127	0.0162	0.0133	0.0166	0.0134
Cum. Cap. Devl.	0.0173	0.0176	0.0176	0.0176	0.0171
Wel. Dept./Wel. Rel.	0.0587	0.0777	0.0694	0.1221	0.1789
Child. Psy. Res. Trt.			0.0099	0.0086	0.0000
Total County Rate	0.6799	0.6420	0.6569	0.7293	0.7469
	Sch	ool Corpor	ation		
General Fund	0.7188	0.7144	0.6655	0.6139	0.6134
Debt Service Fund	0.1535	0.2153	0.2138	0.2205	0.1706
Cap. Proj. Fund	0.2762	0.2820	0.2820	0.3248	0.3256
Transportation Fund	0.1062	0.1062	0.1082	0.1192	0.1162
Pre-School Sp. Ed.	0.0033	0.0023	0.0023	0.0023	0.0021
Bus Replac. Fund	0.0504	0.0179	0.0352	0.0014	0.0288
Total School Rate	1.3084	1.3381	1.3070	1.2821	1.2567
		Library			
General Fund	0.1253	0.1096	0.1124	0.1163	0.1125
Capital Proj. Fund	0.0109	0.0024	0.0000	0.0000	0.0000
Total Library Rate	0.1362	0.1120	0.1124	0.1163	0.1125
	H	ulman Airp	ort		
Airport Authority	0.0308	0.0247	0.0259	0.0264	0.0278
Bond and Interest	0.0160	0.0154	0.0143	0.0000	0.0000
Cum. Building Fund	0.0022	0.0022	0.0022	0.0022	0.0021
Total Airport Rate	0.0490	0.0423	0.0424	0.0286	0.0299
Base Rate	2.1768	2.1368	2.1211	2.1587	2.1484

2006 - Payable 2007

Taxing District	Terre Haute Harrison	Terre Haute Honey Creek	Terre Haute Lost Creek	Terre Haute Otter Creek	Terre Haute Riley	Seelyville	West Terre Haute	Town of Riley
Base Rate	\$2.1484	\$2.1484	\$2.1484	\$2.1484	\$2.1484	\$2.1484	\$2.1484	\$2.1484
Civil Township Ra	ates							
Town. Fund	\$0.0195	\$0.0029	\$0.0213	\$0.0074	\$0.0122	\$0.0213	\$0.0340	\$0.0122
Town. Poor Rel.	\$0.0191	\$0.0008	\$0.0009	\$0.0034	\$0.0021	\$0.0009	\$0.0390	\$0.0021
Town. Rec.							\$0.0029	
Fire Protection District Rates								
Fire Prot. Dist.						\$0.0412	\$0.1190	\$0.0884
Fire Prot. Dist.								
Debt.								

\$0.0186

Fire Prot. Dist. Cum. Fire

Breakdown of Vigo County Tax Rates 2006 - Payable 2007

Taxing District						S		
-	a 프 ㅋ	요포표크	입 ᆮ 표 권	$\Theta \circ \Xi =$	고드	e	⊥⊣≤	ᆔᆔ
	Terre Haute Harrisor	Terre Haute Honey Creek	Terre Haute Lost Creek	Terre Haute Otter Creek	Terre Haute Riley	Seelyville	West Terre Haute	Town of Riley
	e on	×°, e e	× ~ @ @	x ¬ @ @	< <u>e</u> e	lle	004	< 5
City Towns and S	pecial Tax	cing District	Rates					
Corp. General	\$1.1595	\$1.1595	\$1.1595	\$1.1595	\$1.1595	\$0.1987	\$0.9156	\$0.2500
Park Maint.	\$0.1545	\$0.1545	\$0.1545	\$0.1545	\$0.1545			
Fire Pension	\$0.0219	\$0.0219	\$0.0219	\$0.0219	\$0.0219			
Police Pension	\$0.0406	\$0.0406	\$0.0406	\$0.0406	\$0.0406			
San. Dist. Bond	\$0.2529	\$0.2529	\$0.2529	\$0.2529	\$0.2529	\$0.2529		
Cum. Dev.	\$0.0289	\$0.0289	\$0.0289	\$0.0289	\$0.0289			
Motor Ve. High.	\$0.0000	\$0.0000	\$0.0000	\$0.0000	\$0.0000			
Cemetery	\$0.0265	\$0.0265	\$0.0265	\$0.0265	\$0.0265			
Parking Garage	\$0.0000	\$0.0000	\$0.0000	\$0.0000	\$0.0000			
Transit	\$0.0431	\$0.0431	\$0.0431	\$0.0431	\$0.0431			
Total Gross Rate	\$3.9149	\$3.8800	\$3.8985	\$3.8871	\$3.8906	\$2.6634	\$3.2589	\$2.5197
Total Net Rate	\$3.0042	\$2.9767	\$2.9913	\$2.9862	\$2.9851	\$2.0084	\$2.4252	\$1.8484

The "Net Rate" is the "Gross Rate" reduced by the State Property Tax Replacement Credit for each taxing district.

2006 – Payable 2007

	200	o – i ayabic i	2007			
Taxing District	Fayette	New Goshen Fire District	Honey Creek	Honey Creek Sanitary	Linton	Linton Sanitary
Base Rate	\$2.1484	\$2.1484	\$2.1484	\$2.1484	\$2.1484	\$2.1484
Township						
Township Fund	\$0.0187	\$0.0187	\$0.0029	\$0.0029	\$0.0150	\$0.0150
Poor Relief	\$0.0041	\$0.0041	\$0.0008	\$0.0008	\$0.0009	\$0.0009
Fire FD or District	\$0.0380				\$0.0477	
Debt Service						
Recreation						
Cumulative Fire Fund	\$0.0099					
Fire Protection District Rates						
Fr. Prot. Dist.		\$0.0432	\$0.1415	\$0.1415		\$0.1415
Fr. Prot. Dist. Debt						
Fr. Prot. Dist. Cum. Fr.		\$0.0218	\$0.0347	\$0.0347		\$0.0347
Sanitary						
Sanitary Operating						
Bond				\$0.2529		\$0.2529
Total Gross Rate	\$2.2191	\$2.2362	\$2.3283	\$2.5812	\$2.2120	\$2.5934
Total Net Rate	\$1.6097	\$1.6210	\$1.7088	\$1.9605	\$1.6017	\$1.9710

2006 – Payable 2007

Towing District						
Taxing District	Lost Creek	Lost Creek Sanitary	Nevins	Otter Creek	Otter Creek Sanitary	Pierson
Base Rate	\$2.1484	\$2.1484	\$2.1484	\$2.1484	\$2.1484	\$2.1484
Township						
Township Fund	\$0.0213	\$0.0213	\$0.0359	\$0.0074	\$0.0074	\$0.0195
Poor Relief	\$0.0009	\$0.0009	\$0.0007	\$0.0034	\$0.0034	\$0.0012
Fire FD or District			\$0.0248	\$0.0259	\$0.0259	\$0.0229
Debt Service						\$0.0132
Recreation						\$0.0000
Cumulative Fire Fund			\$0.0168	\$0.0244	\$0.0244	\$0.0155
Fire Protection District Rates						
Fr. Prot. Dist.	\$0.0412	\$0.0412				
Fr. Prot. Dist. Debt						
Fr. Prot. Dist. Cum. Fr.						
Sanitary						
Sanitary Operating						
Bond		\$0.2529			\$0.2529	
Total Gross Rate	\$2.2118	\$2.4647	\$2.2226	\$2.2095	\$2.4624	\$2.2207
Total Net Rate	\$1.5981	\$1.8497	\$1.6143	\$1.6012	\$1.8528	\$1.6109

2006 – Payable 2007

Taxing District	-				
	Prairie Creek	Prairieton	Riley	Riley Sanitary	Sugar Creek
Base Rate	\$2.1484	\$2.1484	\$2.1484	\$2.1484	\$2.1484
Township					
Township Fund	\$0.0230	\$0.0236	\$0.0224	\$0.0224	\$0.0340
Poor Relief	\$0.0053	\$0.0083	\$0.0021	\$0.0021	\$0.0380
Fire FD or District	\$0.0467				
Debt Service					
Recreation	\$0.0011	\$0.0039			\$0.0029
Cumulative Fire Fund	\$0.0166				
Fire Protection District Rates					
Fr. Prot. Dist.		\$0.1600	\$0.0884	\$0.0884	\$0.1190
Fr. Prot. Dist. Debt					
Fr. Prot. Dist. Cum. Fr.			\$0.0186	\$0.0186	
Sanitary					
Sanitary Operating					
Bond				\$0.2529	
Total Gross Rate	\$2.2411	\$2.3442	\$2.2697	\$2.5226	\$2.3433
Total Net Rate	\$1.6246	\$1.7027	\$1.6507	\$1.9023	\$1.7015

The Breakdown of a Typical Property Tax Contribution

Suppose a taxpayer occupies a residence in Terre Haute – Harrison with a tax rate of \$3.9149 and a Property Tax Replacement Credit of 23.2619%. The residence has a net taxable value of \$150,000. The breakdown of tax contributions for this taxpayer are as follows:

Tax Entity	Rate	Annual Tax Contribution	1/2 Year Contribution
State			
State Fair Board	0.0008	\$1.20	\$0.60
State Forestry Tax	0.0016	\$\$2.40	\$1.20
Total State Rate	0.0024	\$3.60	\$1.80
County			
General Fund	0.4150	\$622.50	\$311.25
Health Department	0.0389	\$58.35	\$29.18
Park Department	0.0379	\$56.85	\$28.43
Cum. Bridge Fund	0.0291	\$43.65	\$21.83
Prop. Reassessmt.	0.0166	\$\$24.90	\$12.45
Bond Fund	0.0134	\$20.10	\$10.05
Cum. Cap. Devl.	0.0171	\$25.65	\$12.83
Wel. Dept./Wel. Rel.	0.1789	\$268.35	\$134.18
Child. Psy. Res. Trt.	0.0000	\$0.00	\$0.00
Total County Rate	0.7469	\$1,120.35	\$560.18
School Corporation	n		
General Fund	0.5134	\$770.10	\$385.05
Debt Service Fund	0.1706	\$\$\$\$\$\$\$\$\$\$\$\$\$	\$127.95
Cap. Proj. Fund	0.3256	\$488.40	\$244.20
Transportation Fund	0.1162	\$174.30	\$87.15
Pre-School Sp. Ed.	0.0021	\$3.15	\$1.58
Bus Replac. Fund	0.0288	\$43.20	\$21.60
Total School Rate	1.2567	\$1,885.05	\$942.53

Tax Entity	Rate	Annual Tax Contribution	1/2 Year Contribution
Library			
General Fund	0.1125	\$168.75	\$84.38
Capital Proj. Fund	0.0000	•	•
Total Library Rate	0.1125		•
Hulman Airport			
General Aviation	0.0278	\$41.70	\$20.85
Bond and Interest	0.0000	\$0.00	\$0.00
Cum. Building Fund	0.0021	\$3.15	\$1.58
Total Airport Rate	0.0286	\$42.90	\$21.45
Base Rate	2.1484	\$3,222.60	\$1,611.30
Civil Township Rate	;		
Township Fund	0.0195	\$29.25	\$14.63
Township Poor Relief	0.0191	\$28.65	\$14.33
City, Towns, and Sp	pecial Ta	xing District R	ates
Corporation General	1.1595	\$1,739.25	\$869.63
Park Maintenance	0.1545	\$231.75	\$115.88
Fire Pension	0.0219	\$32.85	\$16.43
Police Pension	0.0406	\$60.90	\$30.45
Sanitary District Bond	0.2529	\$379.35	\$189.68
Cumulative Development	0.0269	\$40.35	\$20.18
Motor Vehicle Highway	0.0000	\$0.00	\$0.00
Cemetery	0.0265	\$39.75	\$19.88
Parking Garage	0.0000	+	•
Transit	0.0431	\$64.65	\$32.33
Total Gross Rate	3.9149	\$5,872.35	\$2,936.18
Total Net Rate	3.0042		

Vigo County Assessment

District	Improvement Residential Lot/ Land/ Improvement	Non- Residential Lot/ Land/	Total Assessment	Residential Exemptions	Non- Residential Exemptions	Total Exemptions	Net Assessment	Gross Tax	Homestead Credit	Replacement Credit	Net Tax
		All va	alues ar	re in m	hillions	of \$\$\$	\$				
Fayette	\$21.95	\$31.97	\$53.91	\$9.43	\$1.47	\$10.90	\$43.02	\$0.95	\$0.03	\$0.22	\$0.71
Fayette/N. Gos. Fire	\$56.63 \$	159.44	\$216.07	\$23.58	\$26.69	\$50.28	\$165.79	\$3.71	\$0.07	\$0.78	\$2.86
Honey Creek San.	\$339.68 \$	358.03	\$697.71	\$107.09	\$58.85	\$165.95	\$531.76	\$13.73	\$0.52	\$3.20	\$10.00
Honey Creek Town.	\$79.02 \$	105.78	\$184.79	\$31.99	\$14.96	\$46.95	\$137.84	\$3.21	\$0.11	\$0.73	\$2.37
Linton Sanitary	\$0.00 \$	137.61	\$137.61	\$0.00	\$29.77	\$29.77	\$107.84	\$2.80	\$0.00	\$0.25	\$2.55
Linton Township	\$38.35	\$44.10	\$82.46	\$16.26	\$2.52	\$18.78	\$63.67	\$1.41	\$0.05	\$0.37	\$0.99
Lost Creek Sanitary	\$67.30	\$50.20	\$117.50	\$25.92	\$16.26	\$42.18	\$75.32	\$1.86	\$0.09	\$0.45	\$1.31
Lost Creek Township	\$89.40	\$36.31	\$125.71	\$28.68	\$4.11	\$32.78	\$92.92	\$2.06	\$0.13	\$0.55	\$1.37
Nevins Township	\$56.49	\$41.09	\$97.58	\$26.21	\$4.08	\$30.29	\$67.29	\$1.50	\$0.07	\$0.40	\$1.03
Otter Creek Sanitary	\$169.10 \$	146.88	\$315.98	\$80.06	\$16.54	\$96.60	\$219.38	\$5.40	\$0.19	\$1.22	\$3.99
Otter Creek Town.	\$66.69	\$97.32	\$164.01	\$27.36	\$10.50	\$37.86	\$126.15	\$2.79	\$0.08	\$0.66	\$2.04
Pierson Township	\$39.31	\$62.65	\$101.96	\$16.29	\$2.04	\$18.32	\$83.64	\$1.86	\$0.05	\$0.46	\$1.35
Prairie Creek Town.	\$29.93	\$28.74	\$58.67	\$13.61	\$0.92	\$14.53	\$44.15	\$0.99	\$0.04	\$0.26	\$0.69

Vigo County Assessment

District	Residential Lot/ Land/ Improvement	Non- Residential Lot/ Land/	Total Assessment	Residential Exemptions	Non- Residential Exemptions	Total Exemptions	Net Assessment	Gross Tax	Homestead Credit	Replacement Credit	Net Tax
	ial d/ ent	ial d/ ant	ent	ial ns	ial ns	ns	ent	X	ad	ent	
			All value	es are in	millions	s of \$\$\$\$					
Prairieton											
Tnshp.	\$29.48	\$24.33	\$53.81	\$14.05	\$3.87	\$17.92	\$35.89	\$0.84	\$0.04	\$0.22	\$0.59
Riley Sanitary	\$24.53	\$10.37	\$34.90	\$4.01	\$4.30	\$8.32	\$26.58	\$0.67	\$0.05	\$0.16	\$0.47
Riley Township	\$104.57	\$64.56	\$169.14	\$35.06	\$17.89	\$52.95	\$116.19	\$2.64	\$0.16	\$0.71	\$1.77
Sug. Cr. Tnshp.	\$129.10	\$301.97	\$431.07	\$57.51	\$206.94	\$264.45	\$166.61	\$3.90	\$0.17	\$0.96	\$2.77
TH Harrison	\$753.49	\$1,779.30	\$2,532.79	\$393.27	\$676.30	\$1,069.57	61,463.22	\$57.28	\$1.66	\$11.30	\$44.32
TH Hny. Creek	\$14.02	\$280.83	\$294.85	\$7.85	\$74.24	\$82.08	\$212.76	\$8.26	\$0.03	\$1.67	\$6.56
TH Lost Creek	\$204.45	\$140.78	\$345.23	\$57.83	\$78.97	\$136.80	\$208.43	\$8.13	\$0.67	\$1.86	\$5.59
TH Otter Creek	\$0.00	\$1.55	\$1.55	\$0.00	\$0.28	\$0.28	\$1.28	\$0.05	\$0.00	\$0.00	\$0.05
TH Riley	\$0.07	\$7.88	\$7.96	\$0.04	\$2.06	\$2.09	\$5.86	\$0.23	\$0.00	\$0.04	\$0.19
Town of Riley	\$4.53	\$5.25	\$9.78	\$2.47	\$1.06	\$3.53	\$6.25	\$0.16	\$0.01	\$0.04	\$0.11
Seelyville Town	\$15.54	\$21.01	\$36.56	\$8.26	\$5.14	\$13.40	\$23.16	\$0.62	\$0.02	\$0.14	\$0.46
West TH	\$24.90	\$37.23	\$62.14	\$14.45	\$7.66	\$22.11	\$40.03	\$1.30	\$0.04	\$0.29	\$0.97
Vigo Cnty Sum.	\$2,358.51 \$	\$3,975.19	\$6,333.71	51,001.28	\$1,267.40	\$2,268.68	64,065.03	\$126.32	\$4.27	\$26.96	\$95.09

Sources of Local Government Revenues

Property taxes continue to be one of the primary sources of revenue for local government entities in Indiana. In Vigo County, the major property tax expenditures are, of course, County Government with a large portion being dedicated to law enforcement and welfare and the Vigo County School Corporation. Property tax reform continues to be a discussion topic as each legislative session meets. A major change that will soon be realized is the freeze on increases in property tax replacement credits. This will surely result in increases in property taxes for the property owners of Vigo County.


A major change for Vigo County over the past few years is the adoption of both the County Adjusted Gross Income Tax (CAGIT), at 0.75%, and the County Economic Development Income Tax (CEDIT), at 0.50%. One-third of the CAGIT collected is used to reduce property taxes, and CEDIT funds no longer must be used solely for economic development.

Both the Wheel Tax (which is collected with vehicle registration fees) and the CEDIT tax support road construction, maintenance, and repair. The Wheel Tax was adopted in 2000, and the proceeds have provided major road money for Vigo County and the City of Terre Haute as well as support for Riley, Seelyville, and West Terre Haute. State gasoline taxes and vehicle registration fees are used to fund the County Highway Department and the City Street Department.

Cities and towns also receive state-imposed alcohol and cigarette taxes and other state and federal funds. The Terre Haute International Airport receives approximately 95% federal, 2.5% state, and 2.5% local funding for Airport Capital Improvement projects. It also contributes to its own support through Airport Operations such as the sale of fuel, landing fees, lease rentals, sale of advertising, and restaurant operations. Other county and city entities also contribute to their own support, such as fees collected for government services and fees for recreation such as swimming and golf.

There are several city and county agencies that are not funded directly through property taxes. They include the Department of Redevelopment, the Sewage Treatment Plant, and the Sewer Billing Office. The Vigo County Tourism Bureau is funded by the hotel/motel tax. The city's bus system is funded through a combination of state, federal, and local funds. Vigo County has joined with Clay and Owen Counties to form a Solid Waste Management District. Funding for this district comes from user fees collected at county landfills.

Other city and county programs include the Alcohol and Drug program, Adult Protective Services Program, Prosecutor's Title IV-D, and the Downtown Parking Garage. These programs are funded through state grants, fines, and user fees.



Vigo County Air Pollution Control

Vigo County Air Pollution Control (VCAPC) is one of seven local agencies in Indiana. VCAPC is under contract with the Indiana Department of Environmental Management to perform IDEM's work requirements in Vigo County. VCAPC is one of three local agencies allowed to write their own air permits. They also do compliance inspections, air monitoring, asbestos inspections, complaints, variance requests for open burning and auto tampering inspections. VCAPC is funded through these inspections, 85% of the Title V funds from Vigo County, and the Vigo County General Fund. Only about 20% of the budget comes from local tax money.

Vigo County Government Employees 2007

Adult Protective Services Director Air Pollution Director Air Pollution Chief Engineer Air Pollution Engineer Area Planning Executive Director County Assessor County Auditor Building Commissioner Clerk Coroner County Court Div. 1, Vigo Superior Court Div. I Vigo Superior Court Div. II Vigo Superior Court Div. III, Vigo Circuit Court Vigo Superior Court Div. IV Vigo Superior Court Div. V Vigo Superior Court Div. VI Judge Juvenile Division Chief Adult Probation Officer Courts Computer Systems Administrator Data Processing Director (Interim) Drug Court Coordinator Group Homes Director Jail Administrator Juvenile Court Chief Probation Officer Prosecutor Chief Deputy Prosecutor Chief Public Defender Recorder Sheriff Crime Victim's Assistance - Director Soil and Water District Director Surveyor Deputy Prosecutor Title IV-D Program (2)

Jerry Hawk George Needham Robert K. Harmon Darren Woodward Jeremy Weir Deborah J. Lewis James Bramble David Reeves Patricia Mansard Roland Kohr, MD Michael H. Eldred Philip Adler David Bolk Christopher Newton Barbara L. Brugnaux Michael Lewis Paulette Stago Michael C. Ellis Dick Baumann Scott Swan Paul Southwick Sheila Priester Mike Ciolli Deborah Kesler Terry Modesitt Robert Roberts Gretchen Etling Raymond Watts Jon R. Marvel Kathy Minger Rvan Hendricks Michael P. Sheehan Kenneth E. McVey II and Robert Roberts

Vigo County Government Employees 2007

Treasurer	David Crockett
Weights and Measures Inspector	Bill Wolford
Superintendent of Highway Department	Gerald L. Lindsay
Engineer Highway Department	Jerry Netherlain
County Extension Agent	John Hancewicz
Juvenile Detention Center Executive Director	Lynn Austin
Terre Haute Convention and Tourism Director	David A. Patterson
Veteran's Assistance Center Service Officer	Karen L. Barnaby
County Maintenance Supervisor	Robert Moreland
Alcohol and Drug Director	Bernard Burns
Emergency Management Director - Civil Defense	Dr. Dorene Hojnicki
E-911 Director (Acting)	Jon R. Marvel
Human Resources Administrator	Connie Flood
Health Department Director of Operations	Joni Foulkes

County Commissioners 2007

Judy Anderson David Decker Paul Mason Commissioner Attorney: Robert Wright

County Council 2007

Darrick Scott, President Brad Anderson Mark Bird Timothy Curley Mike Morris Kathy Chalos-Miller Jim Hellmann Council Attorney: Rowdy Williams **Vigo County Health Officials 2007**

Health Officer: Enrico Garcia, MD

Board Members:

Dr. Darren Brucken, MD Chairperson Dr. Robert Burkle, MD Vice-Chairperson Dr. Ed Barksdale, DC Jeff Depasse Dr. Irving Haber, MD Dora Abel Dan Kelley

Vigo County Air Pollution Control Board 2007

Dr. Martin Thomas, Chairman Joe Mc Dowell Joni Foulkes

Pat Goodwin, Vice-Chairman Sharon Mattison Paul Mason

Ervin Buse

Vigo County Park and Recreation 2007

Superintendent: Keith Ruble Board Members:

John Daniel, President Carolyn Toops, Vice-President Burch Harlan, Secretary/Treasurer Eddie Adams John Hancewicz Don Nattkamper Sally Stokes E-911 Advisory Board 2007

Rich Dunkin, Chairman Jay Utz Greg Ewing Paul Mason Kathy Chalos-Miller Jon Marvel, Acting Director Mike Gummere Bill Mercier George Ralston Chris Effner

Vigo County Area Planning Commission 2007

Fred L. Wilson, President Steve Marrs Marie Pontius Norm Froderman Joseph Etling, Attorney Jean Hines Jeff Perry John Eisman Brent S. Spier David Decker Jim Dowers John Hanley Monte Hunt Pat Goodwin Todd Nation

Vigo County Redevelopment Commission 2007

Steve Witt, Director Mary Caye Pfister, President Gordon Bryan, Secretary Rick Jenkins Ken Williams Bob McLaughlin

and the second secon		
Fayette	Paul Allsup	Fa
Harrison	Mick Love	Ha
Honey Creek	Kara Anderson	Ho
Linton	Bionca Gambill	Lin
Lost Creek	Steve Lynch	Los
Nevins	Carl H. Gregory	Ne
Otter Creek	Warren L. Soules	Ott
Pierson	Robin J. Brown	Pie
Prairie Creek	C. Doyle Piety	Pra
Prairieton	David F. Phelps	Pra
Riley	Robert F. Flesher	Ril
Sugar Creek	Gary Couch	Su

Township Assessors 2007

Fayette Harrison Honey Creek Linton Lost Creek Nevins Otter Creek Pierson Prairie Creek Prairieton Riley Sugar Creek Paul Allsup E. Nick Peters Charles E. Beckwith Bionca Gambill Rick D. Long Carl H. Gregory Betty Eastham Robin J. Brown C. Doyle Piety David F. Phelps Robert F. Flesher James Chrisman

Town Clerk-Treasurers 2007

Town of Seelyville Town of West Terre Haute Town of Riley Tamara Caton Melody Buchanan Wanda Hylton

Board of Voter Registration 2007

Deborah Kirk

William Treadway

Township Trustees 2007

City Officials 2007

City Attorney Board of Public Works Cemetery Clerk Controller Engineer Fire / Fire Civil Human Relations Human Resources Judae Maintenance Mayor Parks Police / Police Civil Redevelopment Street Transit Waste Water Treatment Terre Haute Housing Authority Administrative Assistant to Mavor Communications Director Citv Judae Building and Zoning Inspector Inspector of Weights and Measures

Kendall Boyd Robin Drummy Lennie Snyder Chuck Hanley William Long Pat Goodwin James Utz Jeff Lorick George Henley Michael Lewis Lennie Snyder Kevin Burke Greg Ruark George Ralston Cliff Lambert Brad Miller Brad Miller Bill Goodrich Patrick Barder Marcia Jackson Peter Ciancone Chris Dailey John Akers Mark Bird

City Council Members 2007

Councilmen-at-Large:

George J. Azar, President James P. Chalos, Vice-President Cliff Lambert First District: Richard F. Dunkin Second District: Ryan Cummins Third District: Norman Loudermilk Fourth District: Todd Nation Fifth District: Shelva Warner Sixth District: Sharon Miles City Board of Public Works and Safety 2007

William D. Lower, President Robert Murray, Vice-President Jeff Perry, Secretary Danielle Merkel Thomas O. Roberts

Sanitary Board Commissioners 2007

L. E. Frazier, President Steven Witt, Vice-President Patrick Goodwin, P.E., Secretary Bill Goodrich Attorney: Lou Britton

Human Relations Commission 2007

Jeff Lorick, Interim Director Susan Mardis Andrea Gardner Jason Shingleton Santhana Naidu Commission Attorney: Richard Shagley, II

City Redevelopment Commission 2007

Cliff Lambert, Executive Director David Heath, President Brian Conley, Vice-President Jim Nichols, Secretary Troy Helman Wendy Bennett Kendall Boyd, Attorney

City Park Board Commissioners 2007

Richard Shagley III Nancy Cummins John Wright Glen Goddard

Terre Haute Economic Development Corporation 2007

Steve Witt, Director

Executive Committee:

Tom Dinkel, Chairman	Jeff Pittman
Mark Fuson, Chairman-Elect	Brian Miller
Rick Jenkins, Vice-Chairman	Rick Burger
Greg Gibson, Secretary/Treasurer	David Decker
Paul Thrift	Mayor Kevin Burke

Terre Haute International Airport Employees 2007

Director (January – June)
Interim Directors (July – August)
Director (September – December)
Comptroller
Facilities Maintenance Manager
Project Manager
Public Safety Supervisor
Attorney

Dennis Dunbar Ed Price, John Van Etten Tom Long Deborah Kearschner Ed Price Georgia Douglas Thomas Dunbar Mike Sacopulos

Airport Authority Board of Directors 2007

John Van Etten, President (except while serving as Interim Director) Darryl Huyett, Vice President Jerry L. Davis, Secretary Mose Kassis, Treasurer Ron Danielson Mike Short

Vigo County School Corporation Employees 2007

School Attorney Superintendent **Deputy Superintendent Executive Director Secondary Education Executive Director Elementary Education** Chief Financial Officer Human Resources Director Technology Director Coordinators: Math, Science, ISTEP English, Lang. Arts, ESL, Media Instruction Staff Development, Soc. St., P.E. Student Services Title I Director Facility Support and Transportation Director, Career Technology and Adult Ed. Supervisor Adult Education Chairperson Health and Nursing Services Food Service Supervisor Deputy Treasurer Supervisor Maintenance AS 400 Systems Manager Network Manager Purchasing Manager **Risk Manager** Employee Benefits Manager Safety and Security

Fred Bauer Daniel Tanoos Dr. Karen Goeller C. Mytron Lisby Camilla Correll Donna Wilson John Orr William Bruce

Rex Ireland and Gail Artis Scott Moore Holly Pies Ray Azar Cinda Tavlor David Danner Doug Dillion John Newport Pam Cox Donna Mahan Bob Karr John Loving Doug Macklem Kerry Hampton Jay Etling Brendan Kearns Jennifer Bowling Franklin Fennell

Vigo County School Corporation Board of Trustees 2007

Jackie Lower, President Mel Burks Paul Lockhart Guille Cox Joe Minnis Gene Shike Alpa Patel

Vigo County Library Employees 2007

Position

Director Administrative Coordinator **Community Services Coordinator** Lending Services Coordinator Reference Services Coordinator Youth Services Coordinator Branch Manager – North Branch Manager - South Branch Manager – East Branch Manager – West Life Long Learning Center Archives Librarian Administrative Assistant Business Office Manager Maintenance Supervisor Systems Librarian

Employee

Nancy Dowell Libby Walker Chris Schellenberg Jeff Trinkle Kris Ligget June Dunbar Pam Weber Suzanne Van Reed Jeanette Bouchie Raina Konazeski Susan Jakaitis Jim Gilson Linda Hardin Merrillyn Smith Sam Nevill Kerri England

Vigo County Public Library Board 2007

Patricia J. Minnis, President John Apgar, Vice-President Henry J. Metzger, Secretary Martha A. Jordan William R. Bruce Rose Dixon Guille Cox, Legal Council

Board of Cemetery Regents 2007

Kathlyn Dinkel Andy Atelski Jerry Einstandig Don Nattkemper

Group Homes Advisory Committee 2007

Bob Heaton Carolyn Roberts Paul J. Kelly II Judy Anderson

Vigo County Building Inspection Advisory Board 2007

Rick Jenkins Keith McMonagle Bill Livvix Joel Waldbieser

Fred Wilson

Conservancy Districts 2007

Busseron Greenfield Bayou Honey Creek-Vigo Prairie Creek-Vigo Don Wells Alan Hodges Rick Jenkins Fred Wilson

Fire Protection Districts 2007

Honey Creek Lost Creek New Goshen Prairieton Riley Sugar Creek Sandcut Volunteer Joseph Shackelford Tamara Caton Tony Macak, Clerk-Treasurer Larry Sample Jeff Fisher, Treasurer Carol Holbert, Treasurer Robert Salmon

Vigo-Clay-Owen Solid Waste District 2007

Janet Reed

Honey Creek Ditch & Dyke 2007

Dave Voges

TAXPAYERS ASSOCIATION OF VIGO COUNTY 2007 MEMBERSHIP ROSTER

Affordable Digital Hearing / Sonotone American Tile & Sales Co., Inc. Ampacet Corporation **Apartment Owners & Managers** Association Atterson Tire Co., Inc. **B & A Electric Baesler's Market Barksdale Chiropractic Clinic** Bemis Company **BMG Columbia House Brattain Law Offices** Bob Levy and Kathy Alexander **Burch Harlan** Burch Harlan Co. C H Garmong & Son, Inc. CSN C T Ventures C-21 Advantage Callahan-DeBaun Funeral Home Carolyn Toops CAVU Ops, Inc. CDI, Inc. Charles Banks **Cintas Corporation** Cliff Lambert **Coldwell & Company** Cox/Zwerner/Gambill/Sullivan, LLP Crapo Insurance Agency

Crown Electric Inc. Dale and Arlene Luchsinger David K. Herner **Digital Audio Disc Corporation Dillion Real Estate** Distributors Terminal Don Garvin Dorsett Mitsubishi **Duke Bennett** Duke Energy Earl C. Rodgers & Associates, Inc. **Evergreen Storage Ferguson's Tax Service** Fifth Third Bank First Financial Bank Forrest Sherer, Inc. Fox Canteen, Inc. Fred Wilson Fuson Pontiac Buick Cadillac & **GMC Trucks** Golf Headquarters of Terre Haute Gordon and Ruth Pleus Gordon L. Bryan Hannum, Wagle, & Cline Engineering Home Builders Association Hulman & Company Hy-Grade Insulation & Drywall Supply Inc. Indiana Wholesalers of Terre Haute

TAXPAYERS ASSOCIATION OF VIGO COUNTY 2007 MEMBERSHIP ROSTER

Industrial Supply Ivy Hill Packaging **J R Scripts** J. G. Huber & Associates Jack Ross James Wiesneth Law Office Jiffy Mini-Marts, Inc. Joe Minnis John A. Templeton Jones & Sons, Inc. Kemper CPA Group, LLC Kirkham Hardwoods, Inc. L & L Drywall Laura and David Tucker Lee Company Love Financial Services Marian Ramsey-Ford Mic's Pics Photo & Digital Solutions Morris Trucking Corporation Newlin-Johnson Co., Inc. North Acres Development Co. **Novelis Corporation** Numerical Concepts **Old National Bank Overhead Door Company** Paitson Bros. Ace Hardware Co. Patrick McLaughlin Pfister & Company, Inc.

Pfizer, Inc. Prox Company, Inc. Pruett Manufacturing, Inc. R. E. Anderson & Associates R. K. Long Construction Ragle & Co., Inc. **RBW Logistics Co., Inc. Republic Services of Indiana Richard Whitworth Rick Jenkins Construction** Robert Culver Sackrider & Company, Inc. Saratoga Restaurant & Lounge Sign Express Spence/Banks Inc. Sunrise Maintenance Sycamore Engineering, Inc. Tabco Business Forms Inc. Target Marketing Tax Masters **Templeton Coal Company Terre Haute Bowling Center** Terre Haute Chamber of Commerce **Terre Haute Realty Corporation Terre Haute Regional Hospital Terre Haute Savings Bank** Terrell & Mardis, P.C. CPA's The Great American Carpet Store

TAXPAYERS ASSOCIATION OF VIGO COUNTY 2007 MEMBERSHIP ROSTER

Thiemann Office Products Thompson Thrift Development Thompson's Honda, Toyota, & Motorsports Trans-Care, Inc. Turk Roman Turner Travel Union Hospital Vigo County Farm Bureau Vigo Dodge Vigo Landscaping, Inc. Wabash Valley Asphalt Co, Inc Washington Ave. Building Corp. Wilbert Vault Co. Wilkinson, Goeller, Modesitt, Wilkinson & Drummy, LLP Williams & Associates Woodco Walls Inc. Wright, Shagley, & Lowery Zimmerly Development, Inc.

	INDEX O	F NAMES	
Α		Brown, Robin J.	79
Abel, Dora	77	Bruce, William	83 84
Adams, Eddie	77	Brucken Md, Dr. Darren	77
Adler, Philip	75	Brugnaux, Barbara L.	75
Akers, John	80	Bryan, Gordon	78
Allsup, Paul	79	Buchanan, Melody	79
Ames, Marla	1	Burger, Rick	82
Anderson, Brad	76	Burke, Kevin	80 82
Anderson, Judy	76 85	Burkle Md, Dr. Robert	77
Anderson, Kara	79	Burks, Mel	83
Apgar, John	84	Burns, Bernard	76
Artis, Gail	83	Buse, Ervin	77
Atelski, Andy	84	С	
Austin, Lynn	76	Caton, Tamara	79 85
Azar, George J.	80	Chalos, James P.	80
Azar, Ray	83	Chrisman, James	79
В		Ciancone, Peter	80
Barder, Patrick	80	Ciolli, Mike	75
Barksdale DC, Dr. Ed	77	Clements, Susan	Foreword
Barnaby, Karen L.	76	Conley, Brian	81
Barrett, Vicki	1	Correll, Camilla	83
Bauer, Brian	1	Couch, Gary	79
Bauer, Fred	83	Cox, Guille	83 84
Baumann, Dick	75	Cox, Pam	83
Beckwith, Charles E.	79	Crockett, David	76
Bennett, Wendy	81	Cummins, Nancy	82
Bird, Mark	76 80	Cummins, Ryan	80
Bolk, David	75	Curley, Timothy	76
Bouchie, Jeanette	84	D	
Bowling, Jennifer	83	Dailey, Chris	80
Boyd, Kendall	80 81	Daniel, John	77
Braden, Rick	1	Danielson, Ron	82
Bramble, James	75	Danner, David	83
Britton, Lou	1 81	Davis, Jerry	82

	INDEX O		
Decker, David	76 78	Froderman, Norm	78
Depasse, Jeff	77	Fuson, Mark	82
Dillion, Doug	83	G	
Dinkel, Kathlyn	84	Gambill, Bionca	79
Dinkel, Tom	82	Garcia MD, Enrico	77
Dixon, Rose	84	Gardner, Andrea	81
Douglas, Bart	1	Gibson, Greg	82
Douglas, Georgia	82	Gilson, Jim	84
Dowell, Nancy	84	Goddard, Glen	82
Dowers, Jim	78	Goeller, Dr. Karen	83
Drummy, Robin	80	Goodrich, Bill	80 81
Dunbar, Dennis	82	Goodwin, Pat	77 78 80 81
Dunbar, June	84	Gordon, Cindy	1
Dunbar, Thomas	82	Gregory, Carl H.	79
Dunkin, Rich	78 80	Gummere, Mike	78
E		Н	
Eastham, Betty	79	Haber MD, Dr. Irving	77
Effmer, Chris	78	Hampton, Kerry	83
Einstandig, Jerry	84	Hancewicz, John	76 77
Eisman, John	78	Hanley, Chuck	80
Eldred, Michael H.	75	Hanley, John	78
Ellis, Michael C.	75	Hannum, David	1
England, Kerri	84	Hardin, Linda	84
Ennen, Mary	1	Harlan, Burch	77
Etling, Gretchen	75	Harmon, Robert K	75
Etling, Jay	83	Hawk, Jerry	75
Etling, Joseph	78	Heath, David	81
Evans, Peggy	1	Heaton, Bob	85
Ewing, Greg	78	Hellmann, Jim	76
F		Helman, Troy	81
Fennell, Franklin	83	Hendricks, Ryan	75
Fisher, Jeff	85	Hilderbrand, John	1
Flesher, Robert F.	79	Hines, Jean	78
Flood, Connie	76	Hobson, Amy	1
Foulkes, Joni	76 77	Hodges, Alan	85
Frazier, L. E.	81	Hojnicki, Dr. Dorene	76

	INDEX O	FNAMES	
Holbert, Carol	85	Long, William	80
Hunt, Monte	78	Lorick, Jeff	80 81
Huyett, Darryl	82	Loudermilk, Norman	80
Hylton, Wanda	79	Love, Mick	79
I		Loving, John	83
Ireland, Don	1	Lower, Jackie	83
Ireland, Rex	83	Lower, William D.	81
J		Lynch, Steve	79
Jackson, Marcia	80	Μ	
Jakaitis, Susan	84	Macak, Tony	85
Jenkins, Rick	1 78 82 85	Macklem, Doug	83
Jordan, Martha	84	Mahan, Donna	83
Κ		Mansard, Patricia	75
Karr, Bob	83	Mardis, Susan	81
Kassis, Mose	82	Marrs, Steve	78
Kearns, Brendan	83	Marvel, Jon R.	75 76 78
Kearschner, Deborah	82	Mason, Paul	76 77 78
Kelley, Dan	77	Mattison, Sharon	77
Kelly II, Paul J.	85	McDowell, Joe	77
Kesler, Deborah	75	McGlone, Eric	1
Kirk, Deborah	79	McLaughlin, Bob	78
Kohr MD, Roland	75	McMonagle, Keith	85
Konazeski, Raina	84	McVey II, Kenneth E.	75
L		Mercier, Bill	78
Lambert, Cliff	80 81	Merkel, Danielle	81
Lewis, Deborah J.	75	Metzger, Henry J.	84
Lewis, Michael	75 80	Miles, Sharon	80
Ligget, Kris	84	Miller, Brad	80
Lindsay, Gerald L.	76	Miller, Brian	82
Lisby, C. Mytron	83	Miller-Chalos, Kathy	76 78
Livvix, Bill	85	Minger, Kathy	75
Lockhart, Paul	83	Minnis, Joe	83
Long, Rick D.	79	Minnis, Patricia J.	84
Long, Tom	82	Moore, Scott	83

Moreland, Robert76Roberts, Carolyn85Morris, Mike1 76Roberts, Robert75Murray Robert81Roberts, Robert75Murray Robert81Ruark, Greg80NRuble, Keith77Naidu, Santhana81SNation, Todd78 80Sacopulos, Mike82Nattkamper, Don77 84Salmon, Robert85Needham, George75Sample, Larry85Netherlain, Jerry76Schellenberg, Chris84Nevvill, Sam84Scott, Darrick76Newport, John83Scott, Gregg1Newton, Christopher75Shackelford, Joseph85Nichols, Jim81Shagley II, Richard81Orr, John83Shingleton, Jason81Patel, Alpa83Shingleton, Jason81Patterson, David A.76Short, Mike82Perry, Jeff78 81Smith, Merrillyn84Peters, E. Nick79Snyder, Lennie80Pfister, Mary Caye78Soules, Warren L.79Phelps, David F.79Southwick, Paul75Pies, Holly83Spier, Brent S.78		INDEX O	FNAMES	
Murray Robert81Roberts, Thomas O.81Murray Robert81Ruark, Greg80NRuark, Greg80Nation, Todd7880Nation, Todd7880Nattkamper, Don7784Needham, George75Sample, LarryNetherlain, Jerry76Schellenberg, ChrisNewill, Sam84Scott, Darrick76Newport, John83Scott, Gregg1Newton, Christopher75Shackelford, JosephNichols, Jim81Shagley II, RichardO05Shike, GeneOrr, John83Sheehan, Michael P.P5Shike, GenePatel, Alpa83Shingleton, JasonPatterson, David A.76Short, MikePerry, Jeff78 81Smith, MerrillynPhelps, David F.79Southwick, PaulPhelps, David F.79Southwick, PaulPhelps, David F.79Southwick, Paul	Moreland, Robert		-	
NRuark, Greg80NRuble, Keith77Naidu, Santhana81SNation, Todd78 80Sacopulos, MikeNattkamper, Don77 84Salmon, RobertNeedham, George75Sample, LarryNetherlain, Jerry76Schellenberg, ChrisNewill, Sam84Scott, DarrickNewoport, John83Scott, GreggNewton, Christopher75Shackelford, JosephNichols, Jim81Shagley III, RichardOShagley III, Richard82Orr, John83Sheehan, Michael P.PShike, Gene83Patel, Alpa83Shingleton, JasonPatterson, David A.76Short, MikePerry, Jeff78 81Smith, MerrillynPhelps, David F.79Southwick, PaulPhelps, David F.79Southwick, Paul	Morris, Mike	1 76	-	
NRuble, Keith77Naidu, Santhana81SNation, Todd78 80Nation, Todd78 80Nattkamper, Don77 84Needham, George75Netherlain, Jerry76Netherlain, Jerry76Newill, Sam84Newoport, John83Newton, Christopher75Nichols, Jim81OShagley II, RichardOrr, John83Patel, Alpa83Patel, Alpa83Patterson, David A.76Perry, Jeff78 81Prister, Mary Caye78Phelps, David F.79Southwick, Paul75	Murray Robert	81		
Naidu, Santhana81 S Nation, Todd78 80Sacopulos, Mike82Nattkamper, Don77 84Salmon, Robert85Needham, George75Sample, Larry85Netherlain, Jerry76Schellenberg, Chris84Nevill, Sam84Scott, Darrick76Newport, John83Scott, Gregg1Newton, Christopher75Shackelford, Joseph85Nichols, Jim81Shagley II, Richard81O0Sheehan, Michael P.75P5Shike, Gene83Patel, Alpa83Shingleton, Jason81Patterson, David A.76Short, Mike82Perry, Jeff78 81Smith, Merrillyn84Peters, E. Nick79Soules, Warren L.79Phelps, David F.79Southwick, Paul75				80
Nation, Todd78 80Sacopulos, Mike82Nation, Todd77 84Salmon, Robert85Needham, George75Sample, Larry85Netherlain, Jerry76Schellenberg, Chris84Nevill, Sam84Scott, Darrick76Newport, John83Scott, Gregg1Newton, Christopher75Shackelford, Joseph85Nichols, Jim81Shagley II, Richard81OShagley III, Richard82Orr, John83Sheehan, Michael P.75PShike, Gene83Patel, Alpa83Shingleton, Jason81Patterson, David A.76Short, Mike82Perry, Jeff78 81Smith, Merrillyn84Peters, E. Nick79Snyder, Lennie80Pfister, Mary Caye78Southwick, Paul75	Ν		-	77
Nattkamper, Don77 84Salmon, Robert85Needham, George75Sample, Larry85Netherlain, Jerry76Schellenberg, Chris84Nevill, Sam84Scott, Darrick76Newport, John83Scott, Gregg1Newton, Christopher75Shackelford, Joseph85Nichols, Jim81Shagley II, Richard81OShagley III, Richard82Orr, John83Sheehan, Michael P.75PShingleton, Jason81Patel, Alpa83Shingleton, Jason81Patterson, David A.76Short, Mike82Perry, Jeff78 81Smith, Merrillyn84Peters, E. Nick79Snyder, Lennie80Pfister, Mary Caye78Soules, Warren L.79Phelps, David F.79Southwick, Paul75	Naidu, Santhana	81	S	
Needham, George75Sample, Larry85Netherlain, Jerry76Schellenberg, Chris84Nevill, Sam84Scott, Darrick76Newport, John83Scott, Gregg1Newton, Christopher75Shackelford, Joseph85Nichols, Jim81Shagley II, Richard81OShagley III, Richard82Orr, John83Sheehan, Michael P.75PShike, Gene83Patel, Alpa83Shingleton, Jason81Patterson, David A.76Short, Mike82Perry, Jeff78 81Smith, Merrillyn84Peters, E. Nick79Snyder, Lennie80Pfister, Mary Caye78Soutes, Warren L.79Phelps, David F.79Southwick, Paul75	Nation, Todd		-	82
Netherlain, Jerry76Schellenberg, Chris84Nevill, Sam84Scott, Darrick76Newport, John83Scott, Gregg1Newton, Christopher75Shackelford, Joseph85Nichols, Jim81Shagley II, Richard81OShagley III, Richard82Orr, John83Sheehan, Michael P.75PShike, Gene83Patel, Alpa83Shingleton, Jason81Patterson, David A.76Short, Mike82Perry, Jeff78 81Smith, Merrillyn84Peters, E. Nick79Snyder, Lennie80Pfister, Mary Caye78Soules, Warren L.79Phelps, David F.79Southwick, Paul75	Nattkamper, Don	77 84	Salmon, Robert	85
Nevill, Sam84Scott, Darrick76Newport, John83Scott, Gregg1Newton, Christopher75Shackelford, Joseph85Nichols, Jim81Shagley II, Richard81OShagley III, Richard82Orr, John83Sheehan, Michael P.75PShike, Gene83Patel, Alpa83Shingleton, Jason81Patterson, David A.76Short, Mike82Perry, Jeff78 81Smith, Merrillyn84Peters, E. Nick79Snyder, Lennie80Pfister, Mary Caye78Soules, Warren L.79Phelps, David F.79Southwick, Paul75	Needham, George			85
Newport, John83Scott, Gregg1Newton, Christopher75Shackelford, Joseph85Nichols, Jim81Shagley II, Richard81OShagley III, Richard82Orr, John83Sheehan, Michael P.75PShike, Gene83Patel, Alpa83Shingleton, Jason81Patterson, David A.76Short, Mike82Perry, Jeff78 81Smith, Merrillyn84Peters, E. Nick79Snyder, Lennie80Pfister, Mary Caye78Soules, Warren L.79Phelps, David F.79Southwick, Paul75		76	0	-
Newton, Christopher75Shackelford, Joseph85Nichols, Jim81Shagley II, Richard81OShagley III, Richard82Orr, John83Sheehan, Michael P.75PShike, Gene83Patel, Alpa83Shingleton, Jason81Patterson, David A.76Short, Mike82Perry, Jeff78 81Smith, Merrillyn84Peters, E. Nick79Snyder, Lennie80Pfister, Mary Caye78Soules, Warren L.79Phelps, David F.79Southwick, Paul75		•		-
Nichols, Jim81Shagley II, Richard81OShagley II, Richard81OShagley III, Richard82Orr, John83Sheehan, Michael P.75PShike, Gene83Patel, Alpa83Shingleton, Jason81Patterson, David A.76Short, Mike82Perry, Jeff78 81Smith, Merrillyn84Peters, E. Nick79Snyder, Lennie80Pfister, Mary Caye78Soules, Warren L.79Phelps, David F.79Southwick, Paul75	• •			
OShagley III, Richard82Orr, John83Sheehan, Michael P.75PShike, Gene83Patel, Alpa83Shingleton, Jason81Patterson, David A.76Short, Mike82Perry, Jeff78 81Smith, Merrillyn84Peters, E. Nick79Snyder, Lennie80Pfister, Mary Caye78Soules, Warren L.79Phelps, David F.79Southwick, Paul75	· · ·			
Orr, John83Sheehan, Michael P.75PShike, Gene83Patel, Alpa83Shingleton, Jason81Patterson, David A.76Short, Mike82Perry, Jeff78 81Smith, Merrillyn84Peters, E. Nick79Snyder, Lennie80Pfister, Mary Caye78Soules, Warren L.79Phelps, David F.79Southwick, Paul75		81	- ·	
PShike, Gene83Patel, Alpa83Shingleton, Jason81Patterson, David A.76Short, Mike82Perry, Jeff78 81Smith, Merrillyn84Peters, E. Nick79Snyder, Lennie80Pfister, Mary Caye78Soules, Warren L.79Phelps, David F.79Southwick, Paul75	-		- ·	-
Patel, Alpa83Shingleton, Jason81Patterson, David A.76Short, Mike82Perry, Jeff78 81Smith, Merrillyn84Peters, E. Nick79Snyder, Lennie80Pfister, Mary Caye78Soules, Warren L.79Phelps, David F.79Southwick, Paul75		83		
Patterson, David A.76Short, Mike82Perry, Jeff78 81Smith, Merrillyn84Peters, E. Nick79Snyder, Lennie80Pfister, Mary Caye78Soules, Warren L.79Phelps, David F.79Southwick, Paul75	-			
Perry, Jeff78 81Smith, Merrillyn84Peters, E. Nick79Snyder, Lennie80Pfister, Mary Caye78Soules, Warren L.79Phelps, David F.79Southwick, Paul75	•		U	
Peters, E. Nick79Snyder, Lennie80Pfister, Mary Caye78Soules, Warren L.79Phelps, David F.79Southwick, Paul75		-	-	-
Pfister, Mary Caye78Soules, Warren L.79Phelps, David F.79Southwick, Paul75	-			
Phelps, David F. 79 Southwick, Paul 75				
Pies, Holly 83 Spier, Brent S. 78			,	
Piety, C. Doyle79Stagg, Paulette75			001	
Pittman, Jeff 82 Stokes, Sally 77	-		-	
Pontius, Marie 78 Swan, Scott 75			-	75
Price, Ed 82 T		-	-	
Priester, Sheila 75 Tanoos, Daniel 83		75		
Q R Taylor, Cinda 83	•			83
Ralston, George 78 80 Templeton, Tom 1		78 80	•	1
Ragle, John1Thiemann, Paul1	-	-		-
Reed, Janet 85 Thomas, Dr. Martin 77	-		-	
Reeves, David 75 Thompson, Robert 1	,			-
Ridens, BernardForewordThrift, Paul82	Ridens, Bernard	Foreword	Thrift, Paul	82

	INDEX O	F NAMES	
Toops, Carolyn	1 77	Weber, Pam	84
Treadway, William	79	Weir, Jeremy	75
Trinkle, Jeff	84	Wells, Don	85
U		Williams, Ken	78
Utz, James	80	Williams, Rowdy	76
Utz, Jay	78	Wilson, Donna	83
V		Wilson, Fred	78 85
Van Etten, John	82	Witt, Steve	78 81 82
Van Reed, Suzanne	84	Wolford, Bill	76
Voges, Dave	85	Woodason, Tom	1
W		Woodward, Darren	75
Waldbieser, Joel	85	Wright, John	82
Walker, Libby	84	Wright, Robert L.	76
Warner, Shelva	80	XYZ	
Watts, Raymond	75	Zimmerly, Mark	1
		l	

Taxpayers Association of Vigo CountyMembership Application7 S Meadows Shopping Center Terre Haute, IN 47803
Application for: Individual Membership Corporate Membershi
Name of Applicant (Company)
Local Mailing Address
City State Zip
Owner of Company Type of Company (Brief Description)
Primary Contact Name Title
Phone Fax
E-Mail
Optional: Total Annual Property Taxes Paid Last Year
Signature
Date