Bible Memory

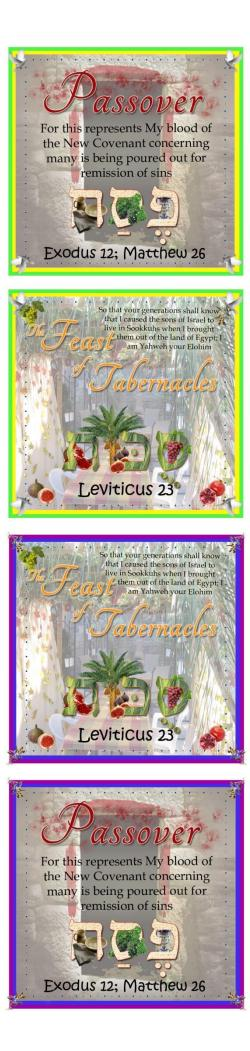
Instructions

- Print out bible picture cards and backings.
- Cut out the cards and backing with a pair of scissors
- Glue Bible Memory Backing to back of card

Optional for longer lasting cards: Laminate or print out on card stock

How to Play

- **Objective:** Find the bible cards that look the same.
- Start the game by turning the cards over so the bible pictures can't be seen.
- Now spread the cards out on the table and mix them all up.
- Decide who will go first.
- The first player turns over two cards.
- If the bible story on the two cards match, the player wins the cards and creates a pile to the side. The player takes another turn and chooses another two cards. If the cards do not match, it is the second player's turn.
- The game is over when there are no more cards on the table.
- The winner is the one with the most pairs of cards.
- **Hint:** Try to remember what bible story pictures you saw, so you can find the matching faster!

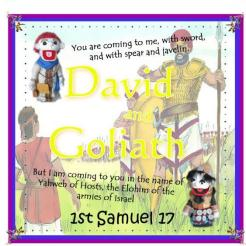



On the fifteenth day of this month is the Feast of Unleavend Bread to Yahweh You shall eat unleavened things seven days The Jeast 9 Unleavened Leviticus 23 Maah's You shall take to yourself from every clean animal by sevens, male and female, and from the animal that is not clean by two, male and female Genesis 6-9 Joah's You shall take to yourself from every clean animal by sevens, male and female, and from the animal that is not clean by two, male and female Genesis 6-9 On the fifteenth day of this month is the Feast of Unleavend Bread to Yahweh You shall eat unleavened things seven days east Inleavened read Leviticus 23











The Last Great Day I saw a Great White Throne, and the One sitting on it, from whose face the earth and the heaven fled Leviticus 23





