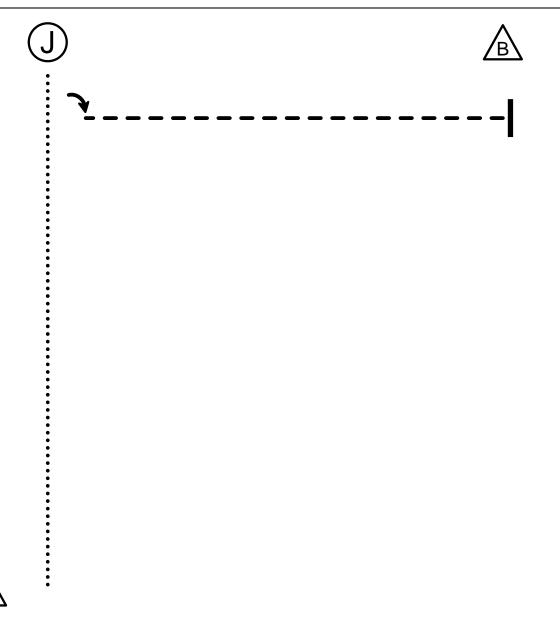
Class

#11 Tiny Tot Showmanship

Show: DW Productions Oct 7-9 S...

Dates: 10/7/22 - 10/9/22



Be ready at A

1. Walk from A to judge
2. Stop and set up for inspection
3. When dismissed, turn 90°
4. Trot away from judge
5. Stop at B

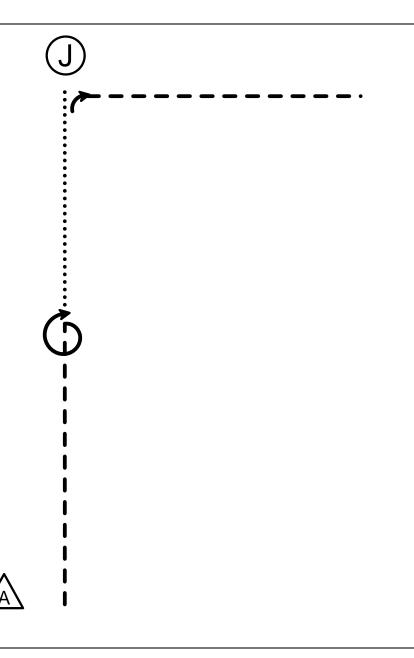
Follow the instructions of your ring steward Generated by Equiscribe Live Entry

Class

#12 Pony Showmanship 56"

Show: DW Productions Oct 7-9 S...

Dates: 10/7/22 - 10/9/22



Be ready at B

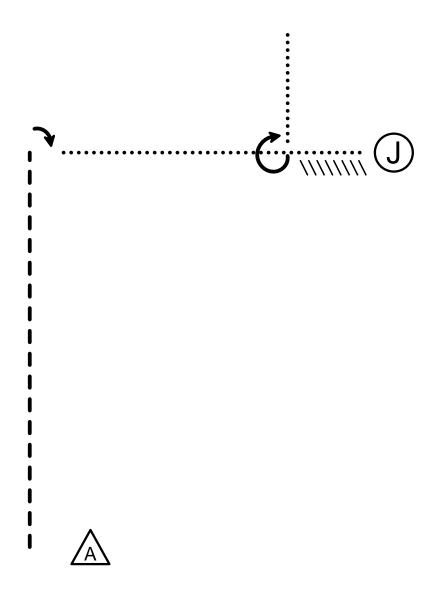
- Trot half way to the Judge
 Perform a 360° turn
 Walk to the Judge, stop and set up for inspection
 When dismissed perform a 90° turn and trot to the line up or follow the instructions of your ring stew

Follow the instructions of your ring steward

#13 W/T Jr. Showmanship #14 W/T Sr. Showmanship

Show: DW Productions Oct 7-9 S...

Dates: 10/7/22 - 10/9/22



Be ready at A

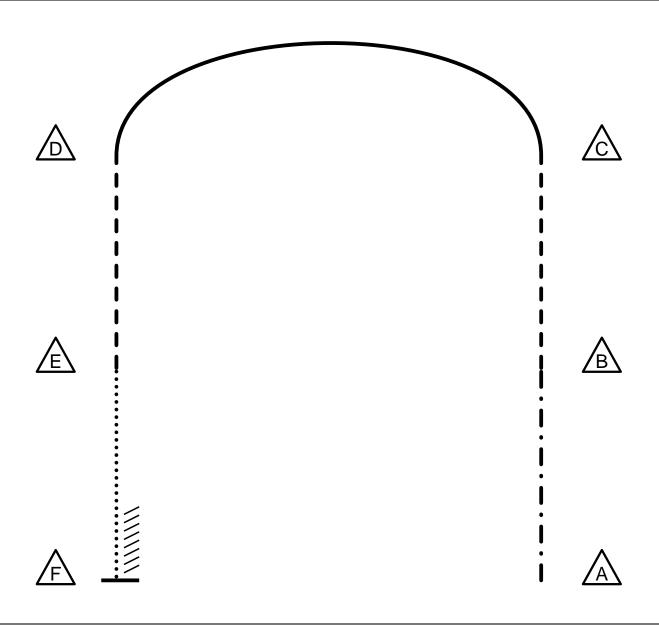
- 1. Trot toward judge as shown
 2. Stop and perform a 90° turn
 3. Walk to judge set up for inspection
 4. When dismissed, back one horse length
 5. Perform a 270° turn
 6. Exit at a walk

#19 Pony Hunt Seat Equitation

Equitation

Show: DW Productions Oct 7-9 S...

Dates: 10/7/22 - 10/9/22



Be ready at A

1. Sitting trot from A to B
2. Right diagonal posting trot from B to C
3. Left lead from C to D
4. Left diagonal trot from D to E
5. Walk from E to F
6. Stop at F and back approximately one horse length

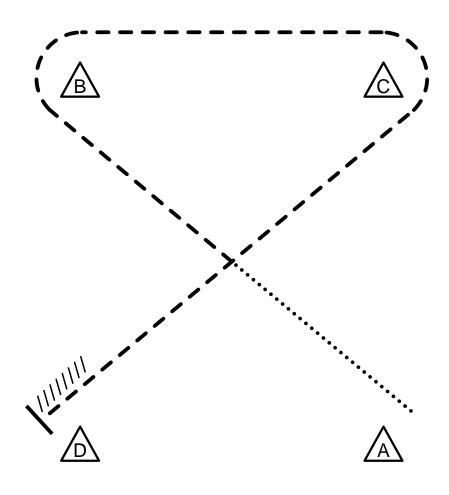
Follow the instructions of your ring steward Generated by Equiscribe Live Entry

<u>Classes</u>

#20 W/T Jr. English Equitation #21 W/T Sr. English Equitation

Show: DW Productions Oct 7-9 S...

Dates: 10/7/22 - 10/9/22



Be ready at A

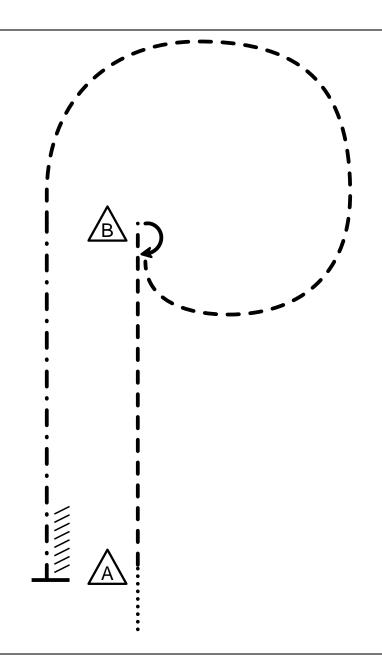
1. Walk halfway to B
2. Posting trot on the left diagonal to B
3. Sitting trot to C
4. Posting trot on the right diagonal to D
5. Halt at D and back approximately one horse length

Exit at a sitting trot

#24 W/T Jr. Western Horsemanship #25 W/T Sr. Western Horsemanship

Show: DW Productions Oct 7-9 S...

Dates: 10/7/22 - 10/9/22



Be ready before at A

- 1. Walk to A

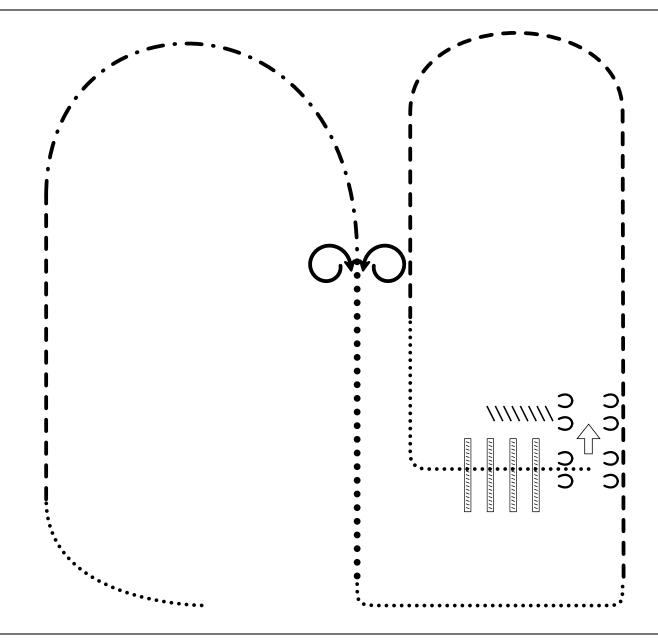
- 2. Jog to B
 3. Turn 180° right
 4. Jog back around to B
 5. Extend the jog from B to A
 6. Stop at A and back approximately one horse length

Follow the instructions of your ring steward Generated by Equiscribe Live Entry

Ranch Riding

Show: DW Productions Oct 7-9 S...

Dates: 10/7/22 - 10/9/22



- Walk
 Trot
 Extended trot, stop
 360° each way, either way first
 Extended walk
- 6. Walk
- 7. Trot

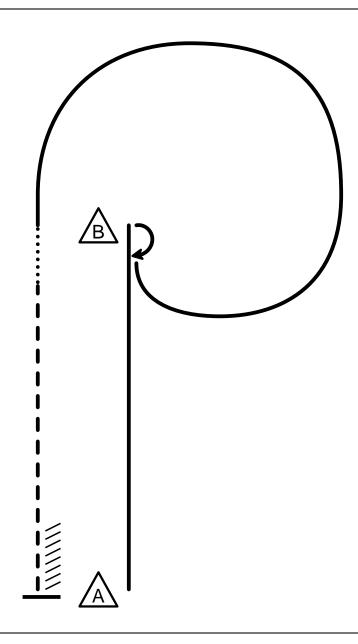
- 8. Walk 9. Walk poles 10. Sidepass left 11. Back

#27 Pony Western Horsemanship

Horsemanship

Show: DW Productions Oct 7-9 S...

Dates: 10/7/22 - 10/9/22



Be ready at A

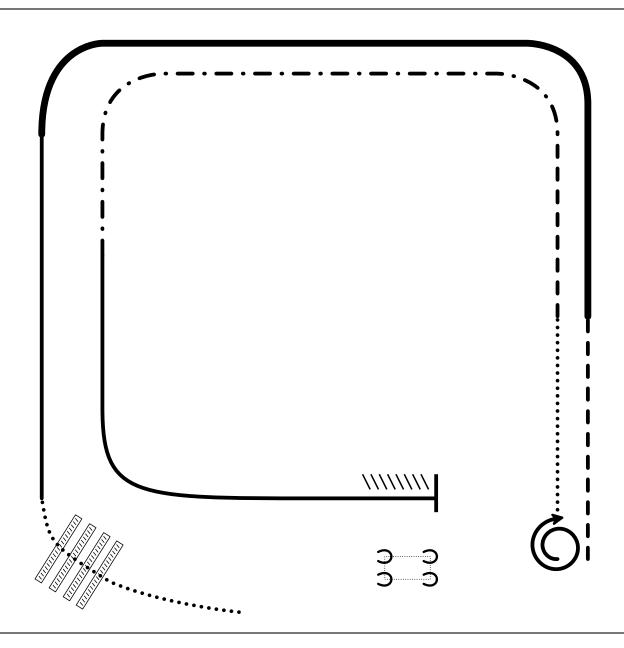
1. Lope on the right lead to B
2. Turn 180° right
3. Lope on the left lead around to B
4. Break to walk, walk approximately 10 feet
5. Jog to A
6. Stop at A and back one horse length

Follow the instructions of your ring steward Generated by Equiscribe Live Entry

Ranch Riding

Show: DW Productions Oct 7-9 S...

Dates: 10/7/22 - 10/9/22



- Walk
 Walk over logs
 Lope right lead
 Extended lope (right lead)
- 5. Trot 6. Stop, 1 1/2 turns right 7. Walk

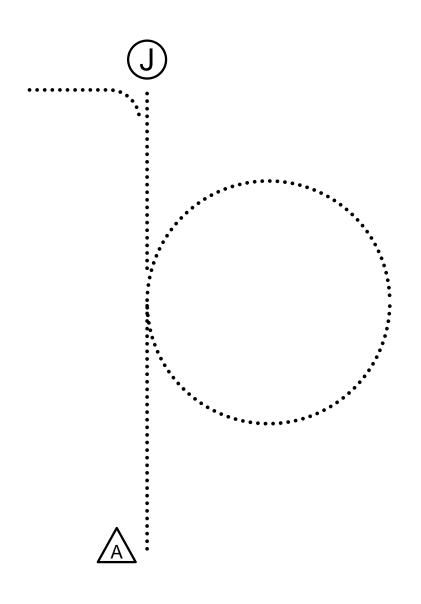
- 9. Extended trot 10. Lope left lead 11. Stop and back 12. Side pass right

Class

#39 Tiny Tot Showmanship

Show: DW Productions Oct 7-9 S...

Dates: 10/7/22 - 10/9/22



Be ready at start cone

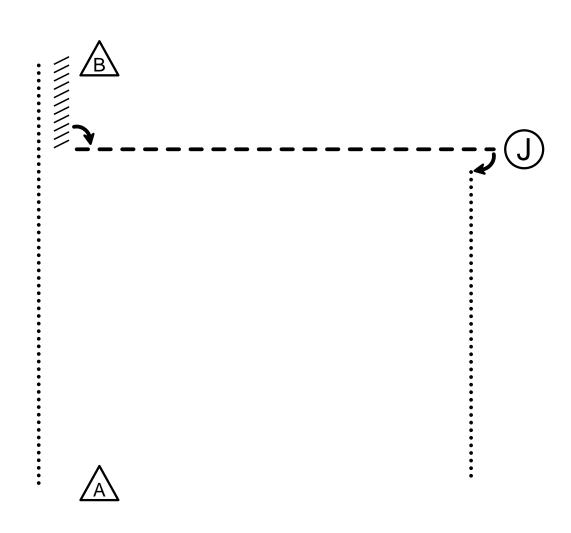
1. Walk
2. Circle right
3. At completion of circle, walk to judge
4. Set up for inspection
5. When dismissed exit at a walk

Show: DW Productions Oct 7-9 S...

Dates: 10/7/22 - 10/9/22

Classes

#40 Pony Showmanship 56" #41 Op PeeWee Showmanship #47 W/T Jr. Showmanship #48 W/T Sr. Showmanship



Begin at A

- 1. Walk to B and stop
 2. Back until even with judge
 3. Perform 90° turn
 4. and trot to judge
 5. Stop, set up for inspection
 6. When dismissed, perform a 90° turn
 7. Walk

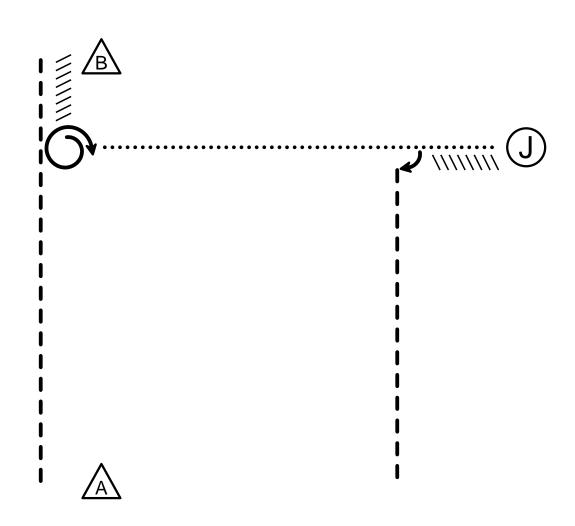
Follow directions of ring steward

Show: DW Productions Oct 7-9 S...

Dates: 10/7/22 - 10/9/22

Classes

#42 Op Junior Showmanship #42 Op Sunior Showmanship #43 Op Intermediate Showmanship #44 Op Senior Showmanship #45 Op Senior+ Showmanship #46 Op Senior++ Showmanship



Begin at A

- 1. Trot to B and stop
 2. Back until even with judge
 3. Perform 450° turn
 4. and walk to judge
 5. Stop, set up for inspection
 6. When dismissed, back approximately one horse length
- 7. Perform a 90° turn
- 8. Trot

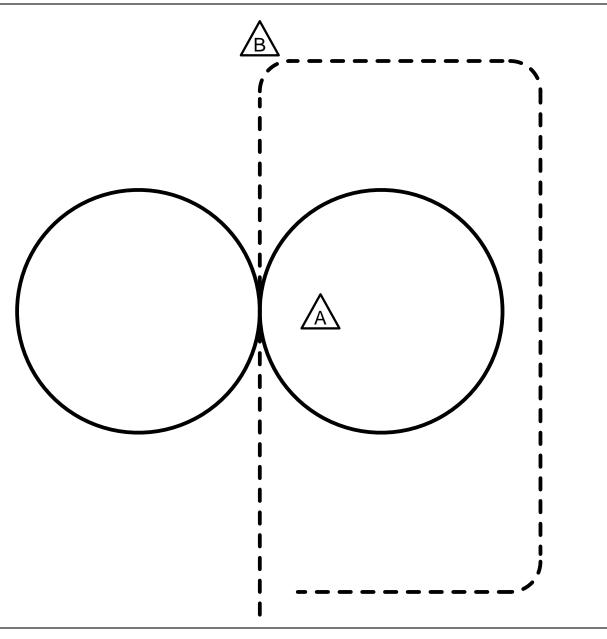
Follow directions of ring steward

Class

#50 Op All Age Saddle Seat Equitation

Show: DW Productions Oct 7-9 S...

Dates: 10/7/22 - 10/9/22



Enter the arena at the trot

Trot down the center line to the center point of the arena (A); Stop briefly
 Canter a figure eight -- the first circle clockwise and the second circle counter clockwise; Stop briefly
 Trot down the center line to the midpoint of the far end of the arena (B)
 Make a right turn and proceed around the curve, down the straightaway, around the next curve and

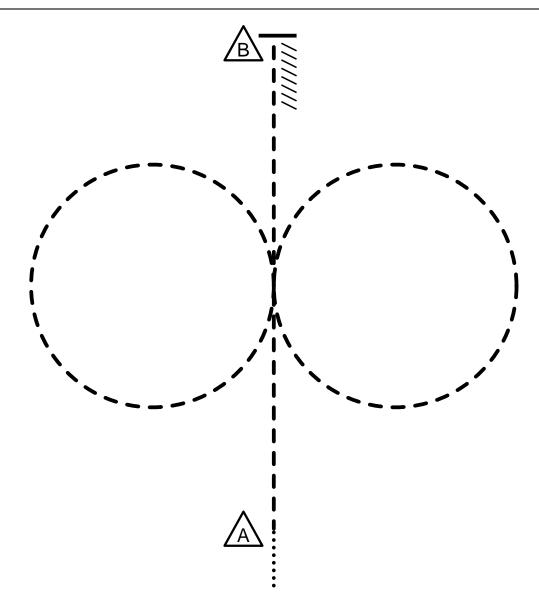
The workout is complete

#62 W/T Jr. English Equitation #63 W/T Sr. English Equitation

Classes

Show: DW Productions Oct 7-9 S...

Dates: 10/7/22 - 10/9/22



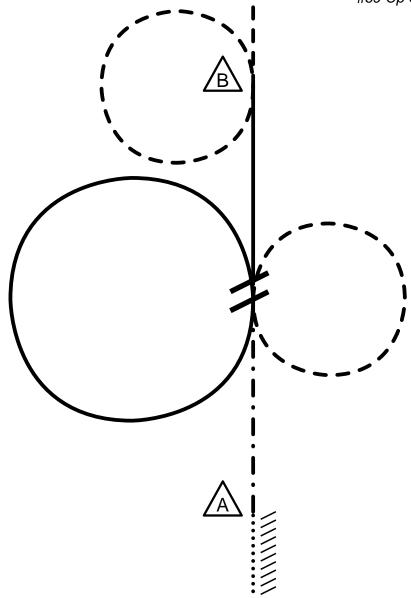
Walk to A
 Sitting trot toward B
 Posting trot circle right
 Posting trot circle left
 Continue posting trot to B
 Stop and back 1 horse length

Show: DW Productions Oct 7-9 S...

Dates: 10/7/22 - 10/9/22

Classes

#64 Pony Hunt Seat Equitation #65 Op 13/U Hunt Seat Equitation #66 Op Intermediate Hunt Seat Equitation #67 Op Senior Hunt Seat Equitation #68 Op Senior+ Hunt Seat Equitation #69 Op Senior++ Hunt Seat Equitation



Be ready at A

- 1. When acknowledged, back approximately one horse length

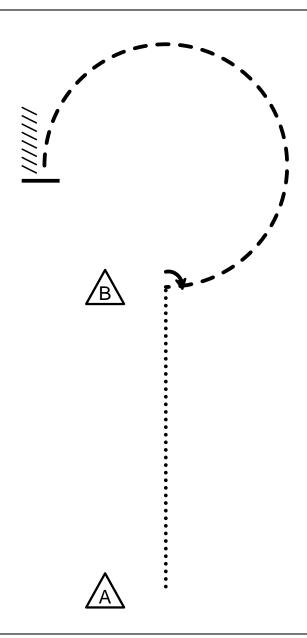
- Will to A
 Walk to A
 Sitting trot to center of pattern
 Posting trot a circle to the right
 Canter a larger circle to the left
 Perform a lead change at center of pattern
- 7. Canter to B
- 8. Posting trot circle trot to the left at B9. Continue to trot straight away from B

Pattern is over once you have passed B at a trot

#88 W/T Jr. Western Horsemanship #89 W/T Sr. Western Horsemanship

Show: DW Productions Oct 7-9 S...

Dates: 10/7/22 - 10/9/22

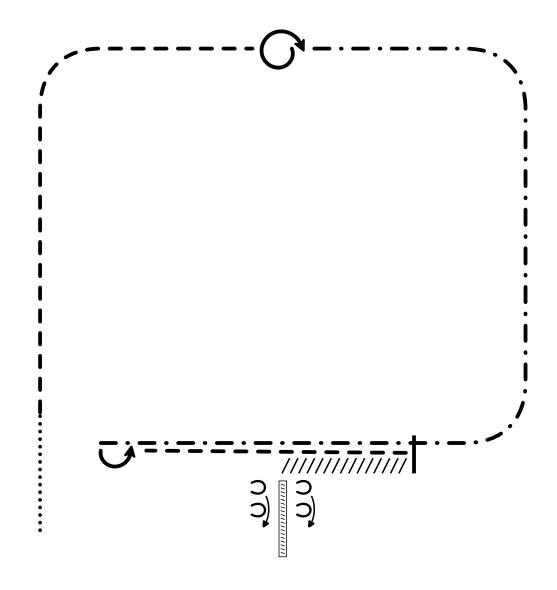


1. Walk A to B 2. At B perform a 90° turn to the right 3. Jog a circle around B 4. Stop at B and back 4 steps

Ranch Riding

Show: DW Productions Oct 7-9 S...

Dates: 10/7/22 - 10/9/22



- 1. <u>W</u>alk

- 1. Walk
 2. Trot
 3. Turn 360° right
 4. Extended trot
 5. Stop; Turn 180° left
 6. Trot
 7. Stop; Back
 8. Sidepass pole right

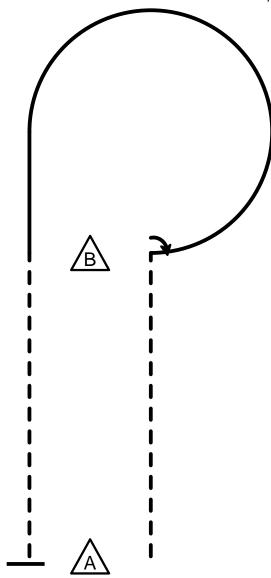
Horsemanship

Show: DW Productions Oct 7-9 S...

Dates: 10/7/22 - 10/9/22

Classes

#91 Pony Western Horsemanship #92 Op PeeWee Western Horsemanship #93 Op Junior Western Horsemanship #94 Op Intermediate Western Horsemanship #95 Op Senior Western Horsemanship #96 Op Senior+ Western Horsemanship #97 Op Senior++ Western Horsemanship



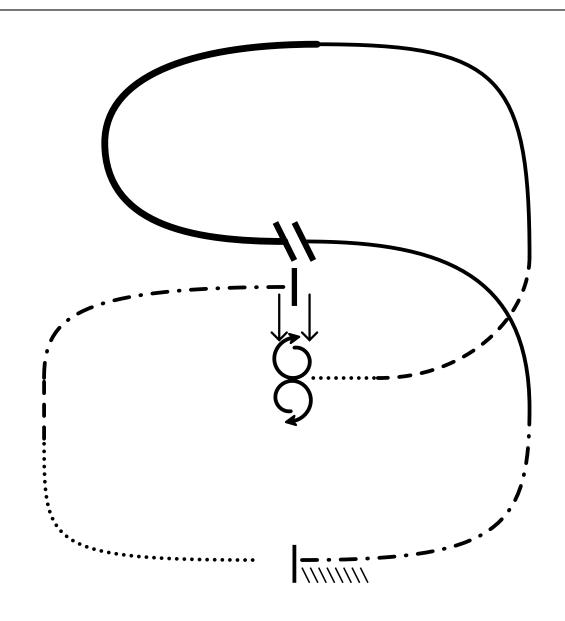
1. Jog to B
2. At B perform a 90° turn to the right
3. Lope a circle to B on the left lead
4. Jog to A
5. Stop at A

#98 Ranch Horse Western Riding

Ranch Riding

Show: DW Productions Oct 7-9 S...

Dates: 10/7/22 - 10/9/22

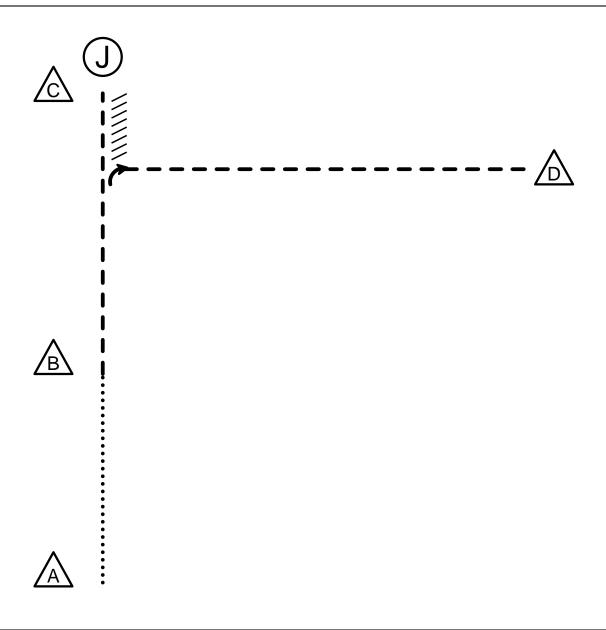


- 1. Walk to the left around corner of arena; Trot
 2. Extend alongside of the arena and around the corner to center
 3. Stop, sidepass right
 4. 360° turn (either direction first)
 5. each direction
 6. Walk; Trot
 7. Lope left lead
 8. Extend the lope
 9. Change leads (simple or flying)
 10. Collect to the lope
 11. Extended trot
 12. Stop and back

#107 Op PeeWee Showmanship #108 Op Junior Showmanship

Show: DW Productions Oct 7-9 S...

Dates: 10/7/22 - 10/9/22



Be ready at A

- 1. Walk from A to B
 2. Trot from B to C
 3. Stop at C and set up for inspection
 4. When dismissed back four steps
 5. Perform a 90° turn and trot to D

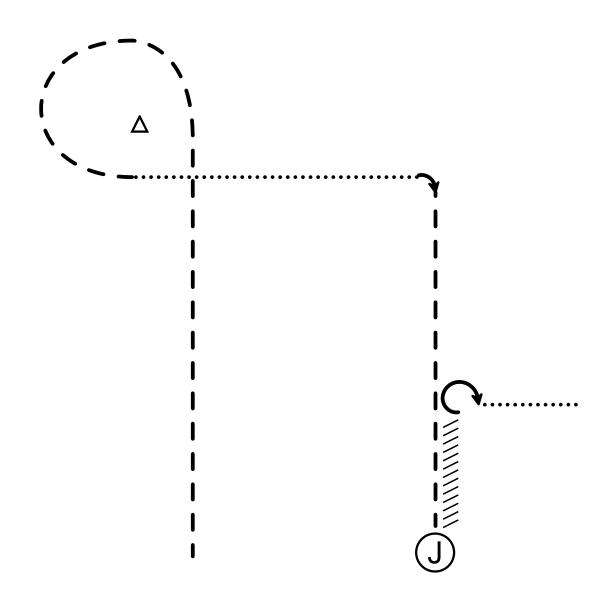
Follow the instructions of your ring steward

Show: DW Productions Oct 7-9 S...

Dates: 10/7/22 - 10/9/22

Classes

#109 Op Intermediate Showmanship #110 Op Senior Showmanship #111 Op Senior+ Showmanship #112 Op Senior++ Showmanship



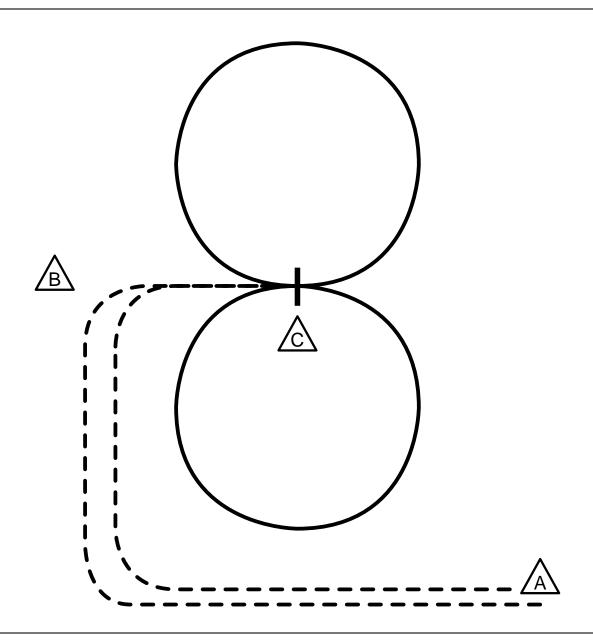
Be ready even with judge

- 1. Trot to and around A
 2. Walk from A and until even with judge
 3. Stop and perform a 90° turn
 4. Trot to judge
 5. Stop and set up for inspection
 6. When dismissed, back approximately 2 horse lengths
 7. Perform a 270° turn
 8. Walk straight away from judge
- 8. Walk straight away from judge

Follow the instructions of your ring steward

Show: DW Productions Oct 7-9 S...

Dates: 10/7/22 - 10/9/22



Begin at the mid-point of the in gate end of arena

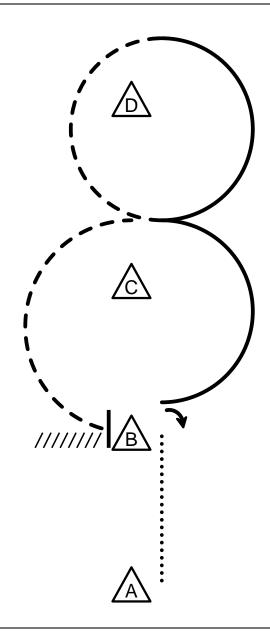
1. Trot to the left, around the curve and to the mid-point of the straightaway
2. Without halting, make a turn to the right and continue 1/4 of the way across the arena. Stop briefly
3. Canter a figure eight, the first circle clockwise and the second circle counter-clockwise. Stop briefly
4. Reverse and trot to the rail. Turn left and continue to the end of the straightaway around the curve a

Show: DW Productions Oct 7-9 S...

Dates: 10/7/22 - 10/9/22

Classes

#122 Op 13/U Hunt Seat Equitation #123 Op Intermediate Hunt Seat Equitation #124 Op Senior Hunt Seat Equitation #125 Op Senior+ Hunt Seat Equitation #126 Op Senior++ Hunt Seat Equitation



Be ready before A

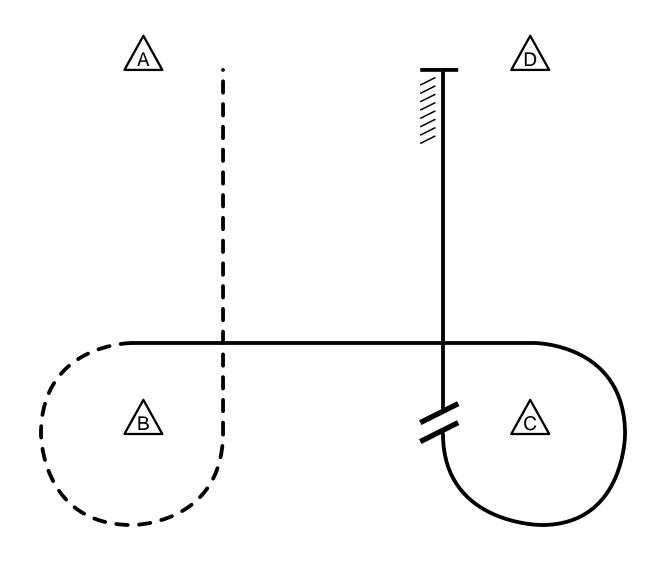
- 1. Walk to B
 2. Stop at B and perform a 90° turn to the right on the forehand
 3. Canter on the left lead to C
 4. Posting trot from C to D
 5. Canter on the right lead from D to C
 6. Posting trot from C to B
 7. Stop and back one horse length

When dismissed, follow the instructions of your ring steward Generated by Equiscribe Live Entry

#143 Op PeeWee Western Horsemanship #144 Op Junior Western Horsemanship

Show: DW Productions Oct 7-9 S...

Dates: 10/7/22 - 10/9/22



1. Jog A to B
2. Jog circle around B
3. At B lope on the right lead to and in a circle around C
4. At C perform a lead change and continue to D
5. At D stop and back 4 steps

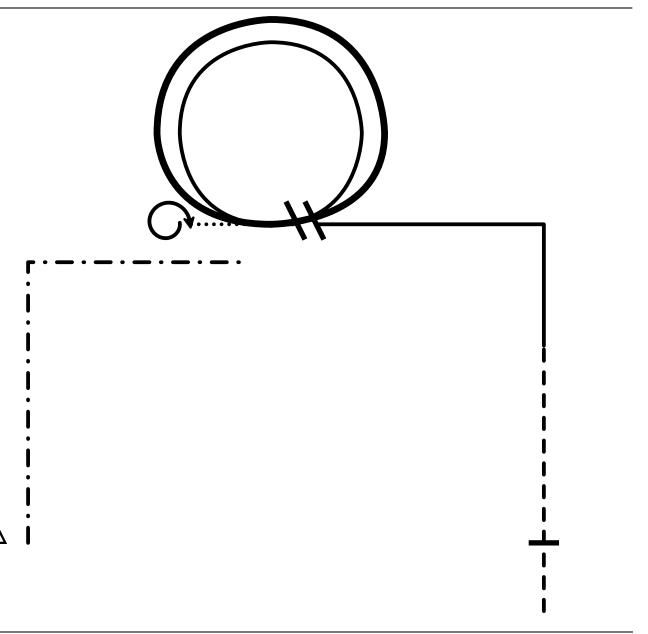
Horsemanship

Show: DW Productions Oct 7-9 S...

Dates: 10/7/22 - 10/9/22

Classes

#145 Op Intermediate Western Horsemanship #146 Op Senior Western Horsemanship #147 Op Senior+ Western Horsemanship #148 Op Senior++ Western Horsemanship



Be ready at cone

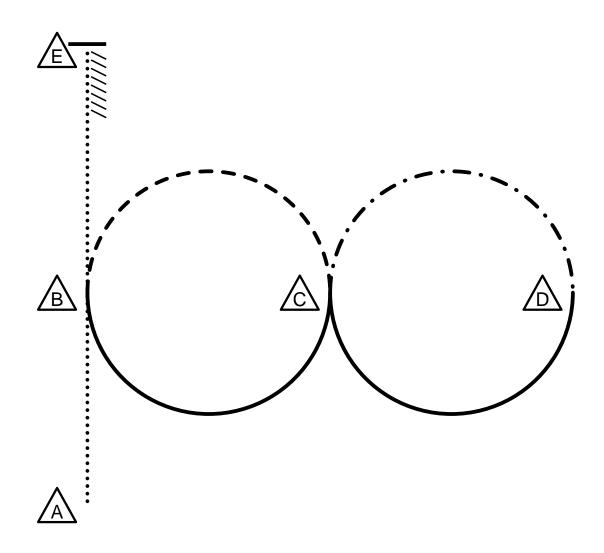
- 1. Extended jog square corner
 2. Stop and back at least one horse length
 3. 360° turn to the right
 4. Walk 5 steps
 5. Lope left lead fast circle
 6. Collect lope and lope a small circle
 7. Change leads, simple or flying
 8. Lope right lead square corner
 9. Break to jog
 10. Stop and hesitate. Exit at a jog

Horsemanship

#154 Op 13/U Bareback Western Horsemanship #155 Op Intermediate Bareback Western Horsemanship #156 Op 18/O Bareback Western Horsemanship

Show: DW Productions Oct 7-9 S...

Dates: 10/7/22 - 10/9/22



Be Ready at A

- 1. Walk A to B
 2. Jog a half circle to C
 3. Lope a half circle on the left lead to D
 4. Extended jog in half circle to C
 5. Lope a half circle on the right lead to B
- 6. Walk to E 7. Stop at E and back one horse length

Follow instructions of ring steward