Good Manners Memory Matching Game

A little game to help us remember to have good manners!

You Will Need:

- Printer and Paper for card pieces
- Colored Paper or Card Stock
- · Scissors and Glue
- Laminator and laminator sheets (optional)



Honor your father and your mother," and, "You shall love your neighbor as yourself." Matthew 19:19

How to Do:

- 1. Print and cut out all the game cards in this template.
- 2. Glue the back of each card to colored paper or card stock.
- 3. Cut out the pieces after glued to paper.
- 4. If desired, you can also laminate the cards to make them last longer.

How to Play:

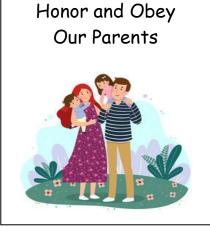
After game pieces are put together, place all the cards on a table face down.

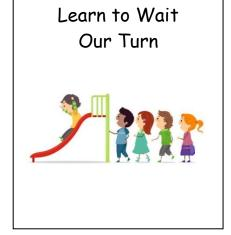
Each person will turn over two cards and if they match put them aside. Then the next person will try.

While thinking about good manners, the goal is to remember where the matching cards are to make a complete pair! You can also play this game alone.

Have fun!

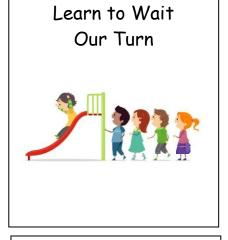
Honor and Obey
Our Parents



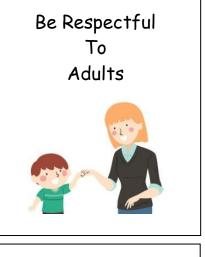






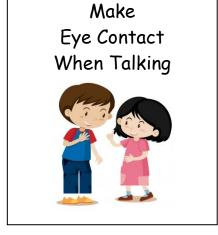






















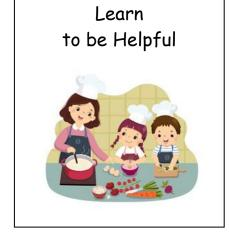








Be Polite
To Others and Say:
PLEASE
THANK YOU
YOU'RE WELCOME
EXCUSE ME
MAY I





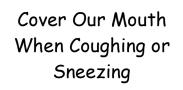
Learn

Be Polite
To Others and Say:
PLEASE
THANK YOU
YOU'RE WELCOME
EXCUSE ME
MAY I











Cover Our Mouth When Coughing or Sneezing



Practice Sharing



Take Care of the Elderly



Take Care of the Elderly



Don't Make Fun of Others



Learn to Seek
Apology



Learn to Seek
Apology



Don't Make Fun of Others













