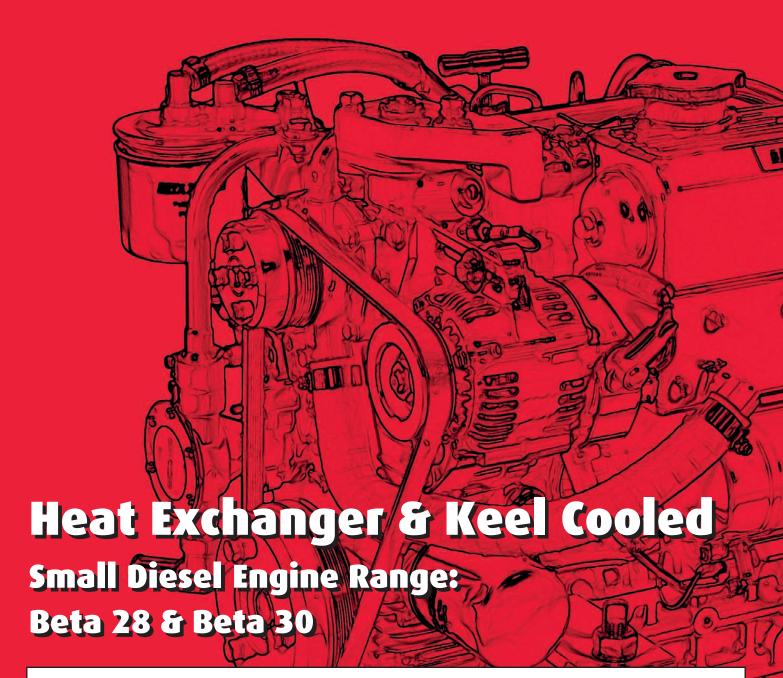
Illustrated Parts List



Note: Prices and specifications are subject to amendment without notice. Information given is subject to our current conditions of tender and sale. **In all cases please quote Beta Marine WOC 'K' Number and Engine Type**. Beta Marine will not be held responsible for incorrect supply without this information.

Le Con Con Control Con

Description		Part No.	Quantity	
Heat Exchanger 'O' Ring	3 Bolt End Cap	212-07273	2	
neat exchanger of king	Single Bolt End Cap	209-80110	Δ	
Sacrificial Zinc Anode		209-61840	1	
Exhaust Gasket		212-09070	1	
Pressure Cap		209-80130	1	
Thermostat		600-72450	1	
Thermostat Gasket		600-80490	1	
	TMC60 - 22-B-60 - Beta 28	206-91950		
	TMC60 - 22-B-95 - Beta 30	206-91960		
Drive Plate	PRM150 Hydraulic - Beta 28	206-02094	1	
	PRM150 Hydraulic - Beta 30 - From August 2021	206-07584		
	PRM150 Hydraulic - Beta 30 - To August 2021	206-91885		
10.1	Keel Cooled Standard Alternator	600-02781		
40 Amp alternator	V Belt - Check Before Ordering	600-94280/01	1	
	Keel Cooled Standard Second Alternator	200-05231		
100 Amp second domestic alternator	6PK PolyVee Drive Belt - Check Before Ordering	214-02614	1	
	From April 2019 - Not USA Also replacement for older 65 Amp alternators	200-10604		
	To April 2019 - Not USA	200-01155	-	
70.4	V Belt - Check Before Ordering	214-63090/Q	1	
70 Amp alternator	6PK PolyVee Drive Belt - Check Before Ordering - From October 2009	214-04618	_ 1	
	6PK PolyVee Drive Belt - Check Before Ordering - To October 2009	214-00493		
100 Amp alternator	From 2003 to June 2011	200-03008	1	
F T T T T T T T T T T T T T T T T T T T	From June 2011	200-08183		
120 Amp alternator in lieu of standard	6PK PolyVee Drive Belt - Check Before Ordering - From October 2009	214-04618		
'	6PK PolyVee Drive Belt - Check Before Ordering - To October 2009	214-00493		
	Heat Exchanger Engines	211-60210	1	
Fuel Filter	Keel Cooled Engines	211-02817	1	
	Plastic Air Filter Assembly - From January 2012 - Beta 28 & 30	211-08132		
	Plastic Air Filter Assembly - From March 2011 - Beta 30 & Mechanical Gearbox	211-08132		
Air Filter Element	2 Clamp Type - To March 2011 - Beta 30 & Mechanical Gearbox	211-62950	1	
	Central Wing Nut - 2011 only - Beta 30 & Hydraulic Gearbox			
	3 Clamp Type - To December 2010 - Beta 30 & Hydraulic Gearbox	211-61831		
ottetti et	Engine Mounted	211-60390		
Oil Filter Element	Remote Mounted	211-70510/02	1	
Sump Drain Pump		210-80061	1	
Sump Drain Pump Clamp		212-00793	2	



Quick Reference Tables

Description		Part No.	Quantity
	Pump	207-08922	1
	Impeller Kit	207-09041-KIT	1
	Sea Water Pump to Engine 'O' Ring	209-08266	1
	Sea Water Pump End Cover Plate	207-09481	1
	Sea Water Pump End Cover 'O' Ring	207-09279	1
Beta Marine Gear Driven Sea Water	Sea Water Pump Shaft Kit	207-09229	1
Pump - From June 2013	Sea Water Pump Hose Tail	212-99232	1
	Sea Water Pump Clamp	202-08924/01	1
	Sea Water Pump Seal Kit	207-09228	1
	Sea Water Pump Wear Kit	207-09909	1
	Sea Water Pump Lip Seal 28mm	207-09351	2
	Sea Water Pump Lip Seal 24mm	205-10361	1
	Pump	207-61460/01	1
	Impeller Kit	207-09041-KIT	1
	Sea Water Pump to Engine 'O' Ring	212-98238	1
	Sea Water Pump End Cover Plate	207-21760	1
	Sea Water Pump End Cover 'O' Ring	207-09279	1
	Sea Water Pump Shaft Kit	207-11164	1
Beta Marine Gear Driven Side Mounted	Sea Water Pump Hose Tail	212-10329	1
Sea Water Pump - From January 2013	Sea Water Pump Hose Tail	212-99232	1
	Sea Water Pump Clamp	202-08924/03	2
	Sea Water Pump Seal Kit	207-11163	1
	Sea Water Pump Wear Kit	207-09909	1
	Sea Water Pump Lip Seal 28mm	207-09351	2
	Sea Water Pump Lip Seal 24mm	205-10361	1
	Pump	207-61500/01	1
	Impeller Kit	207-09041-KIT	1
	Sea Water Pump to Engine 'O' Ring	209-08266	1
	Sea Water Pump End Cover Plate	207-05478	1
Johnson Gear Driven Sea Water Pump -	Sea Water Pump End Cover Plate Bolts	207-05479	6
From July 2006 to January 2014	Sea Water Pump End Cover 'O' Ring	207-09279	1
	Sea Water Pump Shaft	207-06520	1
	Sea Water Pump Seal	207-08636	1
	Sea Water pump Service Kit	207-07714	1
	Sea Water Pump Lip Seal	207-06494	1
	Pump	207-61500	1
	Impeller	207-79630	1
	Sea Water Pump End Cover Plate - Round	207-00507	1
	Sea Water Pump Gasket - Round	207-62600	1
	Sea Water Pump End Cover Plate Screw - Round	207-00062	6
	Sea Water Pump Service Kit - Round	207-61470	1
Jabsco Gear Driven Sea Water Pump - To July 2006	Sea Water Pump End Cover Plate Kit - Triangular, includes Plate, 'O' Ring & 3 x Bolts	207-00138/01	1
	Sea Water Pump End Cover 'O' Ring - Triangular	207-04206	1
	Sea Water Pump End Cover Plate Screw - Triangular	207-04207	3
	Sea Water Pump Service Kit - Triangular	AK/MINI/HE/SWPI/001	<u></u>
	Sea Water Pump Shaft	207-01060	1
	Sea Water Pump Lip Seal	207-01000	1

Description		Part No.	Quantity
Fuel Lift Pump		600-67830	1
Fuel Lift Pump Gasket		600-00065	1
Fuel Stop Solenoid	Energised to Stop	600-79660	1
	From June 2008	600-00058/01	
Control Panel Standard Key	To June 2008	600-00058	A pair
	From June 2008	600-00057/01	
Control Panel Key Switch	To June 2008		1
Control Panel Stop Button	Also ABVW, BW & CW Panel Heat & Start	200-00072	1
Tachometer	0-5000 rpm with Digital Hour Counter	200-21242	1
Water Temperature Gauge	For B, BW, C Deluxe & CW Control Panels	200-96200	1
Oil Pressure Gauge	For C Deluxe & CW Control Panels	200-96190	1
Voltmeter	For C Deluxe & CW Control Panels	200-96210	1
Green Power On Indicator	Lamp & Retaining Clip (P/N 200-09797)	200-04656	1
Red Warning Indicator	Lamp & Retaining Clip (P/N 200-09797)	200-04657	3 or 4
Alarm Board	ALL Panels - From June 2005	200-04655	1
Relay 12 Volt 40A (28Ra)	Fitted to the Rear of Panels	200-87020	1
40 Amp Fuse Blade		200-00959	1
Standard Engine Harness		200-60973/05	1
Water Temperature Switch	For A, ABV & ABVW Panels	600-62820	
Water Temperature Sender	1/8" BSP For B, BW, C Deluxe & CW Control Panels - From April 2011	200-08248	
Water Temperature Sender	5/8" UNF For B, BW, C Deluxe & CW Control Panels - To April 2011	200-94360	- 1
Water Temperature Switch	For Insulated Earth Return Engines & Panels	200-08830	1
Oil Pressure Switch	For A, ABV, ABVW, B & BW Panels	600-62670	
Oil Pressure Sender	For C Deluxe & CW Control Panels	200-94350	1
Oil Pressure Switch	For Insulated Earth Return Engines & Panels	200-61190	
Panel A - Key Switch		AK/2AS/KS01	
Panel AB - Key Switch	0-5000 rpm Tachometer with Digital Hour Counter	AK/2ABD/KS01]
Panel ABV - Key Switch	0-5000 rpm Tachometer with Digital Hour Counter	AK/2ABV/KSOL501]
Panel ABVW - Push Button	0-5000 rpm Tachometer with Digital Hour Counter	AK/2ABVW/KSOL51	1
Panel B - Key Switch	0-5000 rpm Tachometer with Digital Hour Counter & Temperature Gauge	AK/2BT/KSO51	
Panel BW - Push Button	0-5000 rpm Tachometer with Digital Hour Counter & Temperature Gauge	AK/2BTW/KS001	1
Panel C - Key Switch	0-5000 rpm Tachometer with Digital Hour Counter, Temperature, Oil Pressure & Voltage Gauges	AK/2CD/KSOL51	
Panel CW - Push Button	0-5000 rpm Tachometer with Digital Hour Counter, Temperature, Oil Pressure & Voltage Gauges	AK/2CW/KSOL51	
NMEA 2000 Module	Allows C & CW Panels to Interface with a NMEA 2000 Network	AK/P/2D/i01	
D-Digital - Push Button	Fully Digital Stand Alone or Fully NMEA 2000 Network Compatible Panel	AK/P/2D/KS01	



Quick Reference Tables

Description		Part No.	Quantity	
Cylinder Head Carlot	Beta 28	600-66270	1	
Cylinder Head Gasket	Beta 30	600-08396		
Exhaust Manifold Gasket		600-80300	1	
Top Carket Cet	Beta 28	600-01061	1	
Top Gasket Set	Beta 30	600-09600		
Lower Gasket Set	Beta 28	600-01062	1	
- Excludes Sump Gasket	Beta 30	600-09315		
Sump Gasket		600-66170	1	
	Keel Cooled Flexible Mounting	213-60910		
Flexible Mounts	Trelleborg Type	213-93440	4	
	Type 55 Shore Metalastic Type - USA Engines	213-96970/01		
Extended Dipstick		600-96300	1	
Rocker Cover Gasket		600-66490	1	
Rocker Cover Oil Filler Cap		600-00579	1	
Rocker Cover Oil Filler Cap 'O' Ring		600-00258	1	
Fuel Leak Off Rail	S5 3 Cylinder	600-00547	1	
Fuel Leak Off Rail to Injector Gasket		600-00537	3	
Fuel Injector to Cylinder Head Gasket		600-00242	3	
Water Hose	Fresh Water Pump to Thermostat Housing	600-00214	1	
Docker Cover Air Hose	Inlet Manifold to Rocker Cover Vent - From 2005	600-07180	1	
Rocker Cover Air Hose	Rocker Cover to Atmosphere - To 2005	600-02260	1	
Starter Motor		600-00918	1	

Manuals		Part No.	Quantity
Operators Maintenance Manual		221-20031	1
Workshop Manual – Base Engine Only		600-00757	1 available as a PDF
Coare Parts Magual - Pare Forige Only	Beta 28 (BD1005)	600-02439	2 available
Spare Parts Manual – Base Engine Only	Beta 30 (BD1105)	600-02469	as a PDF

Note: the above part numbers are suitable for earth return installations only (where the battery negative cable is connected directly to engine earth/ground). For insulated earth (where battery negative cable is isolated from engine earth/ground) different harnesses, alternators, switches for oil pressure and engine temperature will be required.

If your application is wired as insulated earth return and the engine will not operate correctly, always check starter battery negative is connected to the correct terminal on the isolating solenoid. It should be connected to the terminal which is also used for all the small black wires, NOT the terminal with the single black wire connected directly to engine ground.

Fuel Filter Identification

Any engine equipped with a square fuel filter assembly with priming button requires a fuel filter with the part number:

211-60210

IPL



211-02817











This page is intentionally blank.


IPL

Beta 28 & 30 (non turbo) - From 2011 Starboard View




Ref.	Part No.	Description	Qty	Comments	
1	211-60210	Fuel filter	1		
	211-08132			Plastic assembly - From 2012	
2	211-08133	Air filter element	1	1	Single wingnut steel assembly - From 2011 to 2012
_ Z	211-62950	All litter element	I	2 clamp steel assembly - To 2011	
	211-61831			3 clamp steel assembly - To 2011	
3	600-67830	Fuel lift pump	1		
4	600-00065	Fuel lift pump gasket	1		
5	600-79660	Fuel stop solenoid	1		

Beta 28 & 30 (non turbo) - To 2011 Port View



Ref.	Part No.	Description	Qty	Comments
1	212-03194	Fresh water overflow pipe	1	8mm
2	209-80130	Pressure cap	1	
3	600-72450	Thermostat	1	
4	600-80490	Thermostat gasket	1	
5	210-80061	Sump drain pump	1	
6	212-00793	Sump drain pump clamp	2	
7	210-94190	Sump drain pump pipe	1	For standard sump
/	210-94200	Sump drain pump pipe	'	For shallow sump
8	600-00214	Fresh water pump to thermostat housing pipe	1	
9	207-08922	Sea water pump	1	From June 2013
7	207-61500/01	· ·	'	To June 2013
10	207-09041-KIT	Impeller kit		
	200-10604	70 Amp alternator	1	From April 2019 - Not USA
	200-01155	70 Amp alternator	'	To April 2019 - Not USA
	214-63090/Q	V - Belt	1	
	214-04618	6PK PolyVee drive belt	1	From October 2009
11	200-03008	100 Amp alternator	1	From 2003 to June 2011
''	200-08183	120 Amp alternator	'	From June 2011
	214-04618	6PK PolyVee drive belt	1	
	201-02251			70, 100 & 120 Amp alternator drive pulley
	201-02231	6PK Alternator pulley	1	- 120 Amp - To November 2020 only
	201-22415			120 Amp - From November 2020
12	211-60390	Oil filter	1	
13	600-00918	Starter motor	1	

IPL Beta 28 & 30 (non turbo) - To 2011 Rear View




Ref.	Part No.	Description	Qty	Comments
1	212-07273	Heat eychanger '0' sing	_	3 bolt end cap
	209-80110	Heat exchanger 'O' ring	2	Single bolt end cap
2	209-61840	Sacrificial zinc anode	1	
3	212-09070	Exhaust gasket	1	Orange type - From May 2011
4	209-08589	Fresh water pipe - heat exchanger	1	Beta 30
4	209-92160	to fresh water pump		Beta 28
5	200-00959	40 Amp fuse blade	1	
6	200-60973/05	Engine harness	1	
7	202-02458	Standard water injection bend	1	
8	212-99241/01	Saddle clamp fitting kit	1	
	213-60910	Keel cooled flexible mounts		
9	213-93440	Trelleborg type	4	
	213-96970/01	Type 55 shore Metalastic type		USA engines
10	212-07665	Clevis connector	1	For mechanical gearboxes morse control cables
10	212-99240/01	Ball joint z/p steel cable connector		For hydraulic gearboxes morse control cables



Beta 28 & 30 (non turbo) Gearbox Components


Gearbox Option	Gearbox Part No.	Drive Plate Part No.	Morse Gear Bracket Part No.	Adaptor Plate Part No.	Flexible Coupling Part No.	
TMC40 R2	204-91690		202 (1502 /01			
TMC40 R2.6	204-91671		202-61582/01			
TMC60 R2	204-91680					
TMC60 R2.5	204-01627					
TMC60 R3	204-01192					
TMC60A R2	204-07724	207 01070		205 (0000		
TMC60A R2.5	204-07928	206-91960	202.05120		212-93690	
PRM90 D2	204-10396		202-05129	205-60990		
PRM90 D2.5	204-10642					
PRM125 D2	204-10397					
PRM125 D2.5	204-10773					
PRM125 D3	204-11039					
PRM150 D2	204-91920	207 01005	202.04100	1		
PRM150 D3	204-91700	206-91885	202-94100			
TTMC35A R2.3	204-04315	207.07707	NI /A	NI /A	212.04690	
TTMC35A R2.6	204-04315/01	206-07706	N/A	N/A	212-04689	



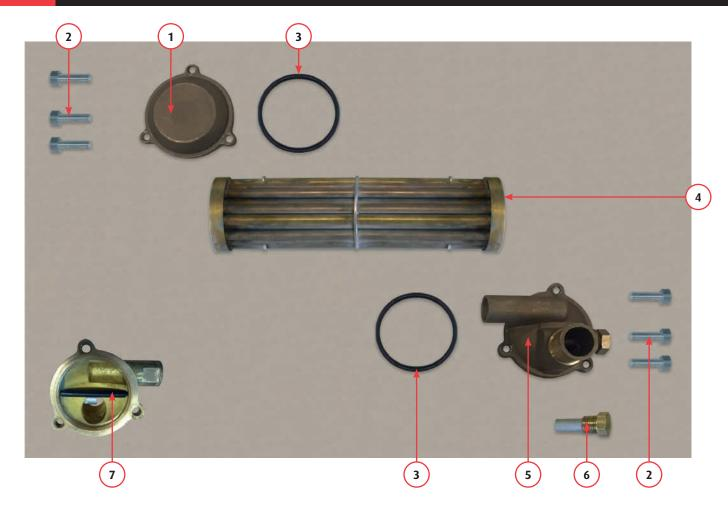
Ref.	Part No.	Description	Qty	Comments
1	AK/S5/3CYL/E01	3 Cyl 3 Bolt Eskimo Manifold Kit includes ref no 6, 7 & 8	1	From 2011
2	600-80300	Exhaust manifold gasket	1	
3	201-62110/01	Super 5 manifold stud	6	
4	217-99293	M8 Flat washer	6	
5	217-99296	M8 Nyloc nut	6	
6	202-09168	Exhaust manifold spacer	3	
7	212-08629	Exhaust spacer gasket	3	
8	212-09070	Exhaust bend gasket	1	Orange type - From May 2011



Beta 28 & 30 (non turbo) 3 Bolt Heat Exchanger Manifolds - From 2011




Ref.	Part No.	Description	Qty	Comments
1	209-02167/01	Filler neck '0' ring	1	
2	209-80130	Twin seal pressure cap	1	
3	209-08352	Filler neck assembly	1	
4	AK/S5/3CYL/E01	3 Cyl 3 Bolt Eskimo Manifold Kit includes ref no 1, 2, 3 & 8	1	
5	212-98464	Stainless steel hose clip 22-30mm	1	
6	209-05125/01	25mm ID Rubber elbow	1	From June 2013
0	209-91760	22mm ID Rubber elbow		To June 2013
7	202-02458	2" (50mm) 0D Aluminium water injection bend	1	From October 2002
8	212-09070	2" Exhaust gasket	1	Orange type - From May 2011
9	217-99293	M8 Flat washer	4	
10	217-99292	M8 Spring washer	4	
11	217-99299	M8 x 25mm Set bolt	4	
12	212-98464	Stainless steel hose clip 22-30mm	1	



Ref.	Part No.	Description	Qty	Comments
1	208-07272	3 Bolt return end cap	1	
2	217-00190Z	3 Bolt end cap bolt	6	3 for each end cap
3	212-07273	3 Bolt end cap 'O' ring	2	
4	209-07270	3 Bolt end cap tubestack	1	
5	208-07271	3 Bolt 25mm open end cap	1	
6	209-61840	Sacrificial zinc anode	1	
7	212-08730/55	Seal, 55mm OAL to suit ref no 5, 3 bolt 25mm open end cap	1	




This page is intentionally blank.




Ref.	Part No.	Description	Qty	Comments
1	AK/S5/3CYLKC/E01	3 Cyl 3 Bolt Eskimo Manifold Kit includes ref no 6, 7 & 8	1	
2	600-80300	Exhaust manifold gasket	1	
3	201-62110/01	Super 5 manifold stud	6	
4	217-99293	M8 Flat washer	6	
5	217-99296	M8 Nyloc nut	6	
6	202-09168	Exhaust manifold spacer	3	
7	212-08627	Exhaust spacer gasket	3	
8	212-09070	2" Exhaust gasket	1	Orange type - From May 2011
9	212-02412	28mm x 3/4" BSP hose tail connector	1	To 2020



Beta 28 & 30 (non turbo) 3 Bolt Keel Cooled Manifolds - From 2011




Ref.	Part No.	Description	Qty	Comments
1	209-02167/01	Filler neck 'O' ring	1	
2	209-80130	Twin seal pressure cap	1	
3	209-08352	Filler neck assembly	1	
4	AK/S5/3CYLKC/E01	3 Cyl 3 Bolt Eskimo Manifold Kit includes ref no 1, 2, 3 & 9	1	
5	202-08429	3 Bolt keel cooled end cap	1	
6	212-10468	3 Bolt keel cooled end cap 'O' ring	1	
7	217-00190Z	3 Bolt end cap bolt	3	
9	212-09070	2" Exhaust gasket	1	Orange type - From May 2011
10	AK/MINIK/EX/1502	1 1/2" BSP Exhaust flange assembly	1	
11	217-99293	M8 Flat washer	4	
12	217-99292	M8 Spring washer	4	
13	217-99299	M8 x 25mm Set bolt	4	
14	212-02412	28mm x 3/4" BSP hose tail connector	1	To 2020



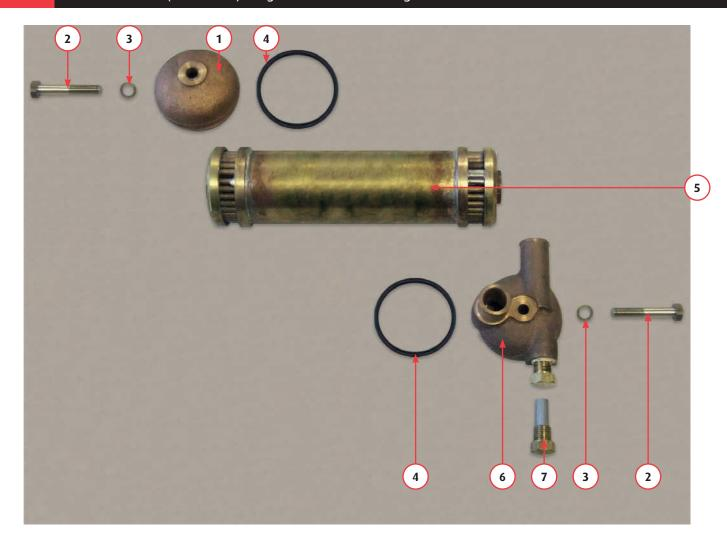
Ref.	Part No.	Description	Qty	Comments
1	209-01828/22	3 Cyl Single Bolt Thermex Manifold Kit includes ref no 6, 7 & 8	1	Discontinued & superseded by AK/S5/3CYL/E01. Contact Beta Marine
2	212-08627	Exhaust manifold gasket	1	
3	201-62110/01	Super 5 manifold stud	6	
4	217-99293	M8 Flat washer	6	
5	217-99296	M8 Nyloc nut	6	
6	202-08618	Exhaust manifold spacer	3	
7	212-08627	Exhaust spacer gasket	3	
8	212-09070	2" Exhaust gasket	1	Orange type - From May 2011



Beta 28 & 30 (non turbo) Single Bolt Heat Exchanger Manifolds - To 2011

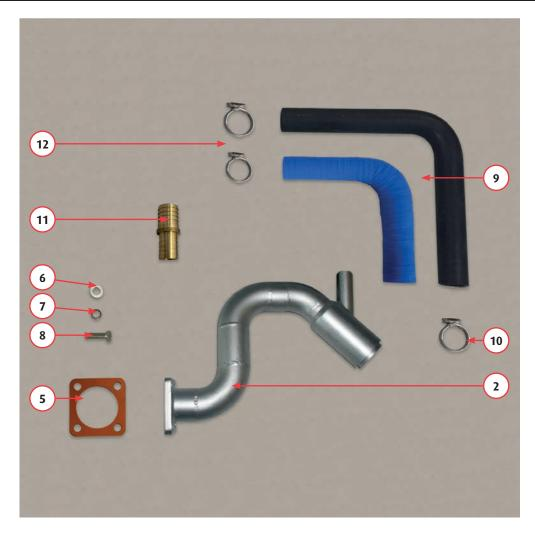


Ref.	Part No.	Description	Qty	Comments
1	209-02167/01	Filler neck 'O' ring	1	
2	209-80130	Twin seal pressure cap	1	
3	209-02167	Filler neck assembly	1	
4	209-01828/22	3 Cyl Single Bolt Thermex Manifold Kit	1	Discontinued & superseded by AK/S5/3CYL/E01. Contact Beta Marine
5	212-98464	Stainless steel hose clip 22-30mm	1	
6	209-91760	22mm ID Rubber elbow	1	
7	202-02458	2" OD Water injection bend	1	
8	212-09070	2" Exhaust gasket	1	Orange type - From May 2011
9	217-99293	M8 Flat washer	4	
10	217-99292	M8 Spring washer	4	
11	217-99299	M8 x 25mm Set bolt	4	
12	212-98464	Stainless steel hose clip 22-30mm	1	




Ref.	Part No.	Description	Qty	Comments
1	209-80100/01	Single bolt return end cap	1	
2	209-00016	Single bolt end cap bolt	2	1 per end cap
3	209-00017	M8 End cap bonded seal	2	1 per end cap
4	209-80110	Single bolt end cap 'O' ring	2	
5	209-80210	Single bolt end cap tubestack	1	
6	209-80440	Single bolt 22mm open end cap	1	
7	209-61840	Sacrificial zinc anode	1	

Beta 28 & 30 (non turbo) Optional Water Injection Bends





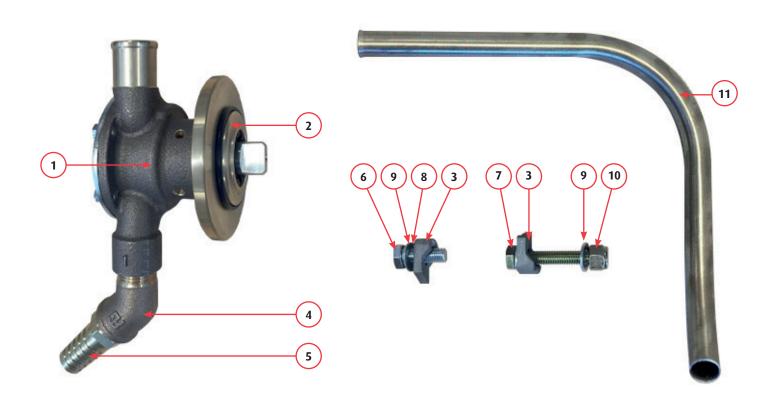
Ref.	Part No.	Description	Qty	Comments
1	202-90610	Stainless steel standard 50mm (2") 0D		
	202 70010	x 25mm water injection bend		
2	202-92400/22	Stainless steel 150mm (6") High rise		
	202 72400/22	x 50mm (2") OD x 25mm water injection bend	1	
3	202-94330/22	Stainless steel 200mm (8") High rise	'	Cross over to starboard
	202 94330/22	x 50mm (2") 0D x 25mm water injection bend		Closs over to starboard
4	202-06504	Stainless steel 140mm (5.5") High rise		Volvo cross over to starboard - NOT
4	202-00304	x 50mm (2") 0D x 25mm water injection bend		Beta 30 - From March 2011
5	212-09070	Exhaust gasket	1	Orange type - From May 2011
6	217-99293	M8 Flat washer	4	
7	217-99292	M8 Spring washer	4	
8	217-99299	M8 x 25mm Bolt set	4	
	218-03471	Corrugated radiator hose 25mm ID - 0.43m OAL		To suit 25mm manifold - From 2013
9	218-06368	Corrugated radiator hose 22mm ID - 0.43m OAL	1	To suit 22mm manifold - From 2009
	209-98232	16mm x 22mm ID Reducing elbow		To suit 16mm manifold - To 2009
10	212-98464	Stainless steel hose clip 22-30mm	1	
11	212-07575	Brass hose adaptor 22-25mm ID	1	To suit 22mm manifold - From 2009
12	212-98464	Stainless steel hose clip 22-30mm	1	To suit 22mm manifold - From 2009
12	212-98462	Stainless steel hose clip 17-25mm	'	To suit 16mm manifold - To 2009
13	212-00234/01	Glass fibre exhaust lagging 3mm deep x 50mm wide	2m	
14	212-09630	Stainless steel tie 300mm OAL	2	



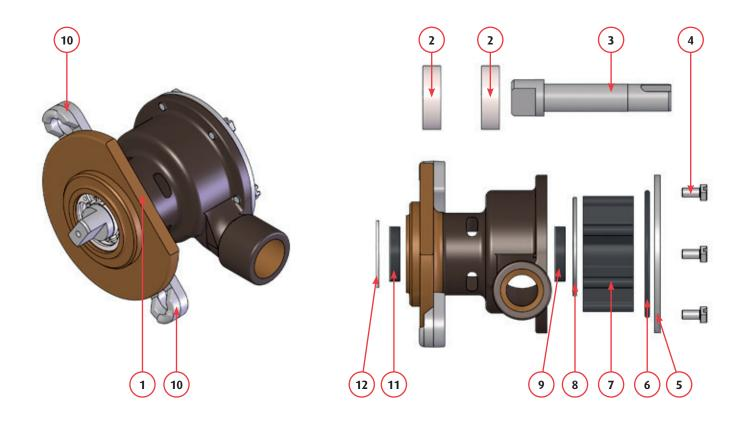
Ref.	Part No.	Description	Qty	Comments
1	207-08922	Beta Marine sea water pump - complete	1	From June 2013
2	207-09041-KIT	Impeller kit	1	
3	207-09279	Sea water pump end cover 'O' ring	1	
4	207-09481	Sea water pump end cover plate	1	
5	207-09483	Sea water pump end cover plate screw	6	
6	209-08266	Sea water pump to engine '0' ring	1	
7	212-99232	Sea water pump end hose tail	1	1/2" BSPM x 3/4"
8	202-08924/01	Sea water pump clamp	1	
9	207-09351	Sea water pump lip seal	1	28mm
10	205-10361	Sea water pump lip seal	_ '	24mm
11	207-09229	Sea water pump shaft kit	1	
12	207-09228	Sea water pump seal kit	1	
13	207-09909	Sea water pump wear kit	1	



Beta 28 & 30 (non turbo) Side Mounted Sea Water Pump - From 2013




Ref.	Part No.	Description	Qty	Comments
1	207-61460/01	Beta Marine Sea water pump - complete	1	From June 2013
2	212-98238	Sea water pump to engine 'O' ring	1	
3	202-08924/03	Sea water pump clamp	1	2 required
4	212-10329	1/2" BSP Bronze elbow M x F	1	
5	212-99232	1/2" BSP x 3/4" Hose connector	1	
6	217-99299	M8 x 25mm set	1	
7	217-00286	M8 x 45mm set	1	
8	217-99292	M8 Spring washer	1	
9	217-99293	M8 Flat washer	3	
10	217-99296	M8 Nyloc nut	1	
	209-10727	Side mounted sea water pump pipe 22mm	1	
11	209-91760/02	Sea water cooling pipe 22mm silicon hose 0.08m	2	Not shows
	212-98464	Stainless steel hose clip 22-30mm	4	Not shown




Ref.	Part No.	Description	Qty	Comments
1	207-61460/01	Beta Marine Sea water pump - complete	1	
2	N/A	Sealed bearing	2	N/A - part of shaft kit 207-11164
3	N/A	Pump shaft	1	N/A - part of shaft kit 207-11164
4	207-09483	Sea water pump end cover plate screw	6	
5	207-21760	Sea water pump end cover plate	1	
6	207-09279	Sea water pump end cover O' ring	1	
7	207-09041-KIT	Impeller kit	1	Includes 'O' ring ref no 6
8	N/A	Impeller backing plate	1	N/A - part of wear kit 207-09909
9	N/A	Sea water pump lip seal	1	N/A - part of shaft kit 207-11164
10	202-08924/03	Sea water pump clamp	1	2 required
11	N/A	Sea water pump lip seal	1	N/A - part of shaft kit 207-11164
12	N/A	Circlip	1	N/A - part of shaft kit 207-11164
13	207-11164	Sea water pump shaft kit	1	Includes 2, 3, 9, 11 & 12
14	207-11163	Sea water pump seal kit	1	Includes 6, 9 & 11
15	207-09909	Sea water pump wear kit	1	Includes 4, 5, 6, 7 & 8

Beta 28 & 30 (non turbo) Johnson Sea Water Pump - From July 2006 to June 2013




Ref.	Part No.	Description	Qty	Comments
1	207-61500/01	Johnson sea water pump - complete	1	
2	207-09041-KIT	Impeller kit	1	
3	207-09279	Sea water pump end cover 'O' ring	1	
4	207-05478	Sea water pump end cover plate	1	
5	207-05479	Sea water pump end cover plate screw	6	
6	209-08266	Sea water pump to engine 'O' ring	1	
7	212-99238	Sea water pump end hose tail	1	1/2" BSPM x 3/4" 90° elbow
8	207-06152	Sea water pump cam	1	
9	207-07494	Sea water pump cam screw	1	
10	207-06494	Sea water pump lip seal	1	
11	207-06520	Sea water pump shaft	1	
12	207-08636	Sea water pump mechanical seal	1	
13	207-07714	Sea water pump service kit	1	



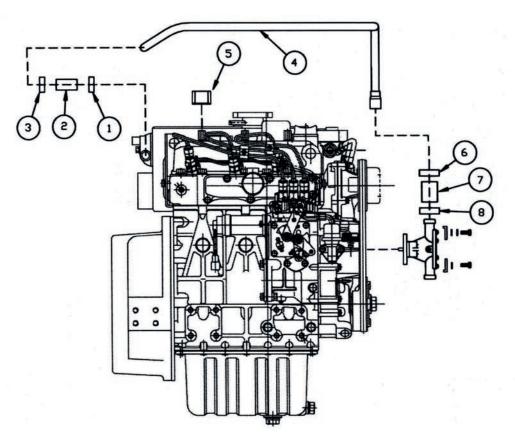
Ref.	Part No.	Description	Qty	Comments
1	207-61500	Jabsco sea water pump - complete	1	To July 2006
2	207-79630	Impeller	1	
3	207-04206	Sea water pump end cover 'O' ring	1	
4	207-00138/01	Sea water pump end cover kit	1	
5	207-04207	Sea water pump end cover plate screw	3	
6	207-01134	Sea water pump cam	1	3 screw - From March 2004 to July 2006
7	207-01322	Sea water pump cam screw	1	
8	207-02239	Sea water pump lip seal	1	
9	207-01060	Sea water pump shaft	1	
10	AK/MINI/HE/SWPI/001	Sea water pump service kit	1	
11	207-00507	Sea water pump end cover plate	1	
12	207-62600	Sea water pump end cover gasket	1	6 screw - To March 2004
13	207-00062	Sea water pump end cover plate screw	6	o sciew - 10 Marcii 2004
14	207-61470	Sea water pump service kit	1	
15	202-01382	Sea water pump clamp	1	Pair



Johnson 1" 12 Volt Clutched Pump

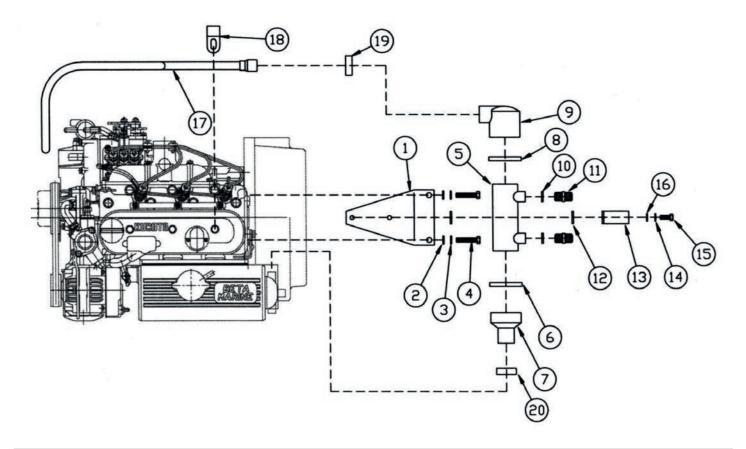


Ref.	Part No.	Description	Qty	Comments
1	207-07685	Sea water pump - complete	1	
2	207-10709	Impeller kit	1	
3	207-09856	Electro magnetic 12v clutch & 1 x SPB pulley	1	
4	207-07685/01	Electro magnetic 12v clutch & 2 x SPB pulley	1	



Ref.	Part No.	Description	Qty	Comments
4	212-98464	Stainless steel hose clip 22-30mm	1	From October 2002
	212-98462	Stainless steel hose clip 17-25mm		To October 2002
2	218-99249	7/8" ID (22mm) water hose	0.06	From October 2002
Z	218-99390	5/8" ID (15mm) water hose	0.06m	To October 2002
3	212-98464	Stainless steel hose clip 22-30mm	1	To suit 22mm & 25mm manifold - From 2009
3	212-98462	Stainless steel hose clip 17-25mm] '	To suit 16mm manifold - To 2009
	209-09202			22mm - From June 2013
4	209-80310/22	Sea water cooling pipe	1	22mm - From October 2002 to June 2013
	209-80310			15mm - To October 2002
5	212-09281	Sea water cooling pipe clamp	1	From June 2013
5	212-99264	Sea water cooling pipe clip] '	15mm & 22mm - To June 2013
	212-98464	Stainless steel hose clip 22-30mm	1	From October 2002
6	212-98462	Stainless steel hose clip 17-25mm	_ '	To October 2002
7	218-99249	7/8" ID (22mm) water hose	0.06	From October 2002
/	218-99390	5/8" ID (15mm) water hose	0.06m	To October 2002
0	212-98464	Stainless steel hose clip 22-30mm	1	To suit 22mm & 25mm manifold - From 2009
8	212-98462	Stainless steel hose clip 17-25mm	1	To suit 16mm manifold - To 2009

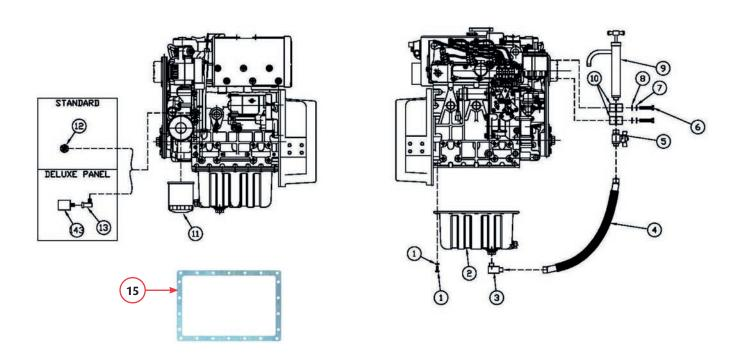
Beta 28 & 30 (non turbo) Sea Water System For Hydraulic Gearboxes



Ref.	Part No.	Description	Qty	Comments
1	202-00173	DC60 Oil cooler bracket	1	
2	217-99321	M10 Flat washer	2	
3	217-99320	M10 Spring washer	2	
4	217-99331	M10 x 50 x 1.25mm Set bolt	2	
5	210-91630	DC60 Gearbox oil cooler	1	Includes ref no 6, 7*, 9 & 10
6	212-00117	Stainless steel hose clip 45-60mm	1	
7	202-09177	Gearbox cooler end cap 22mm straight outlet	1	Blue silicon - From 2012
8	212-00117	Stainless steel hose clip 45-60mm	1	
9	210-04351	Gearbox cooler end cap 22mm 90° inlet	1	
10	212-99379	1/2" BSP Copper washer	2	
11	212-99383	1/2" BSP x 3/8" BSP M-M Adaptor	2	
12	212-01544	Rubber strip 3mm H x 25mm W x 80mm L	2	
13	212-06547	Oil cooler clamp	1	
14	217-99292	M8 Spring washer	2	
15	217-99301	M8 x 35mm Set bolt	2	
16	217-99293	M8 Flat washer	2	
17	209-09202	Con water cooling pipe	1	From June 2013
17	209-00175	Sea water cooling pipe	'	To June 2013
10	212-09281	Sea water cooling pipe clamp	1	From June 2013
18	212-99264	Sea water cooling pipe clip	1	To June 2013
19	212-98464	Stainless steel hose clip 22-30mm	1	
20	212-98464	Stainless steel hose clip 22-30mm	1	
		20		**** (7 7 2012

29

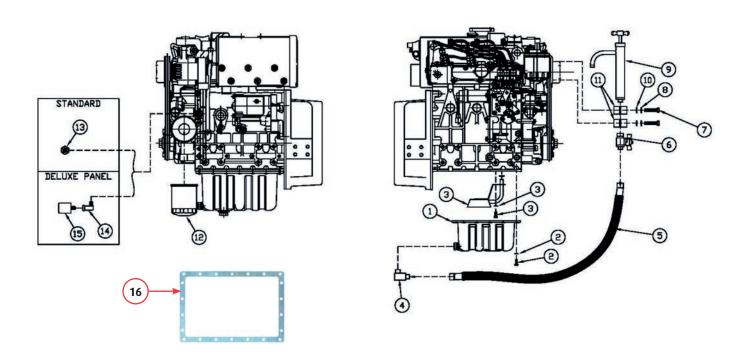
*Item ref no 7 - To 2012



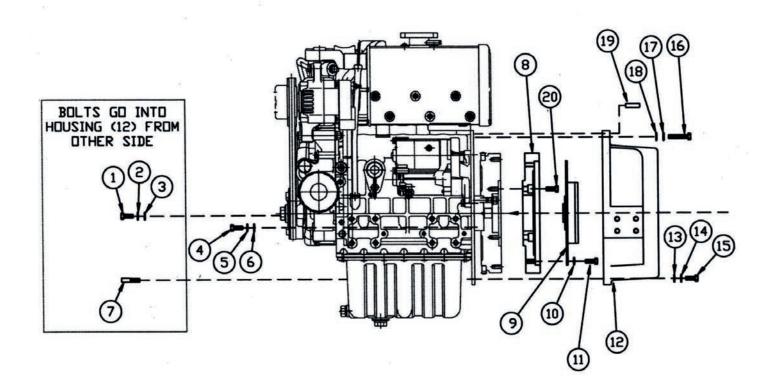
Ref.	Part No.	Description	Qty	Comments
1	600-02675	Sump bolt & washer	26	
2	600-02761	Standard oil sump	1	
3	210-91940	1/4" x 3/8" BSP M-M elbow	1	
4	210-94190	3/8" BSP STR-STR 480mm Sump pump drain pipe	1	
5	210-94530	3/8" BSP Sump drain pump tap	1	
6	217-99303	M8 x 50mm Set bolt	2	
7	217-99292	M8 Spring washer	2	
8	217-99294	M8 Penny washer	2	
9	210-80061	Sump drain pump	1	
10	212-00793	Sump drain pump clamp	2	
11	211-60390	Oil filter	1	
12	600-62670	Oil pressure switch	1	Not C Deluxe or CW panels
13	212-04355	1/8" BSPTM x 1/8" BSPF elbow	1	
14	200-94350	Oil pressure sender	1	For C Deluxe or CW panels
15	600-66170	Sump gasket	1	



Beta 28 & 30 (non turbo) Oil System Components



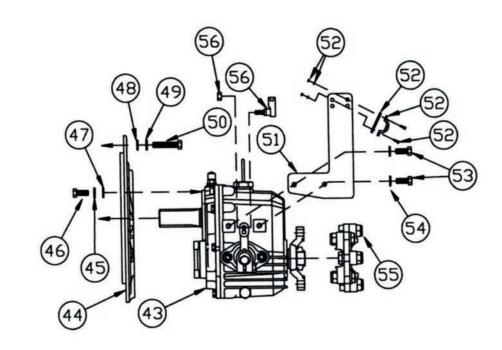
Ref.	Part No.	Description	Qty	Comments
1	AK/S5/5B3/PS1	Shallow sump kit	1	Includes sump, sump gasket, elbow & sump drain pump pipe
2	600-02675	Sump bolt & washer	26	
3	N/A	N/A	N/A	Part of ref no 1
4	210-91940	1/4" x 3/8" BSP M-M elbow	1	
5	210-94200	3/8" BSP STR-STR 640mm Sump pump drain pipe	1	
6	210-94530	3/8" BSP Sump drain pump tap	1	
7	217-99303	M8 x 50mm Set bolt	2	
8	217-99292	M8 Spring washer	2	
9	210-80061	Sump drain pump	1	
10	217-99294	M8 Penny washer	2	
11	212-00793	Sump drain pump clamp	2	
12	211-60390	Oil filter	1	
13	600-62670	Oil pressure switch	1	Not C Deluxe or CW panels
14	212-04355	1/8" BSPTM x 1/8" BSPF elbow	1	
15	200-94350	Oil pressure sender	1	For C Deluxe or CW panels
16	600-66170	Sump gasket	1	



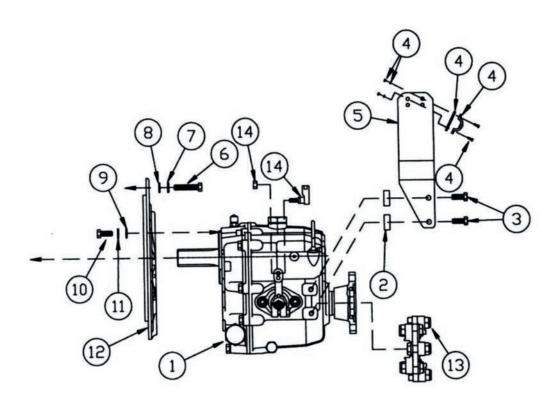
Ref.	Part No.	Description	Qty	Comments
1	217-99301	M8 x 35mm Set bolt	4	
2	217-99292	M8 Spring washer	4	
3	217-99293	M8 Flat washer	4	
4	217-99299	M8 x 25mm Set bolt	2	
5	217-99292	M8 Spring washer	2	
6	217-99293	M8 Flat washer	2	
7	217-00744	Flywheel housing location bolt	1	
8	202-0138/08	Inertia ring	1	Beta 28
9	206-91960	22-B-95 Driveplate	1	Beta 30
7	206-91950	22-B-60 Driveplate	'	Beta 28
10	N/A	N/A	N/A	
11	217-99309	M8 x 16mm Socket cap bolt	6	
12	208-85780/04	Flywheel housing	1	
13	217-99293	M8 Flat washer	2	
14	217-99292	M8 Spring washer	2	
15	217-99300	M8 x 30mm Set bolt	2	
16	217-99330	M10 x 40 x 1.25mm Set bolt	2	
17	217-99320	M10 Spring washer	2	
18	217-99321	M10 Flat washer	2	
19	217-99317	M8 x 24mm Dowell	2	
20	217-99335	M10 x 25 x 1.25mm Socket cap bolt	6	



Beta 28 & 30 (non turbo) TMC40 Mechanical Gearbox



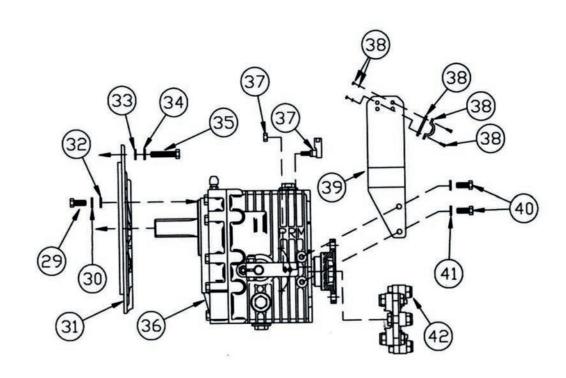
Ref.	Part No.	Description	Qty	Comments
43	204-91690	TMC40 R2	1	
43	204-91671	TMC40 R2.6] '	
44	205-60990	Adaptor plate	1	
45	217-99292	M8 Spring washer	4	
46	217-99298	M8 x 20mm Set bolt	2	
46	217-99299	M8 x 25mm Set bolt	4	
47	217-99293	M8 Flat washer	6	
48	217-99321	M10 Flat washer	6	
49	217-99320	M10 Spring washer	6	
50	217-99325	M10 x 25mm Set bolt	6	
51	202-61582/01	Gearbox morse control bracket	1	Vertical
52	212-99241/01	Saddle clamp fitting kit	1	
53	217-99297	M8 x 16mm Set bolt	2	
54	217-99292	M8 Spring washer	2	
55	212-93690	Flexible coupling	1	
56	212-07665	Clevis connector		From October 2015
50	212-99240/01	Ball joint z/p steel		To October 2015



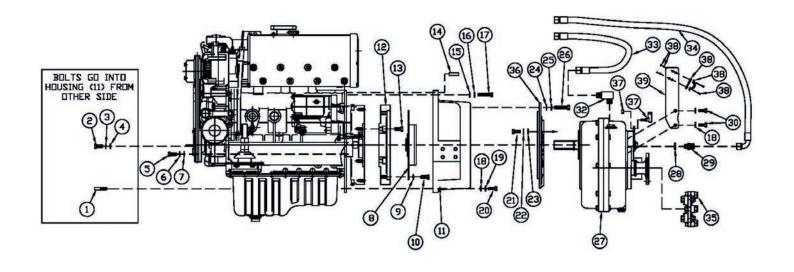
Ref.	Part No.	Description	Qty	Comments
	204-02479	TMC60 R1.5		
	204-91680	TMC60 R2		
1	204-01627	TMC60 R2.5	1	
	204-01192	TMC60 R2.94		
	204-07724	TMC60A R2		Down angle
	204-07928	TMC60A R2.45		Down angle
2	201-01204	Spacer 7mm	2	
3	217-02585	M8 x 25mm Countersunk set bolt	2	
4	212-99241/01	Saddle clamp fitting kit	1	
5	202-05129	Gearbox morse control bracket	1	
6	217-99325	M10 x 25mm Set bolt	6	
7	217-99320	M10 Spring washer	6	
8	217-99321	M10 Flat washer	6	
9	217-99293	M8 Flat washer	6	
10	217-99298	M8 x 20mm Set bolt	2	
10	217-99299	M8 x 25mm Set bolt	4	
11	217-99292	M8 Spring washer	4	
12	205-60990	Adaptor plate	1	
13	212-93690	Flexible coupling	1	
14	212-07665	Clevis connector	1	From October 2015
14	212-99240/01	Ball joint z/p steel	'	To October 2015



Beta 28 & 30 (non turbo) PRM90 & PRM125 Mechanical Gearbox




Ref.	Part No.	Description	Qty	Comments
29	217-99298	M8 x 20mm Set bolt	2	
29	217-99299	M8 x 25mm Set bolt	4	
30	217-99292	M8 Spring washer	4	
31	205-60990	Adaptor plate	1	
32	217-99293	M8 Flat washer	6	
33	217-99321	M10 Flat washer	6	
34	217-99320	M10 Spring washer	6	
35	217-99325	M10 x 25mm Set bolt	6	
	204-10396	PRM90 D2		Supersedes PRM80 D2
	204-10642	PRM90 D2.5		Supersedes PRM80 D2.5
36	204-10397	PRM125 D2	1	Supersedes PRM120 D2
	204-10773	PRM125 D2.5		Supersedes PRM120 D2.5
	204-11039	PRM125 D3		Supersedes PRM120 D3
37	212-07665	Clevis connector	1	From October 2015
3/	212-99240/01	Ball joint z/p steel	1	To October 2015
38	212-99241/01	Saddle clamp fitting kit	1	
39	202-05129	Gearbox morse control bracket	1	
40	217-99298	M8 x 20mm Set bolt	2	
41	217-99292	M8 Spring washer	2	
42	212-93690	Flexible coupling	1	





Beta 28 & 30 (non turbo) PRM150 Hydraulic Gearbox

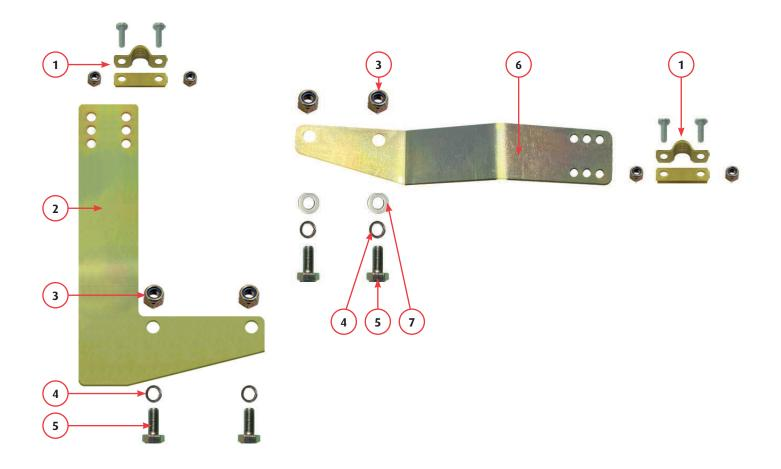
Ref.	Part No.	Description	Qty	Comments
1	217-00744	Flywheel housing location bolt	1	
2	217-99301	M8 x 35mm Set bolt	4	
3	217-99292	M8 Spring washer	4	
4	217-99293	M8 Flat washer	4	
5	217-99299	M8 x 25mm Set bolt	2	
6	217-99292	M8 Spring washer	2	
7	217-99293	M8 Flat washer	2	
	206-02094			Beta 28
8	206-07584	Driveplate SAE 6.5	1	Beta 30 - From August 2021
	206-91885			Beta 30 - To August 2021
9	N/A	N/A	N/A	
10	217-99309	M8 x 16mm Socket cap bolt	6	
11	208-85780/04	Flywheel housing	1	
12	202-01383/08	Inertia ring	1	Beta 28 and from August 2021
13	217-99335	M10 x 25 x 1.25mm Socket cap bolt	6	Beta 30
14	217-99317	M8 x 24mm Dowell	2	
15	217-99321	M10 Flat washer	2	
16	217-99320	M10 Spring washer	2	
17	217-99330	M10 x 40 x 1.25mm Set bolt	2	
18	217-99293	M8 Flat washer	2	
19	217-99292	M8 Spring washer	2	
20	217-99300	M8 x 30mm Set bolt	2	
21	217-99298	M8 x 20mm Set bolt	2	
Z I	217-99299	M8 x 25mm Set bolt	4	
22	217-99292	M8 Spring washer	4	
23	217-99293	M8 Flat washer	6	
24	217-99321	M10 Flat washer	6	
25	217-99320	M10 Spring washer	6	
26	217-99325	M10 x 25mm Set bolt	6	
	204-00911	PRM150 D1.5		
27	204-91920	PRM150 D2	1	
	204-91700	PRM150 D3		
28	N/A	N/A	N/A	Now part of ref no 34
29	,	,	11/7	1 140 vv part of fer file 34
30	217-99301	M8 x 35mm Set bolt	2	
31	217-99292	M8 Spring washer	2	
32	210-91940	1/4" x 3/8" BSP M-M elbow	1	
33	210-94220	3/8" BSP 450mm 90°- ST Sump pump drain pipe	1	
34	210-04948	3/8" BSP 490mm 90°- 1/4" BSP banjo sump pump drain pipe	1	
35	212-93690	Flexible coupling	1	
36	205-92480	Adaptor plate	1	
37	212-99240/01	Ball joint z/p steel	1	
38	212-99241/01	Saddle clamp fitting kit	1	
39	202-94100	Gearbox morse control bracket	1	




Ref.	Part No.	Description	Qty	Comments
1	212-99241/01	Saddle clamp fitting kit	1	
2	202-05129	PRM vertical morse control bracket	1	
3	217-99315	M8 x 20mm Countersunk set screw	2	
4	202-05208	PRM horizontal morse control bracket	1	




Beta 28 & 30 (non turbo) TMC40 Morse Control Brackets



Ref.	Part No.	Description	Qty	Comments
1	212-99241/01	Saddle clamp fitting kit	1	
2	202-61582/01	TMC40 vertical morse control bracket	1	
3	217-06472	M8 Nyloc half nut	2	
4	217-99292	M8 Spring washer	2	Only required up to April 2007
5	217-99297	M8 x 16mm Bolt set	2	Only required up to April 2007
6	202-09311	TMC40 horizontal morse control bracket	1	
7	217-99293	M8 Flat washer	2	

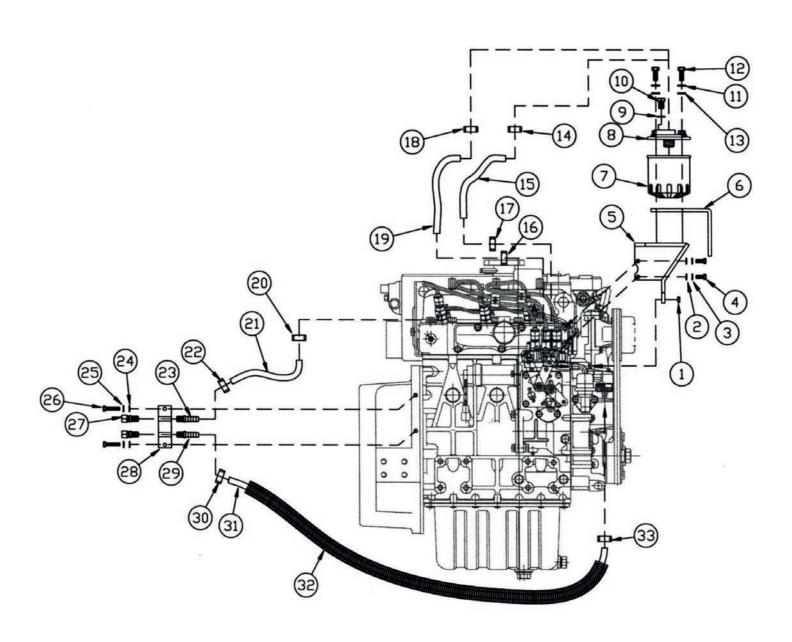




Ref.	Part No.	Description	Qty	Comments
1	212-99241/01	Saddle clamp fitting kit	1	
2	202-05129	TMC60 vertical morse control bracket	1	
3	201-01204	M8 7mm Spacer	2	
4	217-02482	M8 x 25mm Countersunk set screw	2	
5	202-94100	PRM150 vertical morse control bracket	1	
6	217-99301	M8 x 35mm Set bolt	2	
7	217-99292	M8 Spring washer	2	



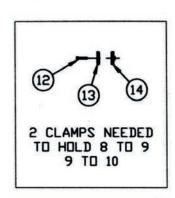
This page is intentionally blank.

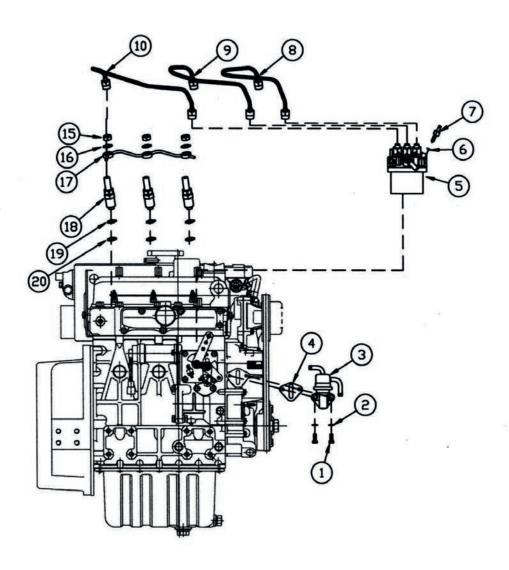




Beta 28 & 30 (non turbo) Fuel System Components

Ref.	Part No.	Description	Qty	Comments
1	217-00052	M6 Nut	1	
2	217-99276	M6 Flat washer	2	
3	217-99275	M6 Spring washer	2	
4	217-99282	M6 x 25mm Set bolt	2	
5	202-62160	Fuel filter bracket	1	
6	202-90320	Sump pump bracket	1	
7	211-60210	Fuel filter	1	Heat exchanger cooled
/	211-02817	ruei iiitei	1	Keel cooled
8	600-80290	Fuel filter assembly	1	Heat exchanger cooled
0	600-01039	Tuel linei assembly	'	Keel cooled
9	N/A	N/A	N/A	Now part of ref no 8
10	N/A	N/A	IN/ A	Now part of fer flo 8
11	217-99292	M8 Spring washer	2	
12	217-99298	M8 x 20mm Set bolt	2	
13	217-99293	M8 Flat washer	2	
14	212-02826	Stainless steel hose clip type 15	1	
15	212-02423	8mm bore fuel hose	0.27m	ISO7480 Class A1
16	212-02826	Stainless steel hose clip type 15	1	
17	212-02826	Stainless steel hose clip type 15	1	
18	212-02826	Stainless steel hose clip type 15	1	
19	212-02423	8mm bore fuel hose	0.30m	ISO7480 Class A1
20	212-04627	Stainless steel hose clip type 11	1	
21	218-02827	5mm bore fuel hose	0.23m	ISO7480 Class A1
22	212-04627	Stainless steel hose clip type 11	1	
23	212-03125	1/4" BSPT M x 3/16" Hose tail	1	
24	217-99276	M6 Spring washer	2	
25	217-99275	M6 Flat washer	2	
26	217-99283	M6 x 30mm Set bolt	2	
27	212-97112	8mm x 1/4" BSPT M Stud coupling	2	Not USA
21	212-99253	1/4" BSPT M x 5/16" Hose tail	2	USA only
28	202-01460	Fuel connection block	1	
29	212-99253	1/4" BSPT M x 5/16" Hose tail	2	
30	212-02826	Stainless steel hose clip type 15	1	
31	212-02423	8mm bore fuel hose	0.30m	ISO7480 Class A1
32	200-00709	8mm Fuel hose conduit	0.30m	
33	212-02826	Stainless steel hose clip type 15	1	

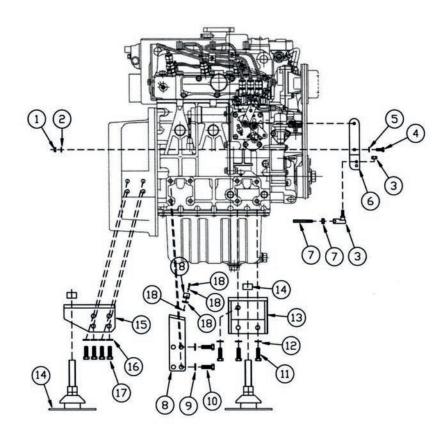


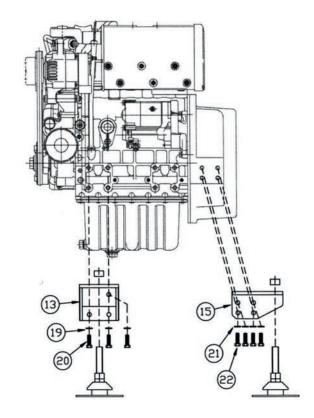




Beta 28 & 30 (non turbo) Fuel System Components

Ref.	Part No.	Description	Qty	Comments
1	217-00052	M6 Nut	1	
2	217-99275	M6 Spring washer	2	
3	600-67830	Fuel lift pump	1	
4	600-00065	Fuel lift pump gasket	1	
5	600-00245	Fuel injection pump	1	
6	600-00625	M6 Copper washer	1	
7	600-00536	Fuel return screw	1	
8	600-08075	Injector pipe A (1)	1	
9	600-08076	Injector pipe B (2)	1	
10	600-08077	Injector pipe C (3)	1	
11	N/A	N/A	N/A	
12	600-91803	Fuel clamp screw	2	Includes washer
13	600-91802	Fuel clamp unthreaded	2	
14	600-91801	Fuel clamp threaded	2	
15	600-01914	Fuel leak off injector nut	3	
16	600-00537	Fuel leak off rail gasket	3	
17	600-00547	Fuel leak off rail	3	
18	600-67740	Fuel injector	3	
19	600-00242	Fuel injector to cylinder head gasket	3	
20	600-01042	Fuel injector heat seal	3	



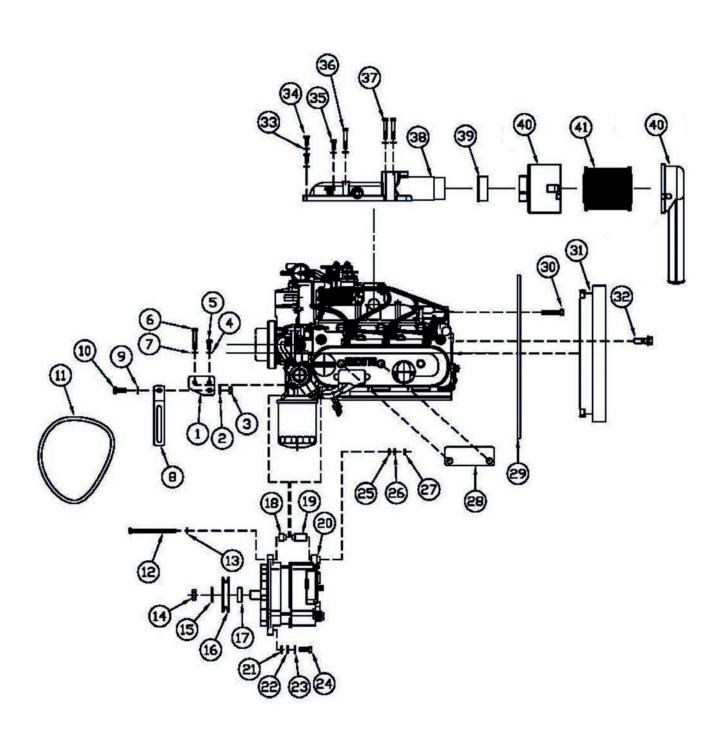




Beta 28 & 30 (non turbo) Speed Control Bracketry & Feet

Ref.	Part No.	Description	Qty	Comments
1	217-99278	M6 Nyloc nut	1	
2	217-99275	M6 Spring washer	1	
3	212-99240/01	Ball joint z/p steel	1	
4	217-99280	M6 x 16mm Set bolt	1	
5	217-99276	M6 Flat washer	1	
6	202-01722/01	Speed control lever	1	
	212-99990/02			2m in length
7	212-96070/01	Single lever control cable	2	3m in length
	212-99990			4m in length
8	202-01769	Speed control bracket	1	
9	217-99320	M10 Spring washer	2	
10	217-99329	M10 x 25 x 1.25mm Set bolt	2	
11	217-99329	M10 x 25 x 1.25mm Set bolt	3	
12	217-99320	M10 Spring washer	3	
12	202-88590S/05	Front starboard foot	1	
13	202-88590P/05	Front port foot	ı	
14	213-93440	Flexible mount	4	Trelleborg
1.5	202-88600S	Rear starboard foot	1	
15	202-88600P	Rear port foot	1	
16	217-99320	M10 Spring washer	4	
17	217-99326	M10 x 30mm Set bolt	4	
18	212-99241/01	Saddle clamp fitting kit	1	
19	217-99320	M10 Spring washer	3	
20	217-99329	M10 x 25 x 1.25mm Set bolt	3	
21	217-99320	M10 Spring washer	4	
22	217-99326	M10 x 30mm Set bolt	4	
23	600-00580	Water drain tap	1	



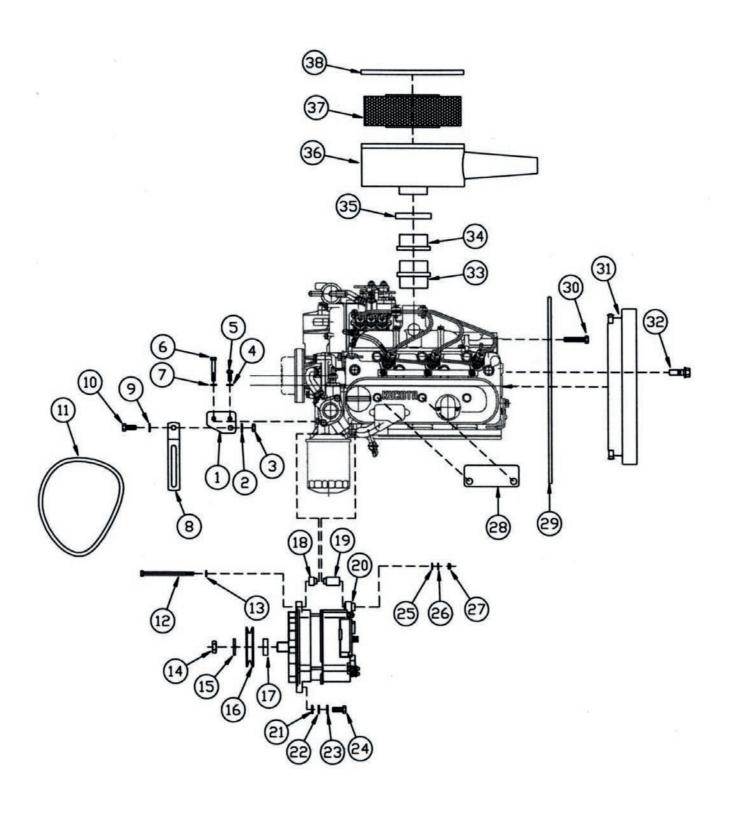




Beta 28 & 30 (non turbo) Alternators & Air Intake System For Mechanical Gearboxes - From June 2003

Ref.	Part No.	Description	Qty	Comments
1	202-61400	Alternator arm plate	1	
2	217-99293	M8 Flat washer	1	
3	217-99296	M8 Nyloc nut	1	
4	217-99275	M6 Spring washer	1	
5	217-99280	M6 x 16mm Set bolt	1	
6	217-99287	M6 x 55mm Bolt	1	
7	217-99275	M6 Spring washer	1	
8	212-96260	Alternator arm	1	
9	217-99293	M8 Flat washer	1	
10	217-99298	M8 x 20mm Set bolt	1	
11	Drive belt	For options available	1	Please refer to page 2
12	217-99308	M8 x 130mm Bolt	1	
13	217-99293	M8 Flat washer	1	
14				
15	N/A	N/A	N/A	Now part of alternator
17	200-91720/01	Alternator gullou	1	V drive pulley
16	201-02251	Alternator pulley	1	PolyVee drive pulley
17	200-91745	Spacer	1	
18	201-58920	65/70 Amp short alternator spacer	1	
19	201-58910	65/70 Amp long alternator spacer	1	
20	Alternator	For options available	1	Please refer to page 2
21	217-99294	M8 Penny washer	1	
22	217-99294	M8 Penny washer	1	
23	217-99292	M8 Spring washer	1	
24	217-99299	M8 x 25mm Set bolt	1	
25	217-99293	M8 Flat washer	1	
26	217-99292	M8 Spring washer	1	
27	217-99295	M8 Nut	1	
28	202-97570	Label plate	1	
29	600-00630/4	Flywheel backplate	1	
30	600-02680	Flywheel backplate bolt	8	
31	600-00630/3	Flywheel	1	
32	600-02100	Flywheel bolt	6	
33	217-99275	M6 Spring washer	6	
	217-99276	M6 Flat washer	0	
34	217-99283	M6 x 30mm Set bolt	2	
35	217-99283	M6 x 30mm Set bolt	1	
36	217-99286	M6 x 50mm Set bolt	1	
37	217-03470	M6 x 70mm Set bolt	2	
38	201-05635	Rear mount air filter inlet manifold	1	
39	212-00117	Stainless steel hose clip 45-60mm	1	
40	211-08130	Air filter assembly	1	From March 2011
40	211-93700	All litter assertions	'	2 Clamp - To March 2011 - No longer available
41	211-08132	Air filter element	1	From March 2011
71	211-62950	7.11 Inter-ciefficht		2 Clamp - To March 2011

*And Mechanical Gearboxes - To June 2003

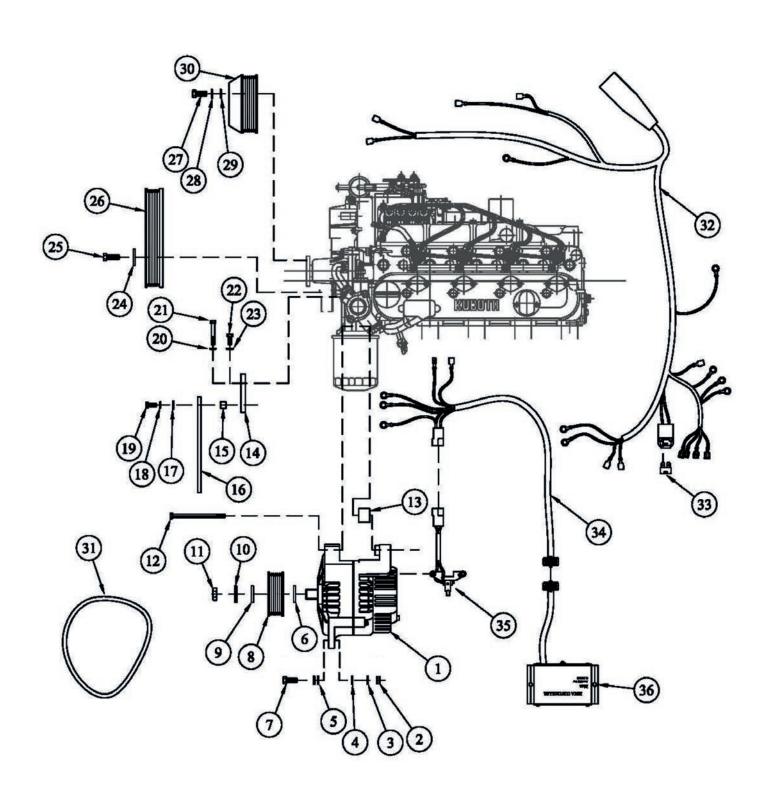




Beta 28 & 30 (non turbo) Alternators & Air Intake System For Hydraulic* Gearboxes - From September 2001

*And Mechanical Gearboxes - To June 2003

Ref.	Part No.	Description	Qty	Comments
1	202-61400	Alternator arm plate	1	
2	217-99293	M8 Flat washer	1	
3	217-99296	M8 Nyloc nut	1	
4	217-99275	M6 Spring washer	1	
5	217-99280	M6 x 16mm Set bolt	1	
6	217-99287	M6 x 55mm Bolt	1	
7	217-99275	M6 Spring washer	1	
8	212-96260	Alternator arm	1	
9	217-99293	M8 Flat washer	1	
10	217-99298	M8 x 20mm Set bolt	1	
11	Drive belt	For options available	1	Please refer to page 2
12	217-99308	M8 x 130mm Bolt	1	
13	217-99293	M8 Flat washer	1	
14	N1 / A	NI /A	NI/A	Now east of alternates
15	N/A	N/A	N/A	Now part of alternator
1.0	200-91720/01	Alternator gullar	1	V drive pulley
16	201-02251	- Alternator pulley	1	Polyvee drive pulley
17	200-91745	Spacer	1	
18	201-58920	65/70 Amp short alternator spacer	1	
19	201-58910	65/70 Amp long alternator spacer	1	
20	Alternator	For options available	1	Please refer to page 2
21	217-99294	M8 Penny washer	1	
22	217-99294	M8 Penny washer	1	
23	217-99292	M8 Spring washer	1	
24	217-99299	M8 x 25mm Set bolt	1	
25	217-99293	M8 Flat washer	1	
26	217-99292	M8 Spring washer	1	
27	217-99295	M8 Nut	1	
28	202-97570	Label plate	1	
29	600-00630/4	Flywheel backplate	1	
30	600-02680	Flywheel backplate bolt	8	
31	600-00630/3	Flywheel	1	
32	600-02100	Flywheel bolt	6	
33	201-98370	Air intake adaptor	1	To December 2010
34	212-99391	Air filter rubber grommet		
35	212-00118	Stainless steel hose clip 45-60mm	1	
	211-08130			For Data 20 C 20 uss
36	211-08131	Air filter assembly	1	For Beta 28 & 30 usage and timelines, please refer to page 2
	211-93700			amenics, piesse refer to page 2
	211-08132			
37	211-08133	Air filter element	1	
	211-61831			
38	N/A	N/A	N/A	Part of ref no 36






Beta 28 & 30 (non turbo) with 100/120 Amp Alternator & Optional Beta Controller - To 2012


Ref.	Part No.	Description	Qty	Comments
4	200-08183	120 Amp alternator	4	Suits 3 bolt manifold
1	200-03008	100 Amp alternator	1	Suits single bolt manifold
2	217-99295	M8 Nut	1	
3	217-99292	M8 Spring washer	1	
4	217-99293	M8 Flat washer	1	
5	217-99294	M8 Penny washer	1	
6	N/A	N/A	N/A	Part of ref no 1
7	217-99301	M8 x 35mm Set bolt	1	
0	201-22415	6K Alternator driven pulley 60mm diameter	1	120 Amp - From November 2020
8	201-02251	6K Alternator driven pulley 80mm diameter	1	
9				
10	N/A	N/A	N/A	Part of ref no 1
11				
12	217-03178	3/8" UNC x 4 ½" Socket cap bolt	1	
13	201-61801	Alternator spacer	1	
14	202-05437	100 Amp alternator arm spacer bracket	1	
15	201-58920/01	Spacer button	1	Machine down to 10mm OAL
16	202-01086	100 Amp alternator adjusting arm	1	
17	217-99293	M8 Flat washer	1	
18	217-99292	M8 Spring washer	1	
19	217-99299	M8 x 25mm Set bolt	1	
20	217-99275	M6 Spring washer	1	
21	217-99287	M6 x 55mm Bolt	1	
22	217-99280	M6 x 16mm Set bolt	1	
23	217-99275	M6 Spring washer	1	
24	217-99321	M10 Flat washer	3	
25	217-99329	M10 x 35 x 1,25mm Set bolt	3	
2.6	201-22415	120 Amp alternator drive pulley		From November 2020
26	212-02251	70, 100 & 120 Amp alternator drive pulley	1	120 Amp - To November 2020
27	217-99281	M6 x 20mm Set bolt	4	
28	217-99275	M6 Spring washer	4	
29	217-99276	M6 Flat washer	4	
30	201-05433	100 Amp alternator 6 grove water pump overpulley	1	
31	214-04618	100 Amp alternator 6PK polyvee belt	1	
32	200-60973/05	Standard engine harness	1	
33	200-00959	40 Amp Fuse Blade	1	
34	200-02737	Controller wiring loom	1	
35	200-02684	100 Amp alternator brush box	1	For Beta controller only
36	200-02580	Beta controller	1	
N/A	AK/S5H/120A/KS01	6PK Drive belt upgrade kit	1	Please refer to page 81
N/A	AK/S5H/120A/E02	120 Amp alternator & polyvee drive upgrade kit	1	Please refer to page 82

This page is intentionally blank.

Wiring Harness & Switches



Ref.	Part No.	Description	Qty	Comments
1	200-60973/05	Beta 28 & 30 engine harness	1	Includes fuse & relay - From January 2010
2	200-00959	40 Amp fuse blade	1	
3	200-57640	Relay 12 Volt 70A (33Ra)	1	
4	600-62670	Oil pressure switch	1	Not C Deluxe & CW panel
5	600-62820	Water temperature switch	1	From March 2007, Not C Deluxe & CW panel
6	200-01133	Water temperature sender switch 95°C 1/8" BSP	1	To March 2007, Not C Deluxe & CW panel
7	212-01480	3/8" BSPT Male x 1/8" BSP Female galvanised adaptor for 200-01133	1	Required if temperature sender is being fitted into 3/8" BSP thread
8	200-04588/01	1 metre extension harness	1	Not shown
9	200-04588/02	2 metre extension harness	1	Not shown
10	200-04588/03	3 metre extension harness	1	Not shown
11	200-04588/04	4 metre extension harness	1	Not shown
12	200-04588/05	5 metre extension harness	1	Not shown
13	200-04588/06	6 metre extension harness	1	Not shown
14	200-04588/08	8 metre extension harness	1	Not shown
15	200-04588/10	10 metre extension harness	1	Not shown
16	200-04588/15	15 metre extension harness	1	Not shown
17	AK/P/7j5/R002	Relay kit (for extension harnesses)	1	Not shown
18	200-10792/B	Flybridge Y harness	1	Not shown, additionally requires ref no 17



Ref.	Part No.	Description	Qty	Comments
1	N/A	Simple panel (complete with LED pack)	1	No Longer Available - use AK/2AS/KS01
2	600-00057	Kubota key switch - suits small key	1	To August 2008
3	600-00058	Kubota keys (small - pair)	1	To August 2008
4	200-00072	Panel stop button	1	
5	200-01295	LED Pack assembly & buzzer	1	SEASPEC Not shown
)	200-01296	LED Pack assembly & buzzer	ı	DOMESTIC Not shown
6	200-01288	A Panel LED type blank - suits 3 red & 1 green LED indicators	1	SEASPEC Facia only – check for availability
В	200-01291	A Panel LED type blank - suits 4 red & 1 green LED indicators		DOMESTIC Facia only – check for availability
7	200-00639	11 Way plug to suit male type spade	1	Not shown, refer to page 75
8	200-00048	Large shroud for 11 way plug	1	Not shown, refer to page 75
9	200-00047	Male spade for 11 way plug	11	Not shown, refer to page 75



A Panel – LAMP Type from May 2005



Ref.	Part No.	Description	Qty	Comments
1	AK/2AS/KS01	A panel with 3m loom	1	Complete
2	600-00057	Kubota key switch - suits small key	1	To August 2008
	600-00057/01	Kubota key switch - suits large key	l l	From August 2008
2	600-00058	Kubota keys (small - pair)	1	To August 2008
3	600-00058/01	Kubota keys (large - pair)	ļ ļ	From August 2008
4	200-00072	Panel stop button	1	
5	200-04657	Red 12V warning lamp & retaining clip	3	
6	200-04656	Green 12V power on lamp & retaining clip	1	
7	N/A	A Panel LAMP type blank	1	Facia only – check for availability
8	200-00639	11 Way plug to suit male type spade	1	Not shown, refer to page 75
9	200-00048	Large shroud for 11 way plug	1	Not shown, refer to page 75
10	200-00047	Male spade for 11 way plug	11	Not shown, refer to page 75
11	200-04655	Alarm board with buzzer	1	Not shown, refer to page 75




Ref.	Part No.	Description	Qty	Comments
1	200-00853	AB panel (excl. tachometer – ref no 3)	1	No Longer Available - use AK/2ABD/KSNT01
2	200-00072	Panel stop button	1	
3	200-02373	0-4000 rpm tachometer & hourmeter	1	VDO From March 2002 to May 2005 - No Longer Available
	200-00054	0-4000 rpm tachometer & hourmeter		DATCON To March 2002 - No Longer Available
4	600-00057	Kubota key switch - suits small key	1	To August 2008
5	600-00058	Kubota keys (small - pair)	1	Not shown, refer to page 75
6	200-01295	LED Pack assembly & buzzer		SEASPEC Not shown – check for availability
0	200-01296	LED Pack assembly & buzzer		DOMESTIC Not shown – check for availability
7	200-01289	AB Panel blank		SEASPEC Facia only – check for availability
_ ′	200-01292	AB Panel blank		DOMESTIC Facia only – check for availability
8	200-00639	11 Way plug to suit male type spade	1	Not shown, refer to page 75
9	200-00048	Large shroud for 11 way plug	1	Not shown, refer to page 75
10	200-00047	Male spade for 11 way plug	11	Not shown, refer to page 75

AB Panel – LAMP Type from May 2005



Ref.	Part No.	Description	Qty	Comments
1	AK/2ABD/KS01	AB panel with 3m loom	1	Complete
	AK/2ABD/KSNT01	AB panel with 3m loom	'	No tachometer
2	200-00072	Panel stop button	1	
	200-21242	0-5000 rpm tachometer with digital hour counter		OCEANLINK From November 2021
3	200-02373	0-4000 rpm tachometer with digital hour counter	1	VIEWLINE From January 2010 to November 2021
	200-02373	0-4000 rpm tachometer with hourmeter		OCEANLINE From 2002 to January 2010 - No Longer Available
4	600-00057	Kubota key switch - suits small key	1	To August 2008
4	600-00057/01	Kubota key switch - suits large key		From August 2008
5	600-00058	Kubota keys (small - pair)	1	To August 2008
3	600-00058/01	Kubota keys (large - pair)		From August 2008
6	200-04657	Red 12V warning lamp & retaining clip	4	
7	200-04656	Green 12V power on lamp & retaining clip	1	
8	N/A	AB Panel blank	1	Facia only – check for availability
9	200-00639	11 Way plug to suit male type spade	1	Not shown, refer to page 75
10	200-00048	Large shroud for 11 way plug	1	Not shown, refer to page 75
11	200-00047	Male spade for 11 way plug	11	Not shown, refer to page 75
12	200-04655	Alarm board with buzzer	1	Not shown, refer to page 75
13	200-87020	12V 28Ra 40Amp relay	1	Not shown, refer to page 75



Ref.	Part No.	Description	Qty	Comments
1	200-89421	ABV panel (excl. tachometer - ref no 12)	1	No Longer Available - use AK/2ABV/KSNT01
2	600-00057	Kubota key switch - suits small key	1	
3	600-00058	Kubota keys (small - pair)	1	Not shown, refer to page 75
4	200-00059	Warning lamp battery	1	No Longer Available
5	200-00060	Warning lamp oil	1	No Longer Available
6	200-00061	Warning lamp water	1	No Longer Available
7	200-00072	Panel stop button	1	
8	200-97490	12V bulb	3	Not shown
9	200-99433	12V DC buzzer	1	
10	200-98980	Panel diode pack	1	Not shown, refer to page 75
11	200-00042	ABV Panel blank	1	Facia only – check for availability
12	200-02373	0-4000 rpm tachometer & hourmeter	1	OCEANLINE From 2002 to January 2010 - No Longer Available
	200-00054	0-4000 rpm tachometer & hourmeter		DATCON To March 2002 - No Longer Available
13	200-00639	11 Way plug to suit male type spade	1	Not shown, refer to page 75
14	200-00048	Large shroud for 11 way plug	1	Not shown, refer to page 75
15	200-00047	Male spade for 11 way plug	11	Not shown, refer to page 75



ABV Panel – LAMP Type from May 2005




Ref.	Part No.	Description	Qty	Comments
1	AK/2ABV/KSOL501	ABV panel with 3m loom	1	Complete
	AK/2ABV/KSNT01	ABV panel with 3m loom		No tachometer
2	600-00057	Kubota key switch - suits small key	1	To July 2008
	600-00057/01	Kubota key switch - suits large key		From July 2008
3	600-00058	Kubota keys (small - pair)	1	To July 2008
	600-00058/01	Kubota keys (large - pair)		From July 2008
4	200-04657	Red 12V warning lamp & retaining clip	3	
5	200-04656	Green 12V power on lamp & retaining clip	1	
6	200-00072	Panel stop button	1	
	200-21242	0-5000 rpm tachometer with digital hour counter		OCEANLINK From June 2021
7	200-02373	0-4000 rpm tachometer with digital hour counter	1	VIEWLINE From January 2010 to June 2021
/	200-02373	0-4000 rpm tachometer & hourmeter		OCEANLINE From 2002 to January 2010 - No Longer Available
8	N/A	ABV Panel blank	1	Facia only – check for availability
9	200-00639	11 Way plug to suit male type spade	1	Not shown, refer to page 75
10	200-00048	Large shroud for 11 way plug	1	Not shown, refer to page 75
11	200-00047	Male spade for 11 way plug	11	Not shown, refer to page 75
12	200-04655	Alarm board with buzzer	1	Not shown, refer to page 75



Ref.	Part No.	Description	Qty	Comments
1	AK/2ABVW/KSOL51	ABVW panel with 3m loom	1	Complete
'	AK/2ABVW/KSNT01	ABVW panel with 3m loom	'	No tachometer
2	200-00072	Panel stop/start/heat button	3	
3	200-04657	Red 12V warning lamp & retaining clip	3	
4	200-04656	Green 12V power on lamp & retaining clip	1	
	200-21242	0-5000 rpm tachometer with digital hour counter		OCEANLINK From November 2021
5	200-02373	0-4000 rpm tachometer with digital hour counter	1	VIEWLINE From January 2010 to November 2021
	200-02373	0-4000 rpm tachometer & hourmeter		OCEANLINE From 2002 to January 2010 - No Longer Available
6	N/A	ABVW Panel blank	1	Facia only – check for availability
7	200-00639	11 Way plug to suit male type spade	1	Not shown, refer to page 75
8	200-00048	Large shroud for 11 way plug	1	Not shown, refer to page 75
9	200-00047	Male spade for 11 way plug	11	Not shown, refer to page 75
10	200-04655	Alarm board with buzzer	1	Not shown, refer to page 75
11	200-87020	12V 28Ra 40Amp relay	2	Not shown, refer to page 75
12	200-03466	Pektron diode	1	Not shown, refer to page 75
13	200-02618	Diode bridge	1	Not shown, refer to page 75



Service Kit to Suit ABVW Push Button Control Panels



Ref.	Part No.	Description	Qty	Comments
1	AK/2ABVW/RKS01	ABVW panel service kit	1	



Ref.	Part No.	Description	Qty	Comments
1	200-05408	B Panel with temperature gauge (excl. tachometer - ref no 12)	1	From February 2003 - No Longer Available use AK/2BT/KSNT0
1	200-60952	B Panel with voltmeter (excl. tachometer - ref no 12)		To February 2003
2	600-00057	Kubota key switch - suits small key	1	To July 2008
3	600-00058	Kubota keys (small - pair)	1	To July 2008
4	200-00059	Warning lamp battery	1	No Longer Available
5	200-00060	Warning lamp oil	1	No Longer Available
6	200-00061	Warning lamp water	1	No Longer Available
7	200-00072	Panel stop button	1	
8	200-97490	12V bulb	3	Not shown
9	200-99433	12V DC buzzer	1	Not shown, refer to page 75
10	200-98980	Panel diode pack	1	Not shown, refer to page 75
11	200-00043	B Panel blank	1	Facia only – check for availability
12	200-02373	0-4000 rpm tachometer & hourmeter	1	OCEANLINE From 2002 to January 2010 - No Longer Available
	200-00054	0-4000 rpm tachometer & hourmeter		DATCON To March 2002 - No Longer Available
13	200-91400	Water temperature gauge		From February 2003
13	200-91390	Voltmeter gauge		To February 2003
14	200-00639	11 Way plug to suit male type spade	1	Not shown, refer to page 75
15	200-00048	Large shroud for 11 way plug	1	Not shown, refer to page 75
16	200-00047	Male spade for 11 way plug	11	Not shown, refer to page 75

B Panel – LAMP Type from May 2005




Ref.	Part No.	Description	Qty	Comments
1	AK/2BT/KS051	B Panel with temperature gauge & 3m loom	1	Complete - From May 2005
	AK/2BT/KSNT01	B Panel with temperature gauge & 3m loom	I	No tachometer - From June 2021
2	600-00057	Kubota key switch - suits small key	1	To July 2008
4	600-00057/01	Kubota key switch - suits large key	!	From July 2008
3	600-00058	Kubota keys (small - pair)	1	To July 2008
3	600-00058/01	Kubota keys (large - pair)		From July 2008
4	200-04657	Red 12V warning lamp & retaining clip	3	
5	200-04656	Green 12V power on lamp & retaining clip	1	
6	200-00072	Panel stop button	1	
	200-21242	0-5000 rpm tachometer with digital hour counter		OCEANLINK From July 2021
7	200-02373	0-4000 rpm tachometer with digital hour counter	1	VIEWLINE From January 2010 to July 2021
/	200-02373	0-4000 rpm tachometer & hourmeter	'	OCEANLINE From 2002 to January 2010 - No Longer Available
8	200-96200	Water temperature gauge	1	
9	N/A	B Panel blank	1	Facia only – check for availability
10	200-04655	Alarm board with buzzer	1	Not shown, refer to page 75
11	200-00639	11 Way plug to suit male type spade	1	Not shown, refer to page 75
12	200-00048	Large shroud for 11 way plug	1	Not shown, refer to page 75
13	200-00047	Male spade for 11 way plug	11	Not shown, refer to page 75



Ref.	Part No.	Description	Qty	Comments
1	AK/2BTW/KS001	BW Panel with temperature gauge & 3m loom	1	Complete
'	AK/2BTW/NT/KS31	BW Panel with temperature gauge & 3m loom] '	No tachometer
2	200-00072	Panel stop/start/heat button	3	
3	200-04657	Red 12V warning lamp & retaining clip	3	
4	200-04656	Green 12V power on lamp & retaining clip	1	
	200-21242	0-5000 rpm tachometer with digital hour counter		OCEANLINK From December 2021
5	200-02373	0-4000 rpm tachometer with digital hour counter	1	VIEWLINE From January 2010 to December 2021
	200-02373	0-4000 rpm tachometer & hourmeter		OCEANLINE From 2002 to January 2010 - No Longer Available
6	200-96200	Water temperature gauge	1	
7	200-00639	11 Way plug to suit male type spade	1	Not shown, refer to page 75
8	200-00048	Large shroud for 11 way plug	1	Not shown, refer to page 75
9	200-00047	Male spade for 11 way plug	11	Not shown, refer to page 75
10	200-04655	Alarm board with buzzer	1	Not shown, refer to page 75
11	200-87020	12V 28Ra 40Amp relay	2	Not shown, refer to page 75
12	200-03466	Pektron diode	1	Not shown, refer to page 75
13	200-02618	Diode bridge	1	Not shown, refer to page 75
14	AK/2ABVW/RKS01	ABVW panel service kit	1	Not shown, refer to page 63

Deluxe C Panel – SeaSpec 4 LAMP Type to May 2005



Ref.	Part No.	Description	Qty	Comments
1	200-00854	C Deluxe Panel - SeaSpec 4 Lamp (Excl. gauges & loom see ref no 7, 8, 9, 10 & 16)	1	No Longer Available - use AK/2CD/KSNT01 (No tachometer)
2	200-00072	Panel stop button	1	
3	200-00073	Murphy key switch	1	
4	200-98965	Murphy keys (pair)	1	Not shown, refer to page 75
5	200-01295	LED Pack assembly & buzzer - SeaSpec 4 Lamp	1	Not shown – Check for availability
6	200-01290	C Deluxe panel blank (SeaSpec 4 Lamp)	1	Facia only – Check for availability
7	200-02373	0-4000 rpm tachometer & hourmeter	1	OCEANLINE From March 2002 to May 2005 - No Longer Available
	200-00054	0-4000 rpm tachometer & hourmeter		DATCON To March 2002 - No Longer Available
8	200-96190	Oil pressure gauge	1	
9	200-96200	Water temperature gauge	1	
10	200-96210	Voltmeter gauge	1	
11	212-04355	1/8" BSP male x female elbow	1	
12	200-94350	Oil pressure sender	1	
13	200-91980	Water temperature sender adaptor	1	Alternatively you can use 1/8" sender
14	200-94360	Water temperature sender	1	200-08248 & adaptor 212-01480
15	200-93830	Murphy deluxe 3m connecting loom	1	Not shown
16	200-00046	11 Way socket to suit female type spade	1	Not shown, refer to page 75
17	200-00181	Female spade for 11 way plug	11	Not shown, refer to page 75



Ref.	Part No.	Description	Qty	Comments
1	200-00851	C Deluxe Panel – SeaSpec 5 Lamp (Excl. gauges & loom - ref no 7, 8, 9, 10 & 16)	1	No Longer Available - use AK/2CD/KSNT01 (No tachometer)
2	200-00072	Panel stop button	1	
3	200-00073	Murphy key switch	1	
4	200-98965	Murphy keys (pair)	1	Not shown, refer to page 75
5	200-01296	LED Pack assembly & buzzer (SeaSpec 5 Lamp)	1	Not shown – check for availability
6	200-01293	C Deluxe panel blank (SeaSpec 5 Lamp)	1	Facia only – check for availability
7	200-02373	0-4000 rpm tachometer & hourmeter	1	OCEANLINE From March 2002 to May 2005 - No Longer Available
	200-00054	0-4000 rpm tachometer & hourmeter		DATCON To March 2002 - No Longer Available
8	200-96190	Oil pressure gauge	1	
9	200-96200	Water temperature gauge	1	
10	200-96210	Voltmeter gauge	1	
11	212-04355	1/8" BSP male x female elbow	1	
12	200-94350	Oil pressure sender	1	
13	200-91980	Water temperature sender adaptor	1	Alternatively you can use 1/8" sender
14	200-94360	Water temperature sender	1	200-08248 & adaptor 212-01480
15	200-93830	Murphy deluxe 3m connecting loom	1	Not shown
16	200-00046	11 Way socket to suit female type spade	1	Not shown, refer to page 75
17	200-00181	Female spade for 11 way plug	11	Not shown, refer to page 75

Deluxe C Panel – SeaSpec 5 LAMP Type from May 2005




Ref.	Part No.	Description	Qty	Comments		
1	AK/2CD/KSOL51	C Deluxe Panel - Domestic 5 Lamp	1	3m extension harness not included - see ref no 17		
	AK/2CD/KSNT01	C Deluxe Panel - Domestic 5 Lamp (No tachometer)	'	3m extension harness not included - see ref no 17		
2	200-00072	Panel stop button	1			
3	600-00057	Kubota key switch - suits small key	- 1	To July 2008		
)	600-00057/01	Kubota key switch - suits large key] '	From July 2008		
4	600-00058	Kubota keys (small - pair)	- 1	To July 2008		
4	600-00058/01	Kubota keys (large - pair)] '	From July 2008		
5	200-04657	Red 12V warning lamp & retaining clip	4			
6	200-04656	Green 12V power on lamp & retaining clip	1			
7	N/A	C Deluxe panel blank (Domestic 5 Lamp)	1	Facia only – check for availability		
	200-21242	0-5000 rpm tachometer with digital hour counter		OCEANLINK From June 2021		
8	200-02373	0-4000 rpm tachometer with digital hour counter	1	VIEWLINE From January 2010 to June 2021		
	200-02373	0-4000 rpm tachometer & hourmeter		OCEANLINE From 2002 to January 2010 - No Longer Available		
9	200-96190	Oil pressure gauge	1			
10	200-96200	Water temperature gauge	1			
11	200-96210	Voltmeter gauge	1			
12	212-04355	1/8" BSP male x female elbow	1			
13	200-94350	Oil pressure sender	1			
14	200-91980	Water temperature sender adaptor	1	Alternatively you can use 1/8" sender		
15	200-94360	Water temperature sender	1	200-08248 & adaptor 212-01480		
16	200-04588/03	3m extension harness	1	Not shown		
17	200-00639	11 Way plug to suit male type spade	1	Not shown, refer to page 75		
18	200-00047	Male spade for 11 way plug	11	Not shown, refer to page 75		
19	200-04583/5W	Domestic charge load resistor	1	Fits on rear of domestic charge lamp		

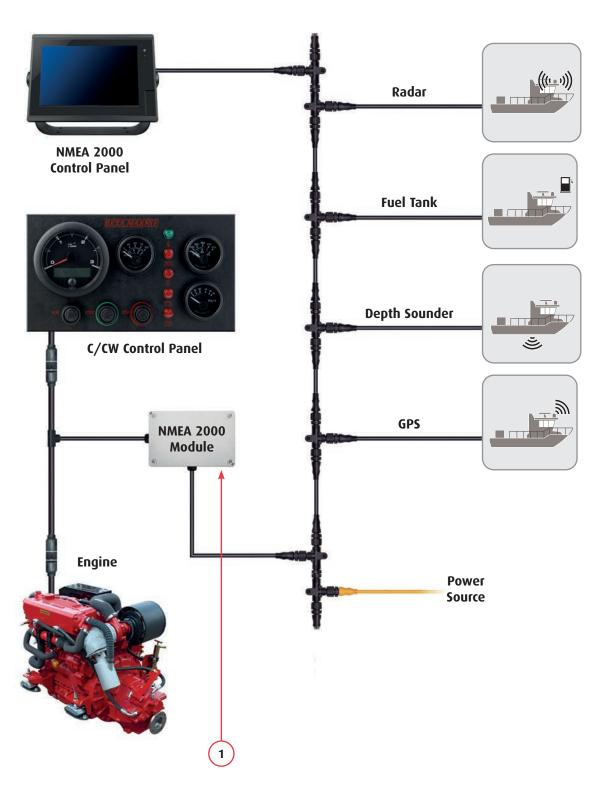


Ref.	Part No.	Description	Qty	Comments
1	AK/2CW/KSOL31	CW Panel – Domestic 5 Lamp	-1	3m extension harness not included - see ref no 14
	AK/2CW/KSNT01	CW Panel – Domestic 5 Lamp (No tachometer)] '	3m extension harness not included - see ref no 14
2	200-00072	Panel stop/start/heat button	3	
3	200-04657	Red 12V warning lamp & retaining clip	3 or 4	
4	200-04656	Green 12V power on lamp & retaining clip	1	
5	200-01293P	CW panel blank - Domestic 5 Lamp	1	Facia only – check for availability
	200-21242	0-5000 rpm tachometer with digital hour counter		OCEANLINK From June 2021
6	200-02373	0-4000 rpm tachometer with digital hour counter	1	VIEWLINE From January 2010 to June 2021
	200-02373	0-4000 rpm tachometer & hourmeter		VDO From 2002 to January 2010 - No Longer Available
7	200-96190	Oil pressure gauge	1	
8	200-96200	Water temperature gauge	1	
9	200-96210	Voltmeter gauge	1	
10	212-04355	1/8" BSP male x female elbow	1	
11	200-94350	Oil pressure sender	1	
12	200-91980	Water temperature sender adaptor	1	Alternatively you can use 1/8" sender
13	200-94360	Water temperature sender	1	200-08248 & adaptor 212-01480
14	200-04588/03	3m extension harness	1	Not shown
15	200-00639	11 Way plug to suit male type spade	1	Not shown, refer to page 75
16	200-00047	Male spade for 11 way plug	11	Not shown, refer to page 75
17	200-10135	Diode pack to suit CW panel from December 2015	1	Not shown, refer to page 75

Digital D Panel



Ref.	Part No.	Description	Qty	Comments	
1	AK/P/2D/KS01	D-Digital Panel	1	Requires 3m extension harness and senders - see ref no 4, 5, 6, 7 & 8	
2	200-09347	Illuminated rocker switch	1		
3	200-00072	Panel stop/start/heat button	3		
4	200-04588/03	3m extension harness	1	Not shown	
5	212-99397	1/8" BSP male x female elbow	1		
6	200-94350	Oil pressure sender	1		
7	200-91980	Water temperature sender adaptor	1	Alternatively you can use 1/8" sender	
8	200-94360	Water temperature sender	1	200-08248 & adaptor 212-01480	



Ref.	Part No.	Description	Qty	Comments
1	AK/P/2D/i01	NMEA 2000 Module for use with C Deluxe & CW panels	1	

BETA MARINE

Panel Gauges and Senders




Ref.	Part No.	Description	Qty	Comments
	200-21242	0-5000 rpm tachometer with digital hour counter	1	OCEANLINK From June 2021
	200-02373	0-4000 rpm tachometer with digital hour counter	1	VIEWLINE From January 2010 to June 2021
1	200-02373	0-4000 rpm tachometer & hourmeter	1	OCEANLINE From 2002 to January 2010 - No Longer Available
	200-00054	0-4000 rpm tachometer & hourmeter	1	DATCON To March 2002 - No Longer Available
2	200-08011	Oil pressure gauge	1	VDO VIEWLINE
	200-91380	Oil pressure gauge	1	DATCON
3	200-07981	Water temperature gauge	1	VDO VIEWLINE
	200-91390	Water temperature gauge	1	DATCON
4	200-07980	Voltmeter gauge	1	VDO VIEWLINE
4	200-91400	Voltmeter gauge	1	DATCON
5	200-90000	Hourmeter gauge	1	FOZMULA
6	200-01392	Gauge bulb 12V	1	DATCON
7	212-99397	1/8" BSP male x female elbow	1	
8	212-01480	3/8" BSPT M x 1/8" F adaptor tail	1	
9	200-62680	0-5 Bar switch/sender	1	
10	200-01133	Water temperature switch/sender 95°C	1	
11	200-04805	Red tachometer 12v bulb	2	VDO Not shown
12	200-96220	Tachometer bulb 12V	1	DATCON Not shown
13	200-07664	8 Pin gauge connector	1	VIEWLINE Not shown



Ref.	Part No.	Description	Qty	Comments
1	200-22729	12 Pin connector	1	For OCEANLINK gauges
2	200-07664	8 Pin connector	1	For VIEWLINE gauges
3	200-08875	Calibration wiring harness	1	For VIEWLINE tachometers
4	200-07664-OL	8 Pin connector	1	To suit OCEANLINE replacement
5	200-10381	OCEANLINE conversion harness	1	To suit VIEWLINE panel
6	200-10091B	Replacement 52mm bezel	1	For VIEWLINE gauges
7	200-10090B	Replacement 85mm bezel	1	For VIEWLINE tachometers

BETA MARINE

Control Panel Components



Ref.	Part No.	Description	Qty	Comments
1	200-00048	Large shroud for 11 way plug	1	On panel connection
2	200-00639	11 Way plug to suit male type spade	1	On panel connection
3	200-00047	Male spade for 11 way plug	11	On panel connection
4	200-00638	Small shroud for 11 way socket	1	On engine harness
5	200-00046	11 Way socket to suit female type spade	1	On engine harness
6	200-00181	Female spade for 11 way socket	11	On engine harness
7	200-01426	Plastic clear fuse cover	1	On engine harness
8	200-00959	40 Amp fuse blade	1	On engine harness
9	200-00640	Fuse holder for 40 Amp fuse blade	1	On engine harness
10	200-57640	12V 33Ra 70 Amp relay	1	For extended looms
11	200-87020	12V 28Ra 40 Amp relay	1	On rear of panel
12	200-89950/01	12V heavy duty relay	1	For insulated earth
13	600-02405	Kubota alternator 3 pin coupler	1	For 3 pin Denso alternator
14	600-00058	Kubota keys (small pair)	1	To July 2008
15	200-98965	Murphy keys (pair)	1	To May 2005
16	200-99433	12V buzzer	1	B panel To May 2005
17	200-98980	Panel diode pack	1	ABV To May 2005
18	200-04655	Alarm board with buzzer	1	Standard From May 2005
19	600-00058/01	Kubota keys (large pair)	1	From July 2008
20	200-02069	Water temperature switch 096C 3/8" BSP	1	Generating set standard
21	200-61190	Oil pressure switch 98kPa 1/8" BSP	1	Generating set standard
22	200-03466	Pektron diode	1	Push button panels
23	200-02618	Diode bridge	1	Push button panels
24	200-10135	Diode pack	1	CW panel From December 2015
25	200-04623	14 Core panel cable	/m	Not shown



Ref.	Part No.	Description	Qty	Comments
KIT	AK/SML/EXP/001	Expansion tank kit, complete	1	No Longer Available
1	209-03065	Expansion tank	1	
2	209-03066	Expansion tank lid	1	
3	202-21375	Expansion tank mounting bracket	1	No Longer Available
4	202-21375	Expansion tank holding band	1	No Longer Available
5	212-07011	Hose cap blanking bung	1	
6	212-07009	No 22 Stainless steel hose clip	1	
7	218-99247	3/4" Bore water hose	1m	
8	212-98464	Stainless steel hose clip 22-30mm	1	
9	212-99233	3/8" BSPT 5/8" hose tail	1	




Ref.	Part No.	Description	Qty	Comments
KIT	AK/SML/EXP/002	Expansion tank kit, complete	1	
1	209-03065	Expansion tank	1	
2	209-03066	Expansion tank lid	1	
3	202-21375	Expansion tank mounting bracket	1	
4	262-04015	Stainless steel hose clip 120-140mm	1	
5	212-07011	Hose cap blanking bung	1	
6	212-06818	Stainless steel hose clip 13-20mm	1	
7	218-99247	3/4" Bore water hose	1m	
8	212-98464	Stainless steel hose clip 22-30mm	1	
9	210-03297	3/8" BSPT x 3/4" hose tail	1	




Replacing Sacrificial Anode & Cleaning Heat Exchanger Tubestack on S5 Series Engines - From 2011

- 1. The sacrificial zinc anode should be replaced every year. This can be more frequent depending on the environment the engine is in. The anode is attached to the bolt inserted in the rear end cap of the heat exchanger. Please refer to image 1.
- 2. Using a 9/16" spanner, unscrew the bolt and replace the complete unit with a new one.
- 3. Check for leaks.
- 4. It is possible for fine sea weed and other debris to get past the inlet filter and into the tube stack. This requires removal of the tube stack for cleaning.
- 5. Drain off coolant into a bucket.

- 6. Unscrew the 6 end cap retaining bolts using a 5mm Hex Key (three each end of the tube stack). Remove the 'O' rings and slide out the tube stack. Clean tube stack and end caps.
- 7. Re-assemble using new 'O' rings, Beta Marine part number 212-07273. Do not over tighten end cap bolts and make sure the tube stack is the right way round. Please refer to image 2. This is to ensure sea water flows correctly through the tubestack and not straight out of the exhaust, allowing sea water to flow from the lower twenty tubes to the front endcap where it then returns through the upper twenty tubes, past the wasting anode and into the exhaust system.
- 8. Re-fill engine with water/anti-freeze solution and run engine up to temperature to check for leaks.






Part No.	Description	Qty
212-07273	S5 heat exchanger 'O' ring	2
209-61840	Sacrificial zinc anode	1
217-00190Z	M6 x 16mm socket cap screw	6



This is a universal calorifier kit suiting engines from 10 to 62hp. Not all supplied parts may be required for your upgrade, but the instructions are however relevant for this engine family.

IPL


Beta 28 & 30 Calorifier Kit




- 1. Remove 1/8" BSP bung from cylinder head, behind last injector at rear starboard side of engine.
- 2. Fit 1/8" BSP male swivel adaptor with the supplied copper washer. Into this, fit the elbow and 5/8" hose connector.



- 1. Remove bung from underside of heat exchanger tank with 8mm hex key.
- 2. Fit 3/8" BSP male x female elbow.
- 3. Fit 3/8'' BSP x 5/8'' hose connector.





Ref.	Part No.	Description	Qty	Comments
Kit	AK/HE/CAL/KS10-38/01	Calorifier kit and sub components	1	Includes parts A & B
1	212-00904	5/8" hose connector	1	
2	212-04356	1/8" BSP male x female elbow	1	
3	210-07357	1/8" BSP male swivel adaptor	1	
4	212-06565	Cooper flat washer	1	
5	212-99233	3/8" BSP x 5/8" hose connector	1	
6	212-99237	3/8" BSP male x female elbow	1	

Note: All fittings to be sealed with PTFE tape or pipe sealant to prevent water leaks when engine is at operating temperature and pressure.

BETA MARINE

Installation Kits




Ref.	Part No.	Description	Qty	Comments
1	AK/SML/HE/6e/001	Water Inlet Kit - 3/4" ID	1	
2	AK/SML/HE/6b/001	Water cooled exhaust kit 50mm	1	
3	AK/SML/HE/6c/001	Plastic waterlock kit 50mm	1	Including 4x hose clips
4	212-00466	Anti-Siphon kit with vent	1	
5	AK/SML/6g/001	Flexible fuel pipes 24" OAL ISO7840	1	
6	AK/SML/6k/001	Fuel delivery kit	1	
0	AK/SML/6k/001	Fuel leak off kit	1	
7	AK/SML/6l/H01	Fuel/water separator kit	1	Heat exchanger cooled 8mm hose tails
/	AK/SML/6l/001	Fuer/ water separator kit	'	Keel cooled 8mm compression
8	AK/6H/HE/KS01	Electric fuel lift kit 12v	1	Supplied with connections for both heat exchanger and keel cooled engines
9	AK/SML/3h/001	Remote oil filter kit	1	
10	AK/SML/5a/002	Single lever control	1	
11	212-96070/01	Single lever control cables 3m	1	
12	200-96160	Battery leads 1.5m, 35mm (x1 black & x1 red)	1	

Heat Exchanger Cooled



Keel Cooled







Ref.	Part No.	Description	Qty	Comments
1	AK/SML/6l/H01	Fuel/water separator - heat exchanger cooled	1	8mm hose tails
	AK/SML/6l/001	Fuel/water separator - keel cooled	I	8mm compression
2	212-02632	Seal kit for separator	1	
3	212-02631	Filter for separator	1	



Beta 28 & 30 (non turbo) 6K Polyvee 1st Alternator Drive Upgrade Kit - From 2011



This upgrade kit supplied to suit the Beta 28 and Beta 30 engines from 2011. The **alternator drive upgrade** kit is supplied to suit engines originally built to a standard specification, further modification to the engine may be required whilst fitting. This is the responsibility of the installer and not Beta Marine.

Note: Upgrade kit available including three pulleys and drive belt is available for the Beta 28 and Beta 30 engines. Please select from the options below.

Ref.	Part No.	Description	Qty	Comments
1	201-05433	Water pump pulley	1	6 groove
2	201-22415	Alternator pulley	1	6 groove
3	214-04618	6K Polyvee belt	1	
4	201-22258	Drive pulley	1	6 groove
Kit	AK/S5H/120A/KS01	6K polyvee drive upgrade kit	1	



This upgrade kit is supplied to suit the latest Beta 28 and Beta 30 engines with 3 bolt style heat exchange manifolds supplied from 2011. This **alternator upgrade** kit is supplied to suit engines originally built to a standard specification, further modification to the engine may be required whilst fitting. This is the responsibility of the installer and not Beta Marine.

Tachometers will require recalibration due to drive ratio change to approx 15.2 pulse.

Note: Set screws to be fitted with thread lock, shims supplied to aid alternator pulley alignment whilst fitting, it is important this is checked to give correct pulley alignment. Kit also includes higher rated B+ battery cable connection to fit between this high output alternator and the starter motor which replaces the original.

Ref.	Part No.	Description	Qty	Comments
1	201-05433	Water pump pulley	1	6 groove
2	201-22258	Drive belt pulley	1	6 groove
3	214-04618	Drive belt	1	
4	201-22415	Alternator pulley	1	6 groove
5	200-08183	120 Amp 12v alternator	1	
6	200-04654	Higher rated alternator to battery B+ cable	1	Not shown
Kit	AK/S5H/120A/E02	120 Amp alternator upgrade kit	1	



Notes...

Beta Marine Limited, Davy Way, Waterwells, Quedgeley, Gloucester, GL2 2AD. UK. Tel: +44 (0)1452 723492 Fax: +44 (0)1452 883742 Email: sales@betamarine.co.uk Website: www.betamarine.co.uk

Ref: IPL-221-10911 REV-09 - 1221

Julie Spares ares spares
The Spares of the Spares Clentine Spares dires Genuine Spares Gentine Spares Gentine Spares Genuine Spares THUE SPAIS PAIRS Charing Spares entitle Spares Unite Spires pares Gentine Chares ares of Centine States of Chares of Chare