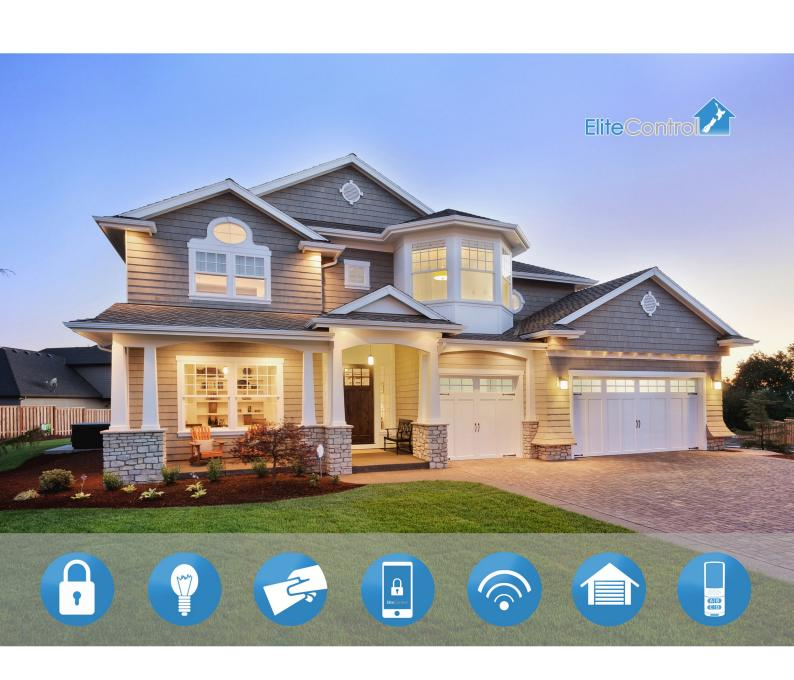
Security & Automation



Elite S Series



What's new to EliteControl?

Smartphone app for home control & monitoring from almost anywhere





Arm/Disarm

Area

Full Arm

Stay-In Arm

Features:

Apple & Android compatible, push notifications, activation history, virtual keypad, full arm/disarm, stay arm/disarm, sensor bypass function, real time sensor status, control of up to 8 appliances, multiple EliteControl systems from one app, custom control/sensor labeling & more





Push notifications report directly to your smartphone whether the app is open or not. Notifications include sensor alarms, mains failure, battery failure, panic, medical, fire & tamper alarms. Ideal for personal & business monitoring



Live Sensors



Live Push



History Log





2 way wireless control of 240 volt appliances using your Elite S



- Install directly in a wall cavity, behind a switch plate or behind a power point
 - Aesthetically pleasing wireless control with no visible hardware
 - Tested and approved to New Zealand 240 volt electrical standards
 - Ideal for retrofit installations where cabling is not an option
 - New Zealand made using tried & trusted TRX technology

Control your wireless TRX mains using the Elite S functions below





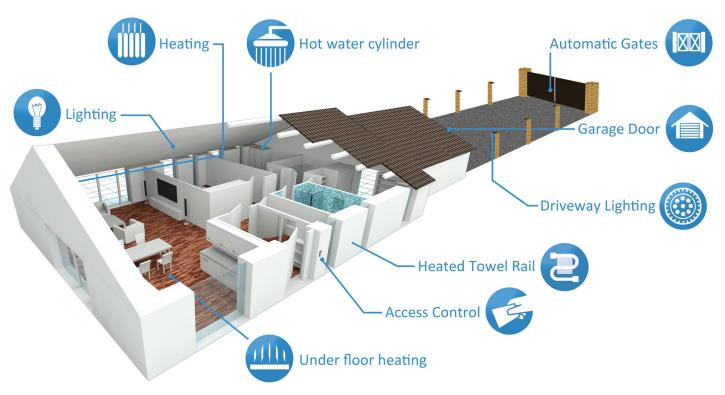




EliteControl Automation Applications

Simple wired & wireless solutions available to suit your requirements.

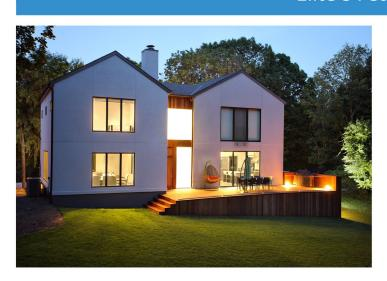
No visible hardware and no ongoing costs





Functions above are controllable from your remote, alarm keypad or **smartphone app**. Time zones are also available to turn appliances on/off at selected times all year round.

Elite S Features



Complete Peace Of Mind

- 5 year warranty on NZ manufactured products
- Supports up to 8 programmable outputs for garage doors, gates, lighting, heating & more
- One EliteControl system can be divided into 'two alarms' for multi tenancies
- 8 time zones for automatic operation or restrictions
- Built in dialler for land line monitoring
- Up to 16 hardwired and/or wireless sensor inputs
- Supports up to 100 swipe tags and/or keypad codes for simple arm/disarm and control functions
- Supports up to 80 keyring remote buttons for arm/disarm and control
- 255 recorded events. The **EliteControl** system stores security & control functions for recall purposes

EliteControl Security Applications





Accessories





Stylish 4 button remotes for arm/disarm & control. Operate garage doors, gates, lights & more

Access Keypad/Reader



Arm/disarm, control gates, doors, lights & more with our indoor/ outdoor keypad readers. 2 year outdoor warranty

ESL APP KIT



Control your Elite Control system on your smartphone. Arm/disarm, control, history, live sensors & notifications
(App & smartphone sold separately)

Wireless Control



Wireless switching of garage doors, gates, lights & more when connected with the Elite Control system

Siren Options



We stock a range of external & internal sirens, including surface & flush mount options

Keypad Options



The Elite Control system supports up to 8 different alarm keypads.

Night arm also available

(Touch screen keypad coming soon)

Sensors



Select from our range of indoor, outdoor, wired, wireless, pet friendly, domestic & commercial sensors

Smoke/Heat Detection



Integrated wired & wireless solutions for heat & smoke detection

Electronic Locking





Indoor & outdoor locking devices for Elite access control. Integrated door position monitoring also available

Alternative Detection Devices (available wired or wireless)



Glass Break



Window/Door Switch



360 Degree Sensors



Driveway Sensor



Perimeter Beam

Security & Automation

Elite S Series



Arrowhead Alarm Products was **established in 1986** with a philosophy to provide top quality security equipment with an emphasis on expert back up and support. The Elite security & control system is designed and manufactured in our purpose built facility located in Albany industrial park.

On site we have a specialised team of software and hardware engineers complimented by our lead free high speed pick and place manufacturing plant and multi stage quality control system. Each and every product we manufacture is also tested in house. This start to finish process makes us so confident that we put a **5 year warranty on everything we build**.

Our exclusive **on line technical support** library and factory trained engineers provide unprecedented support for our loyal technicians.

