Features & Finishes

Building Features

- 30-storey point tower artfully designed by IBI Group
- Located directly adjacent to the University of Toronto's St. George Downtown Campus and steps from Toronto's Discovery District
- TTC streetcars at Theory's doorstep and less than 400 metres to Queen's Park Subway Station
- Steps from newly constructed Grange Park and the outdoor amenities of the University of Toronto
- Suite finishes, indoor amenity and lobby/common areas designed by award winning U31 Inc.
- Full time on-site property management, front desk concierge (88 hours per week) and 24/7 FOB secure access system*
- Starbucks® located on ground floor
- New economy designed: lobby lockers for courier delivery**, ride hailing waiting area adjacent to entrance, car share service on-site and extensive short and long-term bicycle storage

Amenity Features

THEORY

- Fitness Centre complete with free weights and cardio machines
- Separated yoga/dance studio overlooking west views
- Innovation and study area complete with high speed Wi-Fi, television monitor for group work and presentations, print/scan/copy facilities, communal working desks and break-out study rooms
- · Lounge adjacent to a café and wet bar for casual entertaining
- Media centre with streaming, gaming and karaoke functionality
- Designer party room includes kitchen facilities, bar/lounge area and dining room
- Exterior amenity boasts sun deck, outdoor yoga/ stretching area, lounge seating, integrated al fresco dining area and three barbeques

Suites

Principal Living Areas

- 9' ceiling heights in principal living areas (*subject to bulkheads, ducts, dropped ceilings and structural beams)
- Higher ceiling heights in select suites, as per plan
- Smooth ceilings throughout
- Rogers Communications fibre optic technology including fibre direct to each suite includes Rogers Ignite™ 250u High-Speed Internet service including Rogers Advanced Wi-Fi Modem
- Laminate flooring throughout principal living areas, from builder's standard samples
- Solid core suite entry doors with architectural hardware, contemporary lockset, deadbolt and privacy viewer
- Flat panel interior doors with modern design hardware
- Smoke detectors and sprinklers
- Painted baseboards, door frames and casings
- Stacked washer/dryer
- Individual climate controlled suite heating and air-conditioning, with dedicated thermostat
- Energy recovery ventilation in each suite, as per plan
- Individual metering of in-suite electrical and water
- Tarion Warranty Corporation New Home Warranty Protection, as per Tarion Guidelines

- Custom designed kitchen cabinetry in a variety of
- Composite stone countertop with tile backsplash
- Chrome faucet with integrated pull-out spray and undermount sink
- Contemporary stainless-steel appliances: 24" refrigerator, 24" dishwasher, slide in 24" oven and range, free standing 24" microwave and slide in hood fan
- · Optional island solid surface countertop with side storage cabinet in variety of finishes, metal frame construction

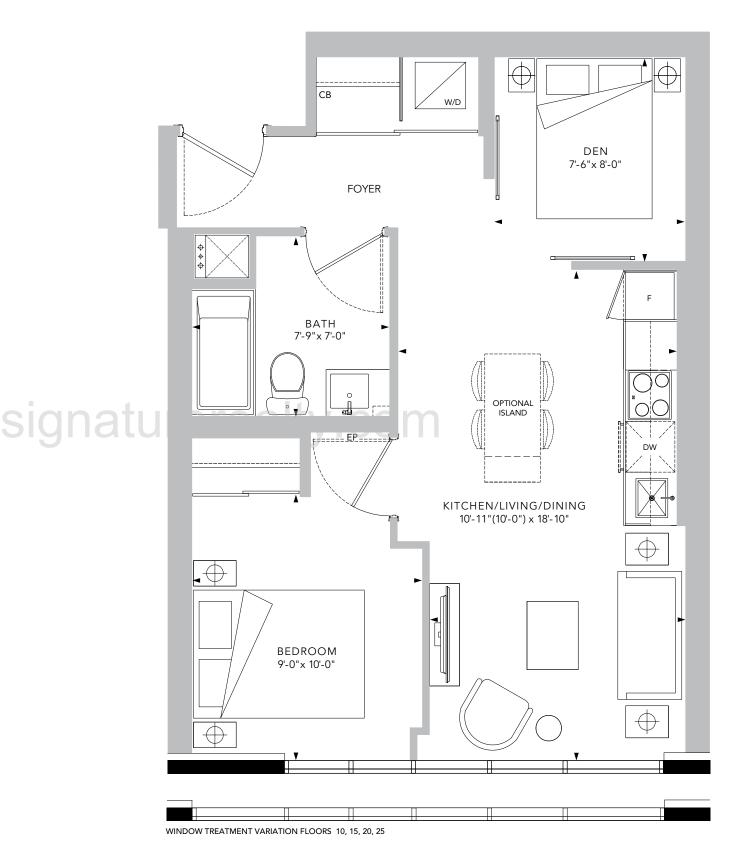
Bathrooms

- Designer selected custom vanity in a variety of finishes
- Frameless vanity mirror with chrome accent wall light
- Composite stone surface countertop with integrated contemporary sink and single lever chrome faucet
- Designer selected tile flooring
- Tile tub and/or shower surrounds, as per plan
- Walk-in showers with glass doors and contemporary hardware, as per plan
- Designer selected accessories, including towel bar and toilet tissue holder
- High efficiency low flow toilet

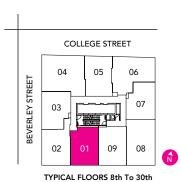
Suite 01

563 SF.

1 Bedroom + Den, 1 Bath



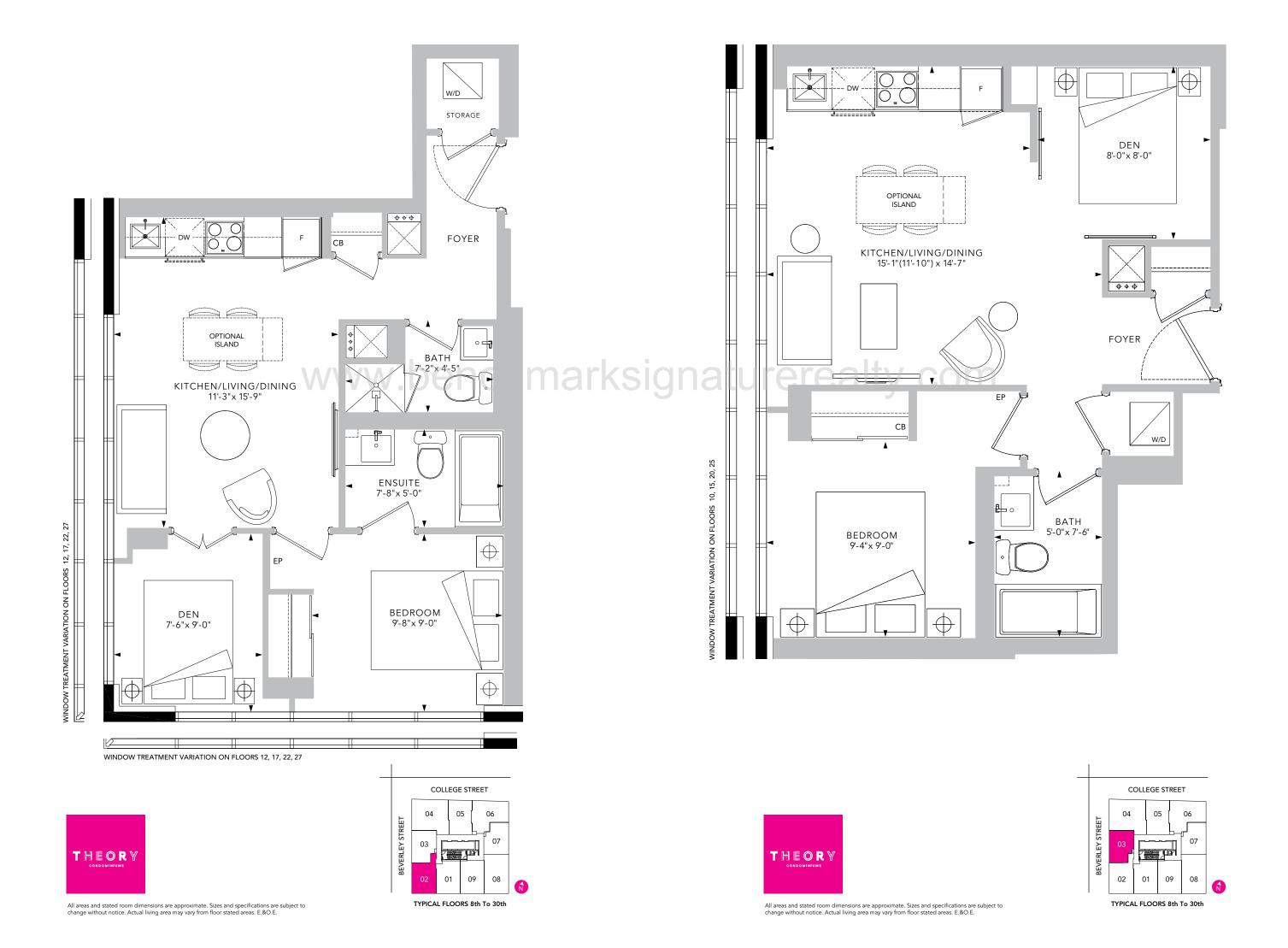






575 SF.
1 Bedroom + Den, 2 Bath

526 SF. 1 Bedroom + Den, 1 Bath



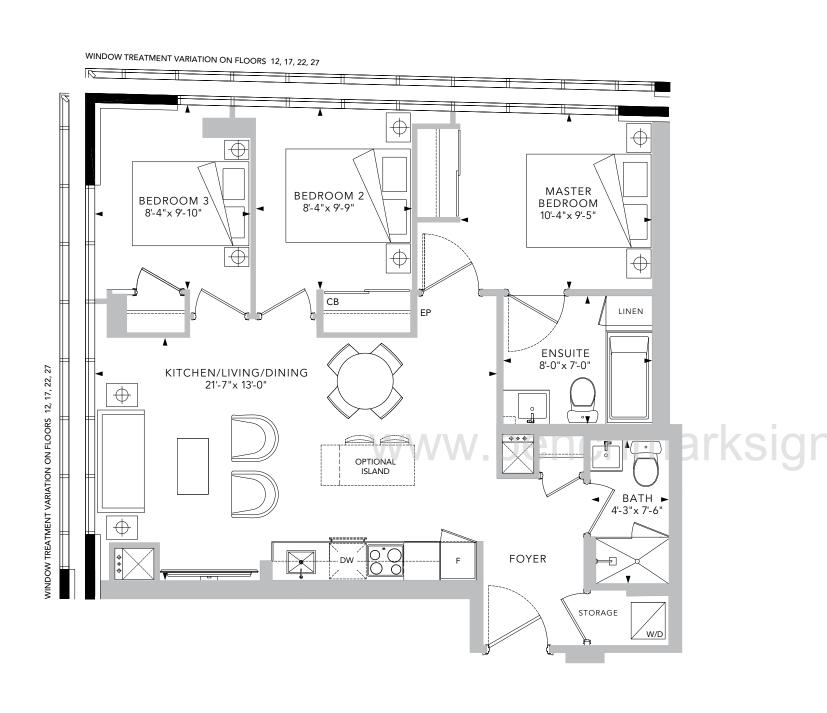
855 SF.

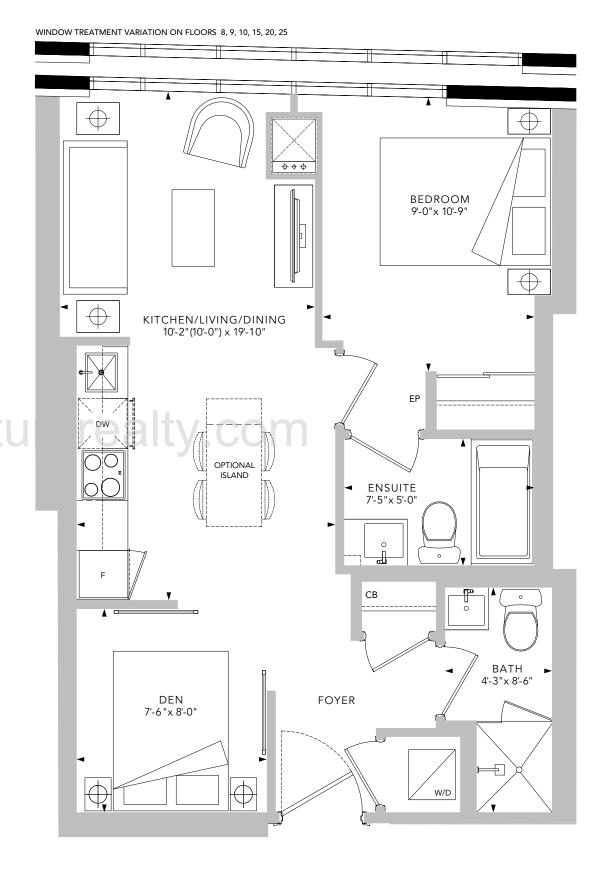
3 Bedroom, 2 Bath

Suite 05

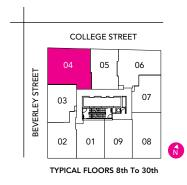
576 SF.

1 Bedroom + Den, 2 Bath

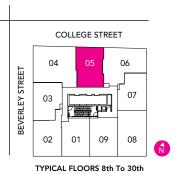












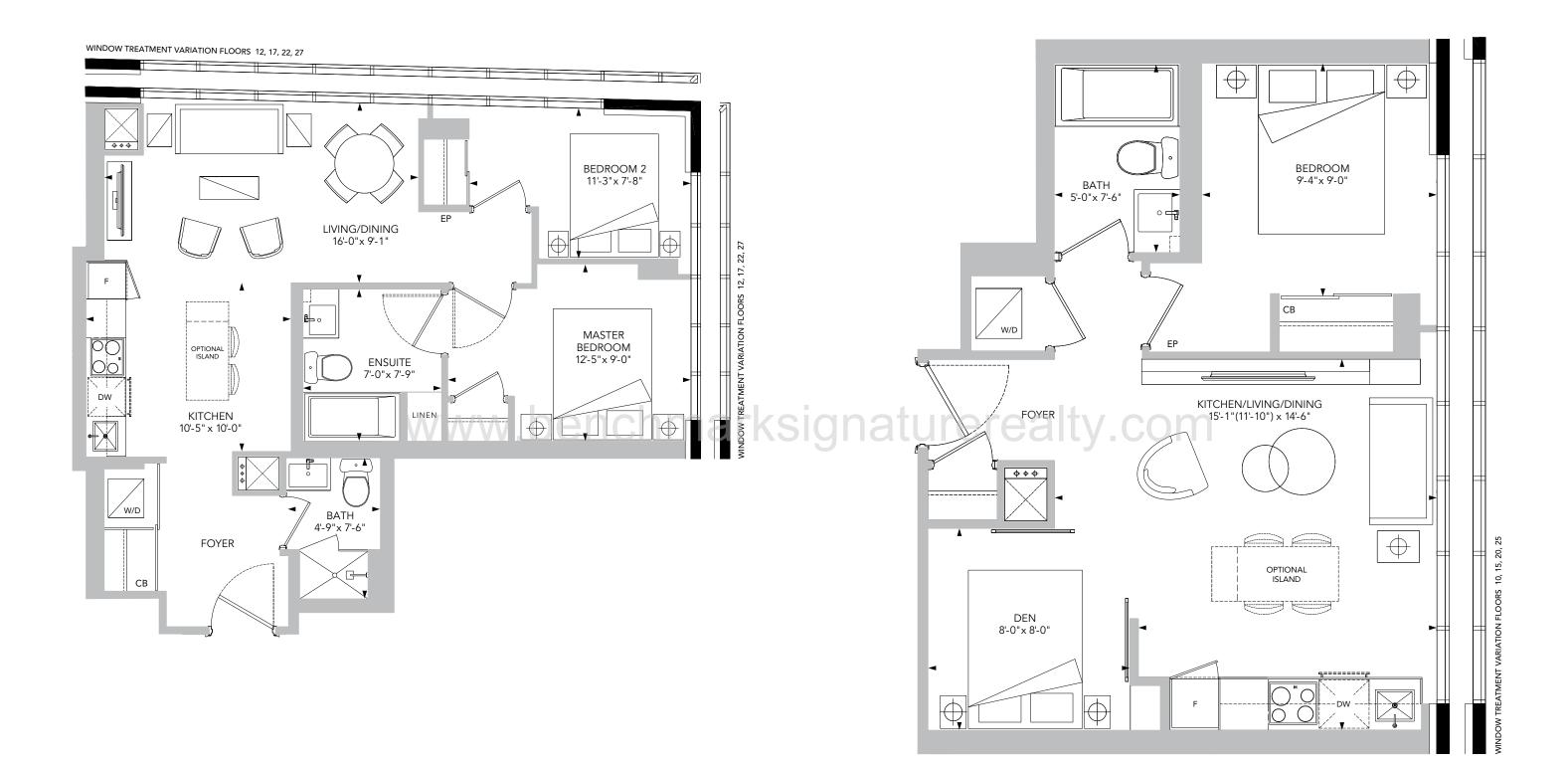
Suite 07

694 SF.

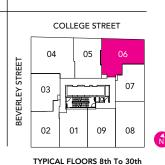
2 Bedroom, 2 Bath

526 SF.

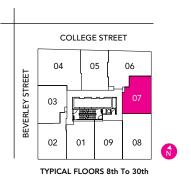
1 Bedroom + Den, 1 Bath











All areas and stated room dimensions are approximate. Sizes and specifications are subject to change without notice. Actual living area may vary from floor stated areas. E.&O.E.

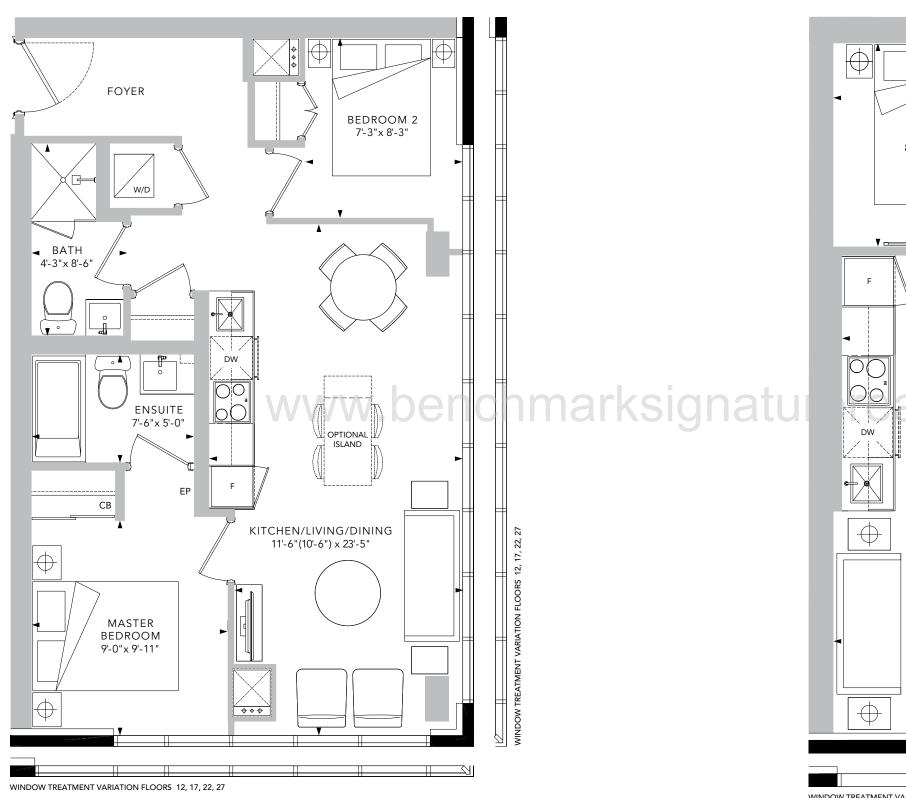
683 SF.

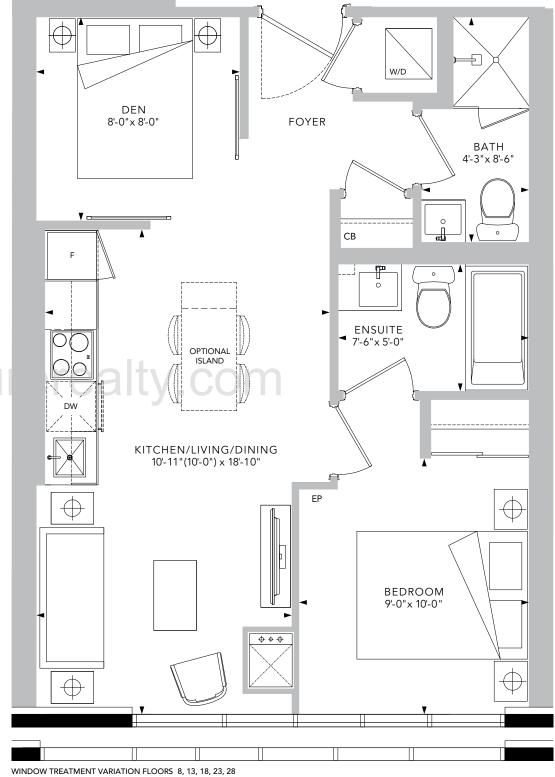
2 Bedroom, 2 Bath

570 SF.

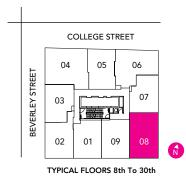
Suite 09

1 Bedroom + Den, 2 Bath

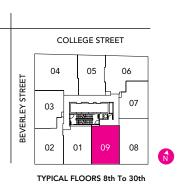












All areas and stated room dimensions are approximate. Sizes and specifications are subject to change without notice. Actual living area may vary from floor stated areas. E.&O.E.