







# LIFT UP RECLINERS









# **ACCESSORIES**







**Phone:** 07 4208 8166

Email: sales@peakmobilityandrehab.com.au

Address: Shop 8C, 58-62 Norman Street, Gordonvale Qld 4865

Website: www.peakmobilityandrehab.com.au

## **ALIVIO PICASSO RECLINER**

## - 4 MOTORS





- Two stage lift function
- Lay flat chair design
- Powered headrest to lift or lower head position
- Footrest extension for increased comfort
- Lumbar support to accommodate sitting posture
- Ultra durable stylish fabric
- Easy to use hand controller with soft grip buttons
- 6 pre-defined positions
- Choose "full recline" or "full stand" with the touch of a button

Warranty
1 Year

Compliance AS/NZS 4935-2009



Code	Description	Total Width	Total Height	Total Depth	Seat Width	Seat Depth	Seat Height	S.W.L	
KA551	Alivio Picasso Recliner - Steel - 4 Motors	815mm	1080mm	1003mm	521mm	508mm	495mm	158kg	

# ALIVIO LEONARDO RECLINER - 4 MOTORS





- Two stage lift function
- Lay flat chair design
- Powered headrest to lift or lower head position
- Footrest extension for increased comfort
- Lumbar support to accommodate sitting posture
- Ultra durable stylish fabric
- Easy to use hand controller with soft grip buttons
- 6 pre-defined positions
- Choose "full recline" or "full stand" with the touch of a button

Warranty
1 Year

Compliance AS/NZS 4935-2009



Code	Description	Total Width	Total Height	Total Depth	Seat Width	Seat Depth	Seat Height	S.W.L
KA552	Alivio Leonardo Recliner - Santa Barbara Fog - 4 Motors	902mm	1092mm	1067mm	571mm	521mm	483mm	158kg

# ALIVIO MICHELANGELO RECLINER

## - 4 MOTOR





Email: sales@peakmobilityandrehab.com.au

- Two stage lift function
- Lay flat chair design
- Powered headrest to lift or lower head position
- Footrest extension for increased comfort
- Lumbar support to accommodate sitting posture
- Ultra durable stylish fabric
- Easy to use hand controller with soft grip buttons
- 6 pre-defined positions
- Choose "full recline" or "full stand" with the touch of a button

Warranty
1 Year

Compliance AS/NZS 4935-2009



Code	Description	Total Width	Total Height	Total Depth	Seat Width	Seat Depth	Seat Height	S.W.L
KA553	Alivio Michelangelo Recliner - Badlands Saddle - 4 Motors	890mm	1067mm	1080mm	559mm	546mm	470mm	158kg

Phone: 07 4208 8166 Address: Shop 8C, 58-62 Norman Street, Gordonvale Qld 4865

## **ALIVIO DONATELLO RECLINER**







The Donatello has three configurable back rest options to suit to any need:

Lateral Support Backrest Standard Support Backrest High Support Backrest







## - 4 MOTOR

- Two stage lift function
- Lay flat chair design
- Powered headrest to lift or lower head position
- Footrest extension for increased comfort
- Lumbar support to accommodate sitting posture
- Ultra durable stylish fabric
- Easy to use hand controller with soft grip buttons
- 6 pre-defined positions
- Choose "full recline" or "full stand" with the touch of a button

Warranty

1 Year

Compliance AS/NZS 4935-2009



Code	Description	Total Width	Total Height	Total Depth	Seat Width	Seat Depth	Seat Height	S.W.L
KA554-LS	Alivio Donatello Recliner w/ Lateral Backrest Cushion	890mm	1092mm	1016mm	520mm	520mm	508mm	158kg
KA554-SB	Alivio Donatello Recliner w/ Standard 3 Roll Backrest Cushion	890mm	1092mm	1016mm	520mm	520mm	508mm	158kg
KA554-TB	Alivio Donatello Recliner w/ Tall Backrest Cushion	890mm		1016mm	520mm	520mm		158kg
KA555-LS	Alivio Donatello Recliner w/ Lateral Backrest Cushion - Petite	851mm	1041mm	978mm	457mm	457mm	457mm	158kg

Phone: 07 4208 8166 Address: Shop 8C, 58-62 Norman Street, Gordonvale Qld 4865

# **KENNINGTON TWIN SEAT SOFA** - DUAL MOTOR RECLINERS







- Sit back, relax, and enjoy your favourite movie on our top of the line duo seat Kennington
- This one-of-a-kind dual motor lay-flat recliner with headrest and lumbar offers unparalleled comfort, elegance and effortless electric recline
- Independent head and leg rest functions
- Cup holders and console storage
- Handwand with USB port

**Warranty** 2 Year



Code	Description	Total Width	Total Height	Total Depth	Seat Width	Seat Depth	Seat Height	S.W.L	
KEN-GUN	Kennington Twin Seat Sofa - Stonewash - Dual Motor	965mm	1066mm	1066mm	571mm	546mm	469mm	158kg	

### **MARCOS RECLINER - DUAL MOTOR**





- The Marcos dual motor lift chair sets a new standard for relaxation
- Independent leg recline function
- Independent head and lumbar function
- Extra-wide legrest
- Hidden cup holders
- Hand wand with USB connectivity
- Your choice of two distinctive colours

#### Warranty 2 Year



Code	Description	Total Width	Total Height	Total Depth	Seat Width	Seat Depth		S.W.L
MAR-CHA	Marcos Recliner - Dual Motor - Mosaic Charcoal	889mm	1079mm	1054mm	571mm	558mm	495mm	158kg
MAR-FUD	Marcos Recliner - Dual Motor - Mosaic Fudge	889mm	1079mm	1054mm	571mm	558mm	495mm	158kg

Phone: 07 4208 8166

Email: sales@peakmobilityandrehab.com.au

### **MERCER RECLINER - DUAL MOTOR**





- The Mercer dual motor lift chair is sleek, contemporary and above all, offers ultra comfort.
- Striking a perfect balance of form and function, the state-of-the-art Mercer is an ideal chair when needing to take time out.
- Dual motor lift chair with lay-flat recline
- Independent headrest and lumbar function
- Extended footrest
- Luxurious grained leather look
- Hand wand with USB connectivity
- Your choice of two colours

Warranty 2 Year



Code	Description	Total Width	Total Height	Total Depth	Seat Width	Seat Depth	Seat Height	S.W.L
MER-ECL	Mercer Recliner - Dual Motor - Badlands Eclipse	864mm	1067mm	1040mm	508mm	546mm	469mm	158kg
MER-SAD	Mercer Recliner - Dual Motor - Badlands Saddle	864mm	1067mm	1040mm	508mm	546mm	469mm	158kg

## **SEAGROVE RECLINER - DUAL MOTOR**





- Sophisticated, bold and stylish. The spectacular Seagrove dual motor lift chair is a stunning addition to any home.
- With integrated headrest and lumbar support, the Seagrove places comfort above all else.
- Sleek leather look
- Two discreet cup holders
- Hand wand with USB connectivity
- Your choice of two colours

#### Warranty 2 Year



Code	Description	Total Width	Total Height	Total Depth	Seat Width	Seat Depth	Seat Height	S.W.L
SEA-MID	Seagrove Recliner - Dual Motor - Picasso Midnight	990mm	1066mm	1079mm	558mm	533mm	495mm	158kg
SEA-WAL	Seagrove Recliner - Dual Motor - Picasso Walnut	990mm	1066mm	1079mm	558mm	533mm	495mm	158kg

### **ALPERTON RECLINER - DUAL MOTOR**





- Smart, compact and chic, the petite Alperton dual motor lift chair, with independent headrest and lumbar combines class with function.
- Available in two stylish colours, the Alperton takes comfort to a new level.
- Independent headrest, legrest and lumbar function
- Footrest extension
- Steel seat box
- All close and lift button
- Convenient hand wand with USB connectivity

### Warranty

2 Year



Code	Description	Total Width	Total Height	Total Depth	Seat Width	Seat Depth	Seat Height	S.W.L
ALP-FRE	Alperton Recliner - Dual Motor - Merino Fresh	749mm	99mm	939mm	431mm	469mm	457mm	158kg
ALP-LAT	Alperton Recliner - Dual Motor - Merino Latte	749mm	99mm	939mm	431mm	469mm	457mm	158kg

Phone: 07 4208 8166

Email: sales@peakmobilityandrehab.com.au

### **EALING RECLINER - DUAL MOTOR**





- Make a statement with the sophisticated Ealing dual motor lay-flat recliner.
- Offering independent head and lumbar support, this elegant chair delivers exceptional comfort whether you're sitting up or resting back.
- Independent headrest, backrest, legrest & lumbar function
- Lay-flat recline function
- Full grain leather
- Hand wand with USB connectivity

Warranty 2 Year



Code	Description	Total Width	Total Height	Total Depth	Seat Width	Seat Depth	Seat Height	S.W.L
EAL-CHE	Ealing Recliner - Dual Motor - Radiance Chestnut	787mm	1066mm	1016mm	533mm	482mm	495mm	158kg
EAL-ONY	Ealing Recliner - Dual Motor - Radiance Onyx	787mm	1066mm	1016mm	533mm	482mm	495mm	158kg

Email: sales@peakmobilityandrehab.com.au

Phone: 07 4208 8166

# **ETON RECLINER - BOX IN BOX**

## - DUAL MOTOR







- Stylish design with a comfortable and supportive seating system.
- With its 'box in box' mechanism, the Eton provides a smooth lift and recline motion while ensuring nothing can inadvertently obstruct the chair during its action.
- The independently moving headrest allows the user to tailor their comfort precisely.
- Convenient handheld remote with USB charger

#### **Warranty** 2 Year



Code	Description	Total Width	Total Height	Total Depth	Seat Width	Seat Depth	Seat Height	S.W.L
ETO-AMB	Eton Recliner - Dual Motor - Stonewash - Amber	876mm	1067mm	953mm	533mm	520mm	482mm	180kg
ETO-DUN	Eton Recliner - Dual Motor - Stonewash - Dune	876mm	1067mm	953mm	533mm	520mm	482mm	180kg

## **LUDLOW RECLINER - DUAL MOTOR**





- An elegant approach to functional furniture, the Ludlow dual motor lift chair provides premium comfort with the inclusion of four individual functions.
- With the touch of a button, this intelligent space-saver gently conforms to meet your desired position.
- Independent headrest, backrest, legrest & lumbar function
- Extended footrest
- Hand wand with USB connectivity

#### Warranty 2 Year



Code	Description	Total Width	Total Height	Total Depth	Seat Width	Seat Depth	Seat Height	S.W.L
LUD-DOV	Ludlow Recliner - Dual Motor - Stonewash - Dove	838mm	1055mm	1042mm	533mm	533mm	469mm	158kg
LUD-FUD	Ludlow Recliner - Dual Motor - Stonewash - Fudge	838mm	1055mm	1042mm	533mm	533mm	469mm	158kg

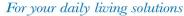
Phone: 07 4208 8166

Email: sales@peakmobilityandrehab.com.au

Address: Shop 8C, 58-62 Norman Street, Gordonvale Qld 4865

### STUDIO RECLINER - DUAL MOTOR







- Blending exceptional comfort with advanced technological features, the Studio dual motor lift chair compliments your environment in more ways than one.
- Whether you're setting up a home theatre room or looking for the perfect addition to your living space, the stylish Studio delivers in spades.
- Independent headrest, backrest, legrest & lumbar function
- Four individual functions
- Hand wand with USB connectivity
- Your choice of three colours

#### Warranty 2 Year

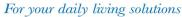


Code	Description	Total Width	Total Height	Total Depth	Seat Width	Seat Depth	Seat Height	S.W.L
STU-FOG	Studio Recliner - Dual Motor - Santa Barbara - Fog	965mm	1066mm	1066mm	571mm	546mm	469mm	158kg
STU-LAT	Studio Recliner - Dual Motor - Santa Barbara - Latte	965mm	1066mm	1066mm	571mm	546mm	469mm	158kg
STU-BAR	Studio Recliner - Dual Motor - Santa Barbara - Bark	965mm	1066mm	1066mm	571mm	546mm	469mm	158kg

Phone: 07 4208 8166

# ASPIRE RAPHAEL QUATTRO RECLINER LIFT CHAIR - 4 MOTOR







- Four motor lift recline chair for infinite positioning
- Backlit hand control with integrated USB charging point
- Independent adjustable headrest, back, leg & lumbar support functions
- Integrated lift & recline functions for easy sit-to-stand & maximum comfort
- Intuitive headrest support, ideal when watching TV when reclined
- Head & armrest covers for improved longevity
- Available in Bronze Microsuede, Marina Grey Microsuede or Nordic Stone Vinyl

Warranty
1 Year

**Compliance** ISO13934-1 / ISO13937-1 / BS6807 / BS7175

aspire

Code	Description	Total Width	Total Height	Seat Depth	Seat Width	Backrest Height	Seat to Floor Height	S.W.L
CHP227290	Aspire Raphael Quattro - SMALL - Bronze	740mm	1030mm	450mm	460mm	630mm	470mm	130 kg
CHP227300	Aspire Raphael Quattro - MEDIUM - Bronze	810mm	1030mm	510mm	530mm	620mm	480mm	130 kg
CHP227310	Aspire Raphael Quattro - LARGE - Bronze	810mm	1090mm	520mm	550mm	710mm	500mm	130 kg
CHP227320	Aspire Raphael Quattro - MAXI - Bronze	900mm	1090mm	520mm	620mm	710mm	500mm	220 kg
CHP227301	Aspire Raphael Quattro - MEDIUM - Marina Grey	810mm	1030mm	510mm	530mm	620mm	480mm	130 kg
CHP227311	Aspire Raphael Quattro - LARGE - Marina Grey	810mm	1090mm	520mm	550mm	710mm	500mm	130 kg
CHP227302	Aspire Raphael Quattro - MEDIUM - Nordic Stone (Vinyl)	810mm	1030mm	510mm	530mm	620mm	480mm	130 kg
CHP227312	Aspire Raphael Quattro - LARGE - Nordic Stone (Vinyl)	810mm	1090mm	520mm	550mm	710mm	500mm	130 kg

Phone: 07 4208 8166

Email: sales@peakmobilityandrehab.com.au

Address: Shop 8C, 58-62 Norman Street, Gordonvale Qld 4865

# ASPIRE DA VINCI QUATTRO RECLINER LIFT CHAIR - 4 MOTOR





- The ultimate in contemporary living, this medium sized recliner finished with microsuede upholstery is unrivalled for comfort and positioning.
- Four motor lay-flat lift recliner.
- Independent adjustable headrest, back, leg & lumbar support functions
- Integrated lift & recline functions for easy sit-to-stand & maximum comfort
- Intuitive headrest support, ideal when watching TV when reclined
- Head & armrest covers for improved longevity
- Available in four Microsuede colours Latte, Fog, Dove, Gunmetal

### Warranty

2 Year Handset/Upholstery & Elec 5 Year Frame

### Compliance

ISO13934-1 / ISO13937-1 / BS6807 / BS7175



Code	Description	Total Width	Total Height	Seat Depth	Seat Width	Backrest Height	Seat to Floor Height	S.W.L
CHP227500	Aspire Da Vinci Quattro - MEDIUM - Latte	870mm	1050mm	500mm	530mm	630mm	480mm	159 kg
CHP227520	Aspire Da Vinci Quattro - MEDIUM - Fog	870mm	1050mm	500mm	530mm	630mm	480mm	159 kg
CHP227530	Aspire Da Vinci Quattro - MEDIUM - Dove	870mm	1050mm	500mm	530mm	630mm	480mm	159 kg
CHP227510	Aspire Da Vinci Quattro - MEDIUM - Gunmetal	870mm	1050mm	500mm	530mm	630mm	480mm	159 kg

Phone: 07 4208 8166 Address: Shop 8C, 58-62 Norman Street, Gordonvale Qld 4865

# ASPIRE SIGNATURE DUAL ACTION RECLINER LIFT CHAIR



For your daily living solutions

- Dual Action Recliner Dual control of leg and recline for infinite positioning
- Depth Adjustable Seat A choice of two depth settings in 1 inch (25mm) increments for custom comfort and positioning
- Accessible Storage Large Side Pocket for convenient storage. The chairs handset is conveniently fitted in the pocket, allowing users to reel in a dropped handset, discouraging leaning and possible falls
- The large backlit handset buttons with USB charger point is suitable for mobile phones and other portable electronic devices
- Easy Clean Fabric Warwick Global Suede Fabric offers commercial grade durability and resistance to flame, mould, mildew and pilling



Compliance ISO13934-1 / ISO13937-1 / BS6807 / BS7175



Code	Description	Total Width	Total Height	Seat Depth	Seat Width	Backrest Height	Seat to Floor Height	S.W.L
CHP197735	Aspire Signature Dual Action - SMALL - Mink	740mm	980mm	460 - 485mm	480mm	580mm	480mm	145 kg
CHP197745	Aspire Signature Dual Action - MEDIUM - Mink	780mm	1050mm	490 - 515mm	510mm	620mm	480mm	145 kg
CHP197755	Aspire Signature Dual Action - LARGE - Mink	780mm	1110mm	510 - 535mm	540mm	650mm	500mm	155 kg
CHP197740	Aspire Signature Dual Action - SMALL - Lagoon	740mm	980mm	460 - 485mm	480mm	580mm	480mm	145 kg
CHP197750	Aspire Signature Dual Action - MEDIUM - Lagoon	780mm	1050mm	490 - 515mm	510mm	620mm	480mm	145 kg
CHP197760	Aspire Signature Dual Action - LARGE - Lagoon	780mm	1110mm	510 - 535mm	540mm	650mm	500mm	155 kg
CHP197751	Aspire Signature Dual Action- MEDIUM - Heritage (Vinyl)	780mm	1050mm	490 - 515mm	510mm	620mm	480mm	145 kg
CHP197765	Aspire Signature Dual Action - LARGE - Heritage (Vinyl)	780mm	1110mm	510 - 535mm	540mm	650mm	500mm	155 kg

Phone: 07 4208 8166

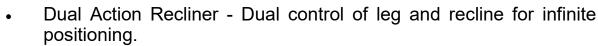
Email: sales@peakmobilityandrehab.com.au

Address: Shop 8C, 58-62 Norman Street, Gordonvale Qld 4865

# **ASPIRE IDAHO LIFT RECLINE CHAIR**

- DUAL ACTION





Contemporary medium size.

- Gentle tapered armrests suit the modern home environment.
- Integrated lift and recline functions for easy sit-to-stand.
- Generous padding in backrest for improved lumbar support.
- Headrest and armrest protectors included as standard.



Warranty 2 Year Compliance

ISO13934-1 / ISO13937-1 / BS6807 / BS7175

Code	Description	Total Width	Total Height	Seat Depth	Seat Width	Backrest Height	Seat to Floor Height	S.W.L
CHP227160	Aspire IDAHO Lift Recline Chair - Dual Action	800mm	1100mm	480mm	480mm	620mm	480mm	150kg
CHP227165	Aspire IDAHO Lift Recline Chair - Dual Action	800mm	1100mm	480mm	480mm	620mm	480mm	150kg

Phone: 07 4208 8166
Email: sales@peakmobilityandrehab.com.au

Address: Shop 8C, 58-62 Norman Street, Gordonvale Qld 4865

# **ASPIRE OGEGON LIFT RECLINE CHAIR**

### - DUAL ACTION







- Simpler easy to use hand control function assisting cognition with only two buttons
- Contemporary medium size.
- Gentle tapered armrests suit the modern home environment.
- Integrated lift and recline functions for easy sit-to-stand.
- Generous padding in backrest for improved lumbar support.
- Headrest and armrest protectors included as standard.

aspire

**Warranty** 2 Year

Compliance

ISO13934-1 / ISO13937-1 / BS6807 / BS7175

Code	Description	Total Width	Total Height	Seat Depth	Seat Width	Backrest Height	Seat to Floor Height	S.W.L
CHP227150	Aspire OREGON Lift Recline Chair - Charcoal Fabric	800mm	1100mm	480mm	480mm	620mm	480mm	150kg
CHP227155	Aspire OREGON Lift Recline Chair - Latte Vinyl	800mm	1100mm	480mm	480mm	620mm	480mm	150kg

Phone: 07 4208 8166

Address: Shop 8C, 58-62 Norman Street, Gordonvale Qld 4865

# TOPFORM ASHLEY POWERLIFT RECLINER - DUAL MOTOR







- Powered armchair assists the user in sitting and standing
- Provides comfort and support for a wide range of body shapes and sizes
- Quiet and smooth lift system with infinite rise and recline positions for ultimate comfort
- Single switch handle control for easy use
- Australian made with solid timber frame
- Available in Topsuede: Mink Brown, Lagoon Green, Denim Blue
- Available in Catavina (Floral) Solitude; Lodge (Velvet) Cypress
- Colour to be advised at time of order

#### Additional Extras:

- Chair Pillow (CHP196250)
- Arm and Headrest Covers (CHP195200)

#### Warranty 2 Year Ha

2 Year Handset/Upholstery & Elec 5 Year Frame

#### Compliance

ISO13934-1 / ISO13937-1 / BS6807 / BS7175

# **TOPFORM**

Code	Description	Seat Depth	Seat Width	Backrest Height	User Height	S.W.L
CHP196000	Topform Ashley Recliner - Dual Motor - Petite	440mm	440mm	580mm	>153cm	140 kg
CHP195800	Topform Ashley Recliner - Dual Motor - Mini	470mm	480mm	600mm	153 - 160cm	140 kg
CHP195600	Topform Ashley Recliner - Dual Motor - Medium	500mm	480mm	660mm	163 - 178cm	140 kg
CHP195400	Topform Ashley Recliner - Dual Motor - Maxi	550mm	530mm	720mm	180 - 188cm	140 kg
CHP196200	Topform Ashley Recliner - Dual Motor - Tall	570mm	540mm	740mm	191 - 198cm	140 kg

Phone: 07 4208 8166 Address: Shop 8C, 58-62 Norman Street, Gordonvale Qld 4865

# **ASPIRE SIGNATURE LIFT RECLINER CHAIR - SPACE SAVER**



For your daily living solutions



- Space Saver Recliner Space saving recline for close wall positioning
- Single Motor Back and legs move simultaneously
- Depth Adjustable Seat A choice of two depth settings in 1 inch (25mm) increments for custom comfort and positioning
- Accessible Storage Large Side Pocket for convenient storage. The chairs handset is conveniently fitted in the pocket, allowing users to reel in a dropped handset, discouraging leaning and possible falls
- Complete with an integrated battery backup. The large backlit handset buttons with USB charger point is suitable for mobile phones and other portable electronic devices
- Customised Comfort Adjustable padding to support posture for individual users
- Durable Design High quality foam upholstery and steel frame for increased durability and postural support. Will not compress like polyfil fibres

Warranty 2 Year

Compliance

ISO13934-1 / ISO13937-1 / BS6807 / BS7175

	•
asp	
92h	

Code	Description	Total Width	Total Height	Seat Depth	Seat Width	Backrest Height	Seat to Floor Height	S.W.L
CHP197700	Aspire Signature Space Saver - SMALL - Mink	740mm	980mm	460 - 485mm	480mm	580mm	480mm	145 kg
CHP197705	Aspire Signature Space Saver - SMALL - Lagoon	740mm	980mm	460 - 485mm	480mm	580mm	480mm	145 kg
CHP197710	Aspire Signature Space Saver - MEDIUM - Mink	780mm	1050mm	490 - 515mm	480mm	620mm	480mm	145 kg
CHP197715	Aspire Signature Space Saver - MEDIUM– Lagoon	780mm	1050mm	490 - 515mm	510mm	620mm	480mm	145 kg
CHP197716	Aspire Signature Space Saver - MEDIUM - Heritage (Vinyl)	780mm	1050mm	490 - 515mm	510mm	620mm	480mm	145 kg
CHP197720	Aspire Signature Space Saver - LARGE - Mink	780mm	1110mm	510 - 535mm	540mm	650mm	500mm	155 kg
CHP197725	Aspire Signature Space Saver - LARGE - Lagoon	780mm	1110mm	510 - 535mm	540mm	650mm	500mm	155 kg
CHP197730	Aspire Signature Space Saver- LARGE - Heritage (Vinyl)	780mm	1110mm	510 - 535mm	540mm	650mm	500mm	155 kg

Phone: 07 4208 8166 Address: Shop 8C, 58-62 Norman Street, Gordonvale Qld 4865

Email: sales@peakmobilityandrehab.com.au

# ASPIRE PORTO ZERO GRAVITY PETITE LIFT RECLINE CHAIR PEAK M





- The Zero Gravity function redistributes sitting pressure, assists with oedema and helps to relax lower back muscles
- Designed to utilise limited space when fully reclined, without compromising on the overall seat size
- Designed for more petite users
- Head & armrest covers for improved longevity

Warranty 2 Year Compliance

ISO13934-1 / ISO13937-1 / BS6807 / BS7175

Code	Description	Seat Depth	Seat Width	Backrest Height	Seat to Floor Height	S.W.L
CHP227200	Porto Zero Gravity Petite Lift Recline Chair - Single Motor	500mm	490mm	690mm	490mm	150kg

Phone: 07 4208 8166
Email: sales@peakmobilityandrehab.com.au

# TOPFORM ASHLEY POWERLIFT RECLINER - SINGLE MOTOR







- Powered armchair assists the user in sitting and standing
- Provides comfort and support for a wide range of body shapes and sizes
- Quiet and smooth lift system with infinite rise and recline positions for ultimate comfort
- Single switch handle control for easy use
- Australian made with solid timber frame
- Available in Topsuede: Mink Brown, Lagoon Green, Denim Blue
- Available in Catavina (Floral) Solitude; Lodge (Velvet) Cypress
- Colour to be advised at time of order

#### Additional Extras:

- Chair Pillow (CHP196250)
- Arm and Headrest Covers (CHP195200)

### Warranty

2 Year Handset/Upholstery & Elects 15 Year Frame

### Compliance

ISO13934-1 / ISO13937-1 / BS6807 / BS7175

# **TOPFORM**

Code	Description	Seat Depth	Seat Width	Backrest Height	User Height	S.W.L
CHP195900	Topform Ashley Recliner - Single Motor - Petite	440mm	440mm	580mm	>153cm	140 kg
CHP195700	Topform Ashley Recliner - Single Motor - Mini	470mm	480mm	600mm	153 - 160cm	140 kg
CHP195500	Topform Ashley Recliner - Single Motor - Medium	500mm	480mm	660mm	163 - 178cm	140 kg
CHP195300	Topform Ashley Recliner - Single Motor - Maxi	550mm	530mm	720mm	180 - 188cm	140 kg
CHP196100	Topform Ashley Recliner - Single Motor - Tall	570mm	540mm	740mm	191 - 198cm	140 kg

Phone: 07 4208 8166

Address: Shop 8C, 58-62 Norman Street, Gordonvale Qld 4865

# **ASPIRE MONTANA MAXI LIFT RECLINE CHAIR - SINGLE ACTION**







- The Montana Lift Recline Chair provides a large seating surface, offering improved comfort for users who need that little bit of extra room.
- Single motor lift recline chair
- Designed for larger users
- Head & armrest covers for improved longevity
- Superior wipe clean microsuede upholstery
- Available in Bronze Microsuede Leather-look

Warranty 2 Year

**Compliance** 

ISO13934-1 / ISO13937-1 / BS6807 / BS7175



Code	Description	Total Width	Total Height	Seat Depth		Backrest Height	Seat to Floor Height	S.W.L	
CHP227400	Chair Powerlift Recline - Aspire Montana Bariatric - Bronze	930mm	1050mm	540mm	650mm	650mm	510mm	220kg	

Email: sales@peakmobilityandrehab.com.au

Phone: 07 4208 8166

# TOPFORM ASHLEY POWERLIFT RECLINER - BARIATRIC





- Powered armchair assists the bariatric user in sitting and standing
- Quiet and smooth lift system with infinite rise and recline positions for ultimate comfort
- Australian made with solid timber frame
- Side storage pocket
- Single switch handle control for easy use
- Available in Topsuede: Mink Brown, Lagoon Green, Denim Blue
- Available in Catavina (Floral) Solitude; Lodge (Velvet) Cypress
- Other custom colours available on request
- Colour to be advised at time of order
- Reinforced steel frame for additional support



#### **Warranty**

2 Year Handset/Upholstery & Elec 5 Year Frame

### Compliance

ISO13934-1 / ISO13937-1 / BS6807 / BS7175

Code	Description	Seat Depth	Seat Width	Backrest Height	User Height	S.W.L
	Topform Ashley Bariatric Recliner - Large	600mm	670mm	700mm	180 - 188cm	170 kg
CHP190500	Topform Ashley Bariatric Recliner - Extra Large	650mm	860mm	720mm	180 - 188cm	230 kg

## AIR COMFORT DELUXE BED V2















Healthcare Solutions

- Patented Airgonomic Seating System uses four air cells to immerse and cushion the user
- Adjustable back recline, seat tilt and raising legrest
- AC59112 Electric adjustable back recline, seat tilt and raising legrest
- Drop away / adjustable arm rests and back wings
- Features VersoTela Fusion material specifically designed for pressure care and sensitive skin
- Large castors make the chair easy to manoeuvre
- One directional lock castor to assist with straight line tracking
- Customisation and colour options available

### Warranty

3 Years Frame & Foam 1 Year Air, Gas, Castors, Fabric **Compliance** 

AS/NZS 3973:2009

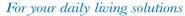
Code	Description	Recommended Patient Height	Overall Height	Overall Width	Seat Depth	Seat Width	Seat to Floor Height	Product Weight	S.W.L
AC59111	Air Comfort Deluxe Bed V2	1620 - 1880mm	1260mm	680mm	550mm	470mm	570mm	45kg	180kg
AC59112	Air Comfort Deluxe Bed V2 - Electric	1620 - 1880mm	1260mm	680mm	550mm	470mm	570mm	45kg	180kg
AC59114	Air Comfort Deluxe Bed V2 - Small	Up to 1420mm	1130mm	670mm	400mm	430mm	550mm	40kg	180kg
AC59115	Air Comfort Deluxe Bed V2 - Medium	1420 - 1620mm	1130mm	670mm	470mm	430mm	550mm	40kg	180kg
AC59116	Air Comfort Deluxe Bed V2 - Maxi	1620 - 1880mm	1385mm	720mm	550mm	720mm	640mm	100kg	300kg

Phone: 07 4208 8166

Address: Shop 8C, 58-62 Norman Street, Gordonvale Qld 4865

## **ASPIRE SHELL CHAIR**







- The lightweight frame with forward and anterior tilt function for sit to stand transfers reduces the manual handling burden for caregivers
- Backwards tilt functionality assists in pressure redistribution and patient stability during transfers
- Comfort & Support Ergonomic wing headrest and lumbar cushioning for improved seating posture
- Lightweight and Manoeuvrable 12.5" rear wheels with attendant foot brake, 5" front swivel castors together with a lightweight design, makes for easy and safe handling for caregivers and a smooth and comfortable ride for users
- Removable Seat Cushion Facilitates acute pressure care options such as utilising a ROHO cushions
- Safety Lap Belt Supportive lap belt designed with a single pull strap for convenient adjustment. Can also be tucked out of the way when not in use
- Attendant Carer Push Handle Ergonomically designed, tilt trigger lever makes postural adjustment a simple task
- Adjustable Seat Height Seat height can be adjusted by up to 80mm allowing the chair to be used at a desk or dining table
- Genuine Dartex PU Fabric An anti-bacterial, fire retardant fabric that is high stretch to help manage pressure injury risk
- Ergonomic Leg Rest The supportive leg rest automatically raises or lowers as the chair is tilted



Warranty

2 Year Frame 1 Year Fabric Compliance

ISO13934-1 / ISO13937-1 / BS6807 / BS7175

Code	Description	Seat Depth	Seat Width	Seat to Floor Height	S.W.L
CHP198910	Aspire Shell Chair - 450mm	440mm	450mm	450mm - 530mm	135 kg
CHP198915	Aspire Shell Chair - 510mm	470mm	510mm	450mm - 530mm	135 kg

Phone: 07 4208 8166

Address: Shop 8C, 58-62 Norman Street, Gordonvale Qld 4865

# KCARE KINGSTON LOW BACK CHAIR





Healthcare Solutions



- Multi purpose height adjustable mobile chair
- Large padded backrest, seat and armrests
- Suitable for home and hospital environments
- Available in blue or fawn vinyl
- Available in steel or aluminium frames

Warranty
1 Year

Compliance

AS/NZS 4688.2.2000 AS/NZS 4688.3:2000

Code	Description	Seat Width	Seat Depth	Backrest Height	Seat to Floor Height	S.W.L
18005AB	Kcare Kingston Low Back Chair - Alum - Blue	450mm	440mm	460mm	440-560mm	200kg
18005AF	Kcare Kingston Low Back Chair - Alum - Fawn	450mm	440mm	460mm	440-560mm	200kg
18005SB	Kcare Kingston Low Back Chair - Steel - Blue	450mm	440mm	460mm	440-560mm	160kg
18005SF	Kcare Kingston Low Back Chair - Steel - Fawn	450mm	440mm	460mm	440-560mm	160kg
18005AF52	Kcare Kingston Low Back Chair - Alum - Fawn - 520mm	520mm	440mm	460mm	440-560mm	200kg
18005AF60	Kcare Kingston Low Back Chair - Alum - Fawn - 600mm	600mm	440mm	460mm	440-560mm	200kg

Phone: 07 4208 8166

Email: sales@peakmobilityandrehab.com.au

Address: Shop 8C, 58-62 Norman Street, Gordonvale Qld 4865

# **ASPIRE LOW BACK CLASSIC DAY CHAIR**





Email: sales@peakmobilityandrehab.com.au

- A versatile, low back orthopaedic chair
- Contoured Backrest Provides postural support
- Softly padded armrests, seat and back upholstery are comfortable and supportive
- Non-slip rubber tips Provide stability whilst sitting or transferring
- Easy clean vinyl surfaces
- Height adjustable Easy push button adjustment for comfortable positioning and changing needs
- Lightweight design lightweight yet sturdy design for easy manoeuvrability
- Powder coated steel frame Easy to clean, strong and durable
- Available in either Slate or Champagne Vinyl

Warranty

1 Year

**Compliance** 

AS/NZS 4688.2:2000; AS/NZS 4688.3:2000



Code	Description	Seat Width	Seat Depth	Backrest Height	Seat to Floor Height	S.W.L
CHP208000	Aspire Low Back Classic Day Chair - Champagne	440mm	460mm	440mm	430 - 605mm	160kg
CHP208005	Aspire Low Back Classic Day Chair - Slate	440mm	460mm	440mm	430 - 605mm	160kg

Phone: 07 4208 8166

# KCARE KINGSTON MOBILE CHAIR WITH DROPSIDE ARMS



For your daily living solutions



- The Mobile Kingston Chair with Dropside Arms is a multi-purpose, height adjustable chair with arms that drop down out of the way to enable easier transfers to and from the chair for the user.
- The Kingston has been designed with a large padded back surface that provides extra comfort and pressure distribution for the user.
- The chair is suitable for any area in the home of hospital.
- The castors are lockable to help keep the chair in position.



Warranty
1 Year

Compliance AS/NZS 4688.2.2000 AS/NZS 4688.3:2000

Code	Description	Seat Width	Seat Depth	Backrest Height	Seat to Floor Height	S.W.L
18005SMF	Kingston Mobile Chair with Dropside Arms	450mm	440mm	460mm	460-560mm	130kg

Phone: 07 4208 8166

Email: sales@peakmobilityandrehab.com.au

Address: Shop 8C, 58-62 Norman Street, Gordonvale Qld 4865

## **KCARE MAXI UTILITY CHAIR**





- Multipurpose height adjustable chair
- Full length padded arms
- Curved padded backrest for improved support
- Rubber stoppers for stability
- Suitable for use in any area



Warranty 1 Year

Compliance AS/NZS 4688.2.2000 AS/NZS 4688.3:2000

С	ode	Description	Seat Width	Seat Depth	Backrest Height	Seat to Floor Height	S.W.L
KA58	6V0355	Kcare Maxi Utility Chair - Champagne - 550mm	550mm	470mm	450mm	430 - 580mm	210kg
KA58	6G0555	Kcare Maxi Utility Chair - Greystone - 550mm	550mm	470mm	450mm	430 - 580mm	210kg
KA58	6V0365	Kcare Maxi Utility Chair - Champagne - 650mm	650mm	470mm	450mm	430 - 580mm	210kg
KA58	6G0565	Kcare Maxi Utility Chair - Greystone - 650mm	650mm	470mm	450mm	430 - 580mm	210kg

Phone: 07 4208 8166 Website: www.peakmobilityandrehab.com.au Email: sales@peakmobilityandrehab.com.au

### ATAMA BC1 STANDARD LO CHAIR



For your daily living solutions



- The BC1 low back day chair is extremely durable and comfortable featuring an ergonomic one piece segmented backrest and seat pad with features to provide comfort and functionality for its users
- Perfectly suited across the aged care, health care and hospital sectors
- The frame is fully welded and the leg height is adjustable
- Available in a wide range of colours

Warranty
1 Year

Code	Description	Seat Width	Seat Depth	Seat Height	Seat to Floor Height	S.W.L
115001	BC1 Standard Lo Chair - Charcoal	520mm	740mm	820 - 970mm	360 - 510mm	150kg
115002	BC1 Standard Lo Chair - Denim	520mm	740mm	820 - 970mm	360 - 510mm	150kg
115003	BC1 Standard Lo Chair - Oatmeal	520mm	740mm	820 - 970mm	360 - 510mm	150kg
115021	BC1 Standard Lo Chair - Ink	520mm	740mm	820 - 970mm	360 - 510mm	150kg
115022	BC1 Standard Lo Chair - Latte	520mm	740mm	820 - 970mm	360 - 510mm	150kg
115023	BC1 Standard Lo Chair - Red	520mm	740mm	820 - 970mm	360 - 510mm	150kg

Phone: 07 4208 8166

Address: Shop 8C, 58-62 Norman Street, Gordonvale Qld 4865

# ATAMA BC1 CHAIR LOW BACK-VINYL





- The BC1 low back day chair is extremely durable and comfortable featuring an ergonomic one piece segmented backrest and seat pad with features to provide comfort and functionality for its users
- Perfectly suited across the aged care, health care and hospital sectors
- The frame is fully welded and the leg height is adjustable
- Available in a wide range of colours

Warranty
1 Year

1 Year

Code	Description	Seat Width	Seat Depth	Seat Height	Seat to Floor Height	S.W.L
115024	BC1 Chair Low Back Vinyl - Autumn Blaze	520mm	740mm	820 - 970mm	360 - 510mm	150kg
115025	BC1 Chair Low Back Vinyl - Kiwi	520mm	740mm	820 - 970mm	360 - 510mm	150kg
115026(ATAMA)	BC1 Chair Low Back Vinyl - Hollywood	520mm	740mm	820 - 970mm	360 - 510mm	150kg

# FREEDOM LOW BACK UTILITY CHAIR









- Removable padded backrest
- Padded armrest
- Height adjustable oval tube legs to ensure alignment
- Heavy duty powder-coated aluminium frame
- Anti-slip suction rubber tips

Warranty

1 Year

**Compliance** 

AS/NZS 4688.2:2000; AS/NZS 4688.3:2000



Code	Description	Seat Width	Seat Depth	Total Width	Seat to Floor Height	S.W.L
CHP208300	Freedom Low Back Utility Chair - Burgundy Vinyl	485mm	480mm	620mm	465 - 615mm	180kg
CHP208310	Freedom Low Back Utility Chair - Blue Vinyl	485mm	480mm	620mm	465 - 615mm	180kg
CHP208320	Freedom Low Back Utility Chair - Rustic Vinyl	485mm	480mm	620mm	465 - 615mm	180kg

Phone: 07 4208 8166 Address: Shop 8C, 58-62 Norman Street, Gordonvale Qld 4865

## KCARE HILITE HIGH BACK CHAIR







- Width adjustable through Knock Down design
- Full length padded armrests
- Contoured backrest for increased lumbar support
- Anti fungal and anti bacterial fabric
- Fire resistant and wear resistance tested
- Seat height adjustability



Warranty 1 Year Compliance AS/NZS 4688.2.2000 AS/NZS 4688.3:2000

Code	Description	Seat Width	Seat Depth	Backrest Height	Seat to Floor Height	S.W.L
KA582KDG05	Kcare Hilite High Back Chair - Greystone	490-550mm	480-500mm	700mm	430-580mm	200kg
KA582KDV03	Kcare Hilite High Back Chair - Champagne	490-550mm	480-500mm	700mm	430-580mm	200kg

Phone: 07 4208 8166
Email: sales@peakmobilityandrehab.com.au

# ASPIRE HIGH BACK CLASSIC DAY CHAIR





- A high back orthopaedic chair that offers adjustability, comfort and support
- Contoured backrest High back design provides increased postural support
- Softly padded armrests, seat and back upholstery are comfortable and supportive
- Easy clean vinyl surfaces
- Height adjustable Easy push button adjustment for comfortable positioning and changing needs
- Sturdy design Generous 160kg weight capacity, yet lightweight for easy manoeuvrability
- Powder coated steel frame Easy to clean, strong and durable
- Non-slip tips Provide stability whilst sitting or transferring
- Available in either Slate or Champagne Vinyl

Warranty

1 Year

Compliance

AS/NZS 4688.2:2000; AS/NZS 4688.3:2000

•	•		
asp	ıre		

Code	Description	Seat Width	Seat Depth	Backrest Height	Seat to Floor Height	S.W.L
CHP208050	Aspire High Back Day Chair - Champagne Vinyl	490mm	490mm	720mm	425 - 610mm	160kg
CHP208055	Aspire High Back Day Chair - Slate Vinyl	490mm	490mm	720mm	425 - 610mm	160kg

## **ASPIRE WATERFALL CHAIR**







- A high back orthopaedic chair that offers adjustability, comfort and support
- Contoured, Waterfall Backrest Segmented and adjustable backrest cushion provides improved ergonomics, comfort and postural support
- Padded Seat and Armrests Generous support surfaces for better pressure distribution and sitting comfort
- Removable Cushion Sections The seat cushion and backrest overlay can be easily removed for cleaning
- Sturdy Design High safe working load of 200kg, yet lightweight for easy manoeuvrability
- Height Adjustable Easy push button adjustment for comfortable positioning and changing needs
- Non-Slip Tips Provide stability whilst sitting or transferring
- Powder Coated Steel Frame Easy to clean, strong and durable
- Available in either Vinyl (Ink or Latte) or Fabric (Oatmeal or Mocha)

Warranty

Compliance

1 Year AS/NZS 4688.2:2000;AS/NZS 4688.3:2000

Code	Description	Seat Height	Seat Width	Seat Depth	Backrest Height	Seat to Floor Height	S.W.L
CHP208070	Aspire Waterfall Chair - Ink Vinyl	1045-1200mm	535mm	490mm	685mm	420-580mm	200kg
CHP208071	Aspire Waterfall Chair - Latte Vinyl	1045-1200mm	535mm	490mm	685mm	420-580mm	200kg
CHP208075	Aspire Waterfall Chair - Oatmeal Fabric	1045-1200mm	535mm	490mm	685mm	420-580mm	200kg
CHP208076	Aspire Waterfall Chair - Mocha Fabric	1045-1200mm	535mm	490mm	685mm	420-580mm	200kg

Phone: 07 4208 8166

Address: Shop 8C, 58-62 Norman Street, Gordonvale Qld 4865

Email: sales@peakmobilityandrehab.com.au

## KCARE FUSION COMFORT GENERAL PURPOSE HIGH BACK CHAIR





- Lumbar support incorporated into backrest
- Contoured seat helps to fit the natural body shape
- Provides relief to pressure points
- Height adjustable
- Depth adjustable

KCare

Healthcare Solutions

Warranty
1 Year

Compliance

AS/NZS 4688.2.2000 AS/NZS 4688.3:2000

Code	Description	Seat Width	Seat Depth	Backrest Height	Seat to Floor Height	S.W.L
18040H	Fusion Comfort General Purpose HB Day Chair	520mm	480-560mm	760mm	470-590mm	200kg
18040HP	Fusion Comfort General Purpose HB Day Chair - Petite	440mm	380-480mm	670mm	340-450mm	200kg

Phone: 07 4208 8166

Email: sales@peakmobilityandrehab.com.au

Address: Shop 8C, 58-62 Norman Street, Gordonvale Qld 4865

Website: www.peakmobilityandrehab.com.au

# KCARE FUSION HIGH BACK PRESSURE CHAIR





- Fusion 4 way stretch, waterproof and anti-bacterial fabric
- Contoured seat and high backrest
- Removeable memory foam head pillow
- Height adjustable
- Foam
- Helps reduce pressure points
- Easy care material and shear resistant fabric

KCare

Healthcare Solutions

Warranty
1 Year

Compliance AS/NZS 4688.2.2000 AS/NZS 4688.3:2000

Code	Description	Seat Width	Seat Depth	Backrest Height	Seat to Floor Height	S.W.L
18030	Fusion High Back Pressure Chair - Charcoal	520mm	500-650mm	1130mm	450-550mm	250kg
18030B65	Fusion High Back Pressure Chair - Charcoal - 650mm	650mm	500-650mm	1130mm	450-550mm	250kg

Phone: 07 4208 8166

Email: sales@peakmobilityandrehab.com.au

Website: www.peakmobilityandrehab.com.au

## **KCARE MAXI HI BACK CHAIR**





- Sturdy height adjustable design
- Contoured backrest to provide lumbar and neck support
- Adjustable seat height and depth
- Powder coated steel frame



Warranty 1 Year Compliance

AS/NZS 4688.2.2000 AS/NZS 4688.3:2000

Code	Description	Seat Width	Seat Depth	Backrest Height	Seat to Floor Height	S.W.L
KA588V03	Maxi Hi Back Chair - Champagne	610mm	460-500mm	720mm	450-600mm	250kg

## ATAMA BC1 KING DAY CHAIR





- The BC1 features an ergonomically designed one piece shell
- Fully welded frame height adjustable legs Available with removable tray and wingback neck supports & rear transporter wheels

**Warranty** 1 Year

Code	Description	Seat Width	Overall Width	Seat to Floor Height	S.W.L
120021	BC1 Chair King Vinyl - Ink	600mm	800mm	380-530mm	150kg
120022	BC1 Chair King Vinyl - Latte	600mm	800mm	380-530mm	150kg
120024	BC1 Chair King Vinyl - Autumn	600mm	800mm	380-530mm	150kg
120025	BC1 Chair King Vinyl - Kiwi	600mm	800mm	380-530mm	150kg
120026	BC1 Chair King Vinyl - Hollywood	600mm	800mm	380-530mm	150kg

Phone: 07 4208 8166 Address: Shop 8C, 58-62 Norman Street, Gordonvale Qld 4865

Email: sales@peakmobilityandrehab.com.au

## **MURRAY BRIDGE CHAIR**



For your daily living solutions





Warranty Compliance
1 Year AS/NZS4688

AS/NZS4688.2.2000AS/NZS 4688.3:2000

- The Murray Bridge Chair High Back Support Chair features a lightweight and sturdy aluminium frame manufactured for adjustability and comfort
- A lounge style chair with sculptured backrest for extra comfort whilst providing full lumber support
- The Chair is height and depth adjustable while the back rest is removable for easier transport
- The very smart looking, aluminium Murray Bridge Low Back Chair, is a multi-purpose height adjustable and depth adjustable chair that is suitable in any area of the home or hospital.
- The lightweight Murray Bridge chair features a soft contoured back support, added lumbar support with padded arms and padded seat base for maximum comfort. The weight limit on the chair is 250kg and it weighs in at just 9.8kg.
- The Murray Bridge Chair Low Back is available in the following colours: Vinyl Fawn, Vinyl Blue, Dot Fabric Forest, Dot Fabric Coffee and Dot Fabric Ruby all with a timber look finish.
- The Dot fabric range is an easy-care, waterproof range that meets AS3744 for smouldering cigarette and ignitability standards.

**Phone:** 07 4208 8166

## KCARE FOOTSTOOL WITH VINYL PADDING





- Height adjustable padded leg rest .
- Angled for added comfort.
- Designed to support the legs while sitting .
- Knock-down' design for easy storage and transport.
- Available in champagne or greystone.

KCare

Healthcare Solutions

Warranty
1 Year

Compliance AS/NZS 4688.2.2000 AS/NZS 4688.3:2000

Code	Description
KA58LV03	Footstool with Vinyl Padding - Champagne
KA58LG05	Footstool with Vinyl Padding - Greystone

Phone: 07 4208 8166
Email: sales@peakmobilityandrehab.com.au

Website: www.peakmobilityandrehab.com.au

## **ASPIRE KITCHEN/PERCHING STOOL**





- Ideal for kitchen use Positioned with an anterior tilt to aid the sitting to standing process
- Height adjustable Easy push button adjustment for comfortable positioning and changing needs
- Padded seat and backrest Generous support surfaces for sitting comfort
- Non-slip tips Provide stability whilst sitting or transferring
- Powder coated steel frame Easy to clean, strong and durable

**Warranty** 

1 Year

Compliance

AS/NZS 4688.2:2000; AS/NZS 4688.3:2000



Code	Description	Seat Width	Seat Depth	Backrest Height	Seat to Floor Height	S.W.L
CHP213500	Aspire Kitchen/Perching Stool - Champagne Vinyl	375mm	310mm	400mm	540 - 690mm	175kg

#### **CONNI CHAIR PAD**



For your daily living solutions



- The Conni Chair Pads are an absorbent and waterproof pad designed to assist in the management of incontinence when out and about or on seated furniture.
- The chair pads also include small rubberised dots in order to prevent the pad from moving. Use in places such as the seats in your vehicle, wheelchair or scooter, recliners or lounge chairs.
- The stay-dry top layer and slim absorbent core ensure comfort while the waterproof-breathable backing protects all seats, keeping them hygienic and stain free.
- Not only can you use your Conni Chair Pad for seated areas, but they
  can also be used for nappy changing, tummy time for babies, sitting
  during toddler playtime, in the boot of the car or after a water activity.

Conni.

Warranty
1 Year

**Compliance** 

No applicable compliance standard

Code	Description	Width	Depth
CCD-048048-25-1P	Chair Pad - Tartan - Small	480mm	480mm
CCD-048048-25-1TB	Chair Pad - Teal - Small	480mm	480mm
CCD-051061-25-1P	Chair Pad - Tartan - Large	610mm	510mm
CCD-051061-25-1TB	Chair Pad - Tartan - Large	610mm	510mm

Phone: 07 4208 8166 Address: Shop 8C, 58-62 Norman Street, Gordonvale Qld 4865

Email: sales@peakmobilityandrehab.com.au

## **ICARE ABSORBENT SEAT PAD**





- Full protection while seated
- Absorbent pads offering three-layer protection
- The Icare reusable incontinence seat pad is comprised of a waterproof bottom layer to avoid leakage, an ultra-dense middle layer, and a top layer that ensures comfort while sitting.
- Heavy-duty fabrics
- Absorbency 500ml over 8hrs
- Wash and reuse day after day
- For home or facility use

Warranty
1 Year

**Compliance** IEC 60601-2-52:2009

Code	Description	Width	Depth
ICCP	Icare Absorbent Seat Pad	530mm	560mm

## CHAIR PROTECTOR COVER





- Protects your furniture from stains, spills, pets, odours and wear and tear or any mess.
- Secures to furniture with an adjustable strap and is easy to fold and store when not in use
- 1900x1700mm



## **ASPIRE LIFT CHAIR ACCESSORIES**





Universal Chair Protector (CHP227600)



- Signature Chairs Head & Armrest Cover Set
- Protective cover set for head and armrests on signature chairs 3 Colours Available
- Mink Suede Fabric(CHP197770) Lagoon Suede Fabric(CHP197771)
- Heritage Vinyl (CHP197772)

Warranty 1 Year

Compliance

ISO13934-1 / ISO13937-1 / BS6807 / BS7175



## **ASPIRE DAY CHAIR ACCESSORIES**





- Transport Legs with Wheels (CHP208090)
- Insert leg that mounts directly into Aspire Day Chairs
- Allows for a day chair to be tilted back and transported around (without a patient)

Warranty 1 Year

Compliance

AS/NZS 4688.2:2000; AS/NZS 4688.3:2000

Phone: 07 4208 8166

Email: sales@peakmobilityandrehab.com.au Website: www.peakmobilityandrehab.com.au