
Toyely guest

www.roland-designs.com



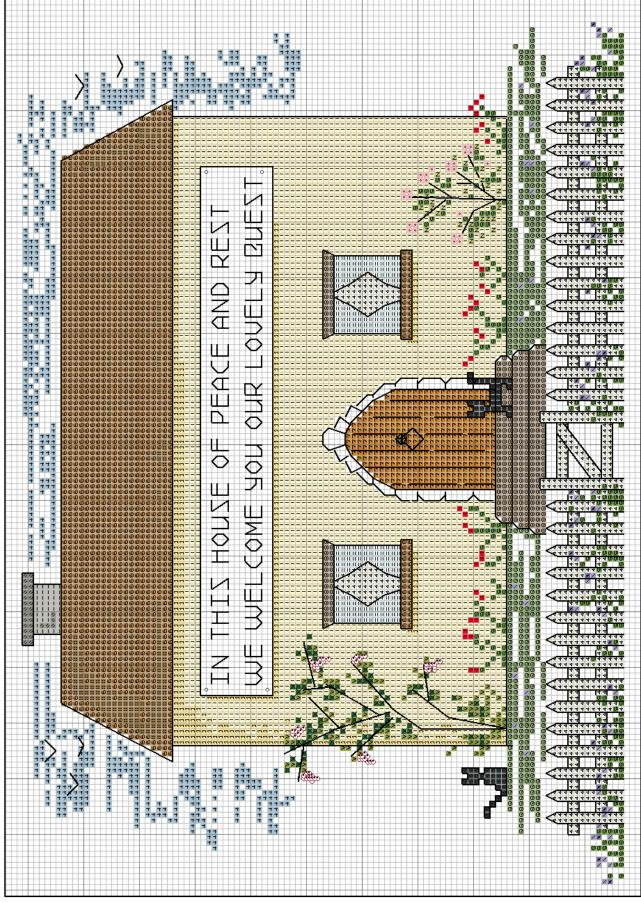
Quotation sampler


155 x 109 stitches Aproximately 28.1 cm x 19.8 cm, on 28 ct linen


Cross stitch, half cross stitch, French knots, beads, backstitch.


Make sure to use a sharp needle for the backstitch so that the effect is nice and crisp.

The French knots can be change with beads, and vice versa according to your preferance.





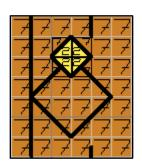




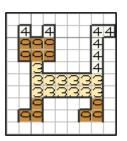


DMC

	DIVIC
00	247
33	317
	318
11	3047
111	3045
22	743
33 33	437
44 44	Ecru
66 66	839
77	435
99	434
	162
++	3325
	554
g g	552
0 0	3716
-+ -+ -+ -+	347
77	3348
00 00	989
99 99	3346
VV	471
\Rightarrow	469
22	310
88 88	647
::::	840



Details of the door 1\2 cross stitch



Calico cat

Do all the cross stitch first, then with a sharp needle do the backstitch outlines.

For the roses, do the cross stitch, then add a little french knot in the middle in DMC 3687

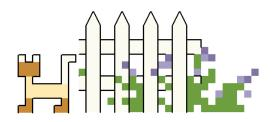
The cluster flowers are done in red beads, your colour choice. Or can be done in French knots.

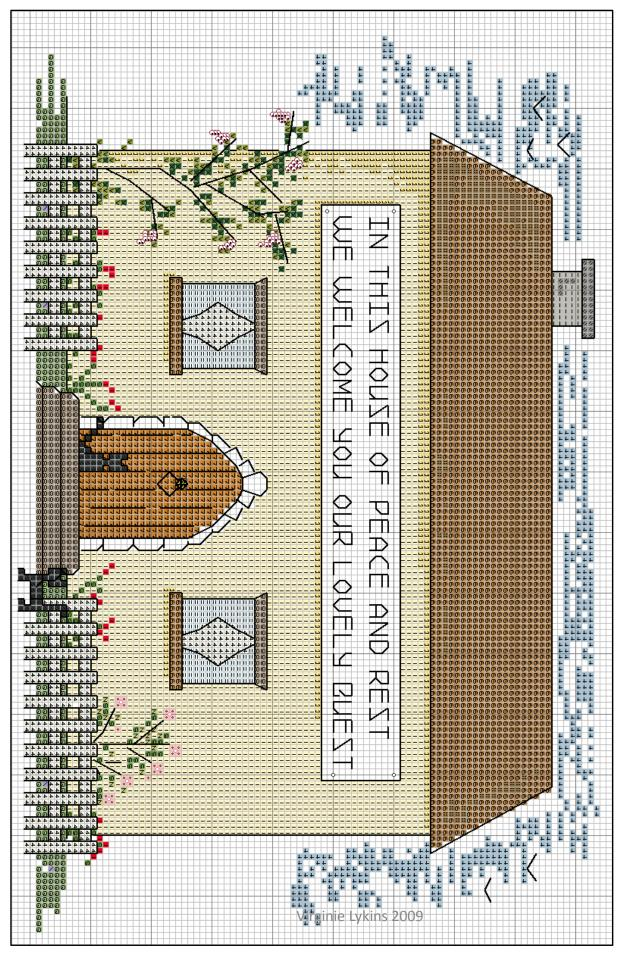
The sky , and grass in front of the house is done in $1\2$ cross stitch.

Stitch +, and Q

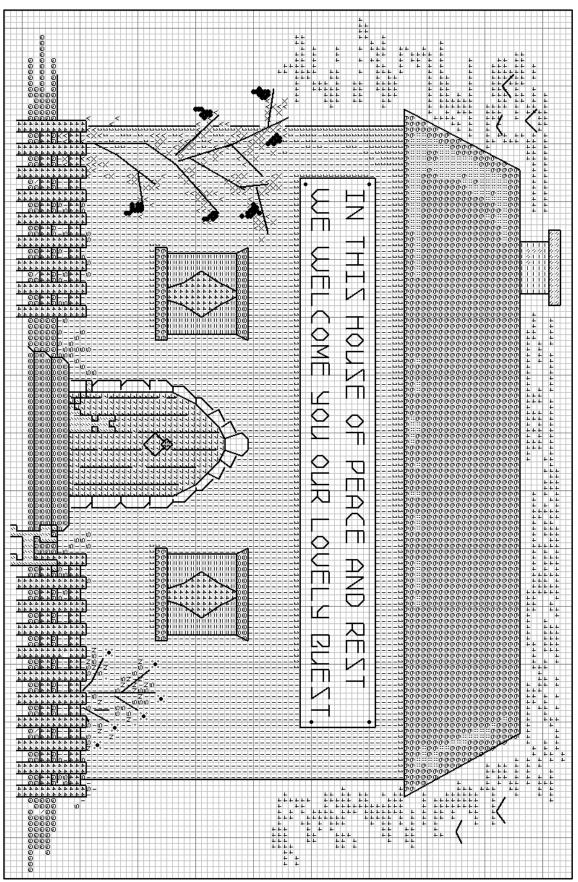
You could change the colour of the roof, and walls to a variegated thread for a special effect.

Backstitch in one strand
Roses , and flower branches in 838
All other in 310
Lettering backstitch in two strands of 535
Also, the French knot at the corner of the quotation box.





I have added a smaller version of the chart 148 x 96 stitches



Virginie Lykins 2009

